# THIS PAPER RELATES TO ITEM 3 ON THE AGENDA

#### **CLACKMANNANSHIRE COUNCIL**

Report to: Audit Committee

Date of Meeting: 11 February 2021

**Subject: Financial Statements 2019/20** 

Report by: Chief Finance Officer

### 1.0 Purpose

1.1. This report provides the council with the Audited Financial Statements for the Council for the financial year 2019/20 to 31 March 2020. The report highlights the material changes that have been made to the draft financial statements during the audit period.

#### 2.0 Recommendations

It is recommended that the Committee:

- 2.1. approve the 2019/20 Financial Statements;
- 2.2. approve the submission of the Financial Statements to the Controller of Audit, and
- 2.3. otherwise note the contents of the report.

#### 3.0 Considerations

- 3.1. The accounts have been prepared in accordance with proper practices as set out in the Code of Practice on Local Authority Accounting in the United Kingdom 2019/20. The Financial Statements show the actual figures for 2019/20 and the comparable figures for 2018/19.
- 3.2. Due to additional workload within the finance team supporting the Council in its response to coronavirus, the preparation and the submission of the draft and final annual accounts have been finalised later than usual. This planned extension was in line with the provisions within the Coronavirus (Scotland) Act 2020.

## 4.0 Material Changes to the Financial Statements

#### **Income and Expenditure Restatement**

4.1 As a result of the audit, the only material adjustment to the draft financial statements was to the income and expenditure account. This accounting adjustment resulted in a reduction in income by £13.3m and a corresponding increase in expenditure of the same amount. This adjustment corrected transactions that were initially coded to

income but should have been offset against expenditure. These adjustments comprised of:

- Pensions £10.2m;
- Support service recharges £1.3m, and
- Internal trading income £1.8m
- 4.2 There is no impact on the total net expenditure line or the level of reserves as a result of this adjustment.
- 4.3 During the audit process, a number of disclosure enhancements were recommended by the external auditors and these have been made to the accounts. These additional disclosures help to aid the understanding of the reader of the accounts.

#### 5.0 Conclusion

- 5.1 The financial statements have been audited by Audit Scotland and the adjustments noted above have been disclosed and reflected in the audited financial statements.
- 5.2 There has been no impact on the net expenditure or the level of reserves as a result of these adjustments.
- 5.3 It is recommended that the Financial Statements are approved for submission to the Controller of Audit.

#### 6.0 Sustainability Implications

6.1 Not applicable

#### 7.0 Resource Implications

- 7.1 Financial Details
- 7.2 The full financial implications of the recommendations are set out in the report. This includes a reference to full life cycle costs where appropriate. Yes ✓
- 7.3 Finance have been consulted and has agreed the financial implications as set out in the report. Yes ✓
- 7.4 Staffing

#### 8.0 Exempt Reports

8.1 Is this report exempt? Yes  $\square$  (please detail the reasons for exemption below) No  $\square$ 

#### 9.0 Declarations

The recommendations contained within this report support or implement our Corporate Priorities and Council Policies.

(1)	Our Priorities					
	The area has a positive image and attracts people and businesses Our communities are more cohesive and inclusive People are better skilled, trained and ready for learning and employment Our communities are safer Vulnerable people and families are supported Substance misuse and its effects are reduced Health is improving and health inequalities are reducing The environment is protected and enhanced for all The Council is effective, efficient and recognised for excellence					
10.0	Equalities Impact					
10.1	-	n the required equalities impa dversely affected by the recor		Э		
11.0	Legality					
11.1	It has been confirmed that in adopting the recommendations contained in this report, the Council is acting within its legal powers. Yes ☑					
12.0	Appendices					
12.1	Audited Financial Sta	atements 2019/20				
13.0	Background Papers	3				
13.1	1 Have you used other documents to compile your report? (All documents must be kept available by the author for public inspection for four years from the date of meeting at which the report is considered) Yes					
A 4 la . a		ted Financial statements 2019/20				
Autho NAME		DESIGNATION	TEL NO / EXTENSION			
Lindsa		Chief Financial Officer	2022			
	·					
NAME	ved by	DESIGNATION	SIGNATURE			
Lindsay Sim		Chief Finance Officer	GIGNATORE			
Stuart Crickmar		Director Partnership and Performance				



# CLACKMANNANSHIRE COUNCIL FINANCIAL STATEMENTS 2019/20





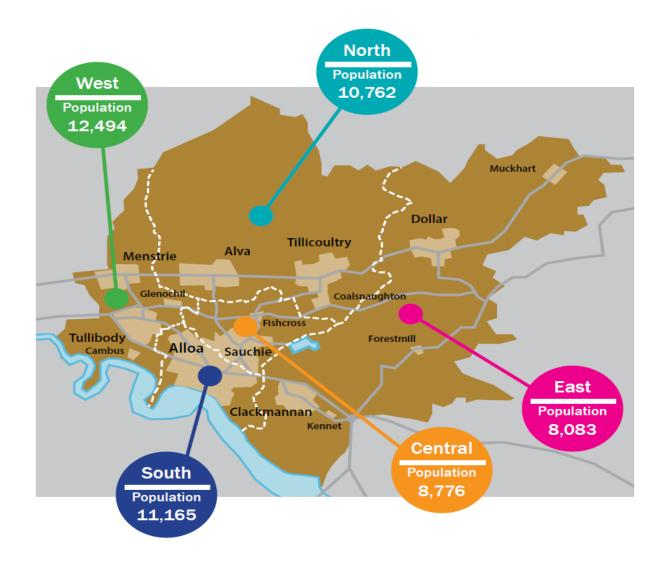
# CLACKMANNANSHIRE COUNCIL ANNUAL ACCOUNTS 2019/20

Contents	Page No	
		Be the
Management Commentary	2	CUSTOMER
Statement of Responsibilities	33	
Annual Governance Statement	35	
Remuneration Report	61	Be the
Independent Auditor's Report	72	TEAM
Financial Statements:		
Comprehensive Income and Expenditure Statement	76	Be the
Movement in Reserves Statement	77	LEADER
Balance Sheet	79	
Cash Flow Statement	80	Be the
Notes to the Financial Statements	81	COLLABORATOR
Housing Revenue Account	155	
Council Tax Income Account	158	
Non-Domestic Rates Income Account	160	Be the
Common Good	162	INNOVATOR
Group Financial Statements	165	
		Be the
		FUTURE

#### Introduction

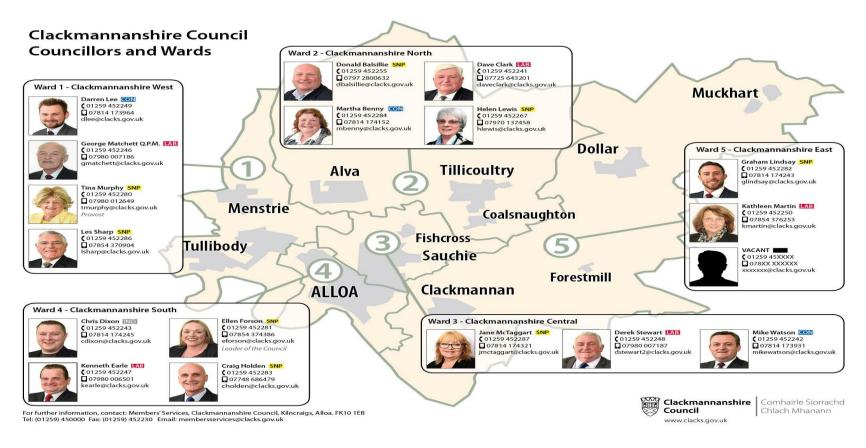
This commentary sets the scene and context for the Financial Statements for Clackmannanshire Council, for the year ended 31 March 2020 and provides specific details in relation to the Council's financial position, its priorities and performance and strategies and plans for achieving these objectives. The commentary is compliant with The Local Authority Accounts (Scotland) Regulations 2014. The Management Commentary is required to present the collective view of those charged with governance and apply relevant sections of the Companies Act 2006 in respect of the preparation of a Strategic Report. The Financial Statements have been compiled in accordance with the Code of Practice on Local Authority Accounting in the United Kingdom 2019/20 which sets out the format and content contained within them.

Clackmannanshire is located in Scotland's central belt, sharing administrative borders with Stirling, Perth and Kinross and Fife, and with natural boundaries provided by the Ochils and the River Forth. Clackmannanshire is the smallest mainland Council in Scotland, covering 61 square miles and serving a population of 51,280 (as at 2018). The Council employs 2,639 (headcount) staff (2018/19: 2,793).



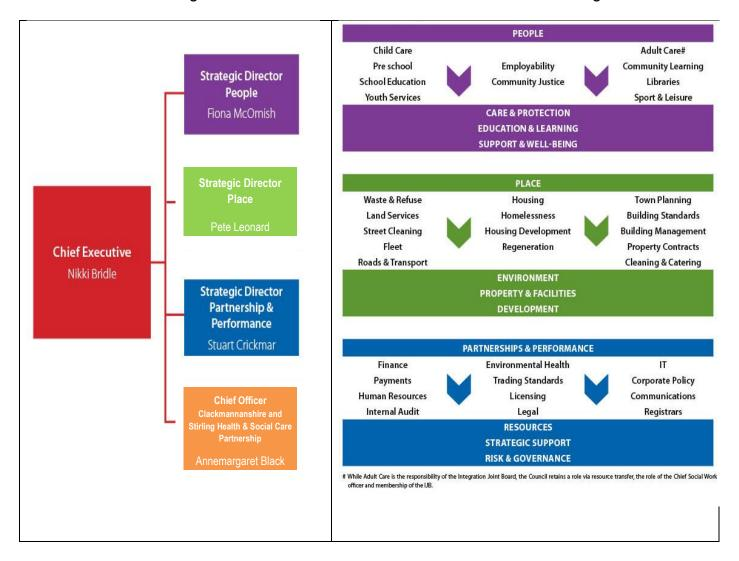
#### **Local Government**

Clackmannanshire Council consists of 5 wards, each represented by 3 or 4 elected members. The Council has 18 Councillors whose political make up at the end of 2019/20: were 5 Labour, 8 SNP, 1 Independent and 3 Conservative. There was one vacant seat within the Clackmannanshire East Ward following the resignation of Councillor Mason during the year. Information on Senior Councillors can be found in the Remuneration Report commencing page 61.



## **Management Structure & Service Areas**

The Council's Management Structure and service areas are set out in the diagram below:



The Council continued with its Organisational Redesign programme during 2019/20, concluding the first phase which created a Senior Leadership Team and commencing the second phase which was focussed at Senior Manager Level.

Throughout 2019/20, Clackmannanshire Council's Chief Executive was Nikki Bridle. The Chief Executive is the Head of Paid Service who leads and takes responsibility for the work of the Council and who runs the local authority on a day to day basis. The Chief Executive provides leadership, vision and strategic direction, and effective management of the Council.

The post holders at Senior Management level are shown below with appointment or leaving dates as appropriate:

Nikki Bridle



Chief Executive (appointed 16 July 2018)

**Garry Dallas** 



Strategic Director of Place (27 August 2018 until 18 August 2019)

**Stuart Crickmar** 



**Strategic Director of Partnerships & Performance** *(appointed 27 August 2018)* 

Fiona McOmish



**Strategic Director of People** (appointed 18 February 2019)

**Pete Leonard** 



**Strategic Director of Place** *(appointed 5 August 2019)* 

## **Statutory Officers**

The postholders for all statutory posts are shown below:

Lindsay Thomson

Monitoring Officer (appointed 1 November 2018)



**Anne Pearson** 

Chief Education Officer (until 30 November 2019)



**Lindsay Sim** 

Chief Finance Officer (S95 Officer) (appointed 1 February 2019)



Margaret McIntyre

Chief Social Work Officer (Acting) (from 1 January 2019 until 2 June 2019)



**Fiona Duncan** 

9

Chief Social Work Officer (appointed 3 June 2019)

Annemargaret Black



Clackmannanshire & Stirling Health & Social Care Partnership Chief Officer (appointed 17 June 2019)

**Lorraine Sanda** 

Chief Education Officer (appointed 13 January 2020, acting from 02 December 2019 until 12 January 2020)

The "Local Outcomes Improvement Plan (LOIP) 2017-2027" sets out the vision of the Clackmannanshire Alliance for the 10 years to 2027 and builds upon the successes of our previous plan the Single Outcome Agreement for Clackmannanshire 2013-2023. A central theme of this Plan is a joint commitment to tackling the inequalities that exists in Clackmannanshire as a result of poverty and socio-economic disadvantage.



The LOIP has been developed by the Clackmannanshire Alliance and sets out the ambitions for change for Clackmannanshire over the next decade. This plan sets out the commitment to reducing inequality and renewed focus to work together to secure better outcomes for Clackmannanshire. In developing the LOIP, the Alliance chose to focus collective efforts on a core set of priorities based on discussions with partners and communities so that the plan is based on a sound understanding of local need and circumstances. The LOIP is supported by four long term strategic outcomes which will drive the direction of the strategic partnership:

## Strategic Outcomes for Clackmannanshire

- Clackmannanshire will be attractive to businesses and people and ensure fair opportunities for all.
- Our families; children and young people will have the best possible start in life
- Women and girls will be confident and aspirational, and achieve their full potential.
- Our communities will be resilient and empowered so that they can thrive and flourish.

For clarity and consistency the Alliance has chosen to develop these locality plans based on the three priorities that have been identified for Clackmannanshire. Investing the collective resources and efforts on these three areas will enable the partnership to secure the best outcomes for Clackmannanshire over the 10 year plan.

## **Locality Priorities for Clackmannanshire**



Each community planning partner in Clackmannanshire is committed to these priorities and will reflect these in their own strategic plans to ensure all efforts drive improved outcomes for Clackmannanshire, particularly in light of the challenges that partners face over the next decade.

More detailed analysis can be found in the full LOIP at: <a href="https://www.clacks.gov.uk/community/loip/">https://www.clacks.gov.uk/community/loip/</a>

#### **Performance**

In 2019/20 the Council's gross expenditure was £220m (2018/19 £197m). The variance between the two years is mainly due to the effects of the 5 yearly revaluations of assets. This expenditure was spent on delivering a wide range of services for communities across Clackmannanshire, which is a growing economy where there are many opportunities. The context in which the Council operates is ever-changing and as contexts change, it is important that the Council is able to change with them, to make sure it is doing everything it can to improve people's quality of life and to make Clackmannanshire a better place to live and work.

The Council monitors and measures its performance in a number of ways, including:

- annual review of Local Outcome Improvement Plan (LOIP) performance which is scrutinised by both the Alliance and the Council's Scrutiny Committee;
- annual review of the Corporate Plan, which is reported to the Council;
- progress of the change programme, through update reports to Council and Trade Union Forums:
- annual reporting of the Local Government Benchmarking Framework to the Audit Committee:
- Bi-monthly reporting of service performance and risks to each of the 3 portfolio committee meetings; People, Place and Partnerships and Performance, with the Council financial reports going to the Audit Committee;
- reporting of corporate risks to the Audit Committee every six months; and
- review of the Statement of Preparedness which covers those Emergency Planning risks set out in the Community Risk register and developed by the Forth Valley Local Resilience Partnership.

#### The Corporate Plan

In December 2018 the Council approved a new Corporate Plan 2018-22, entitled 'Be the Future'. This plan sets out the Council's new vision, priorities and values against which all aspects of the Councils work will be measured and aligned.

The key principles of the corporate plan are set out in the diagram below:

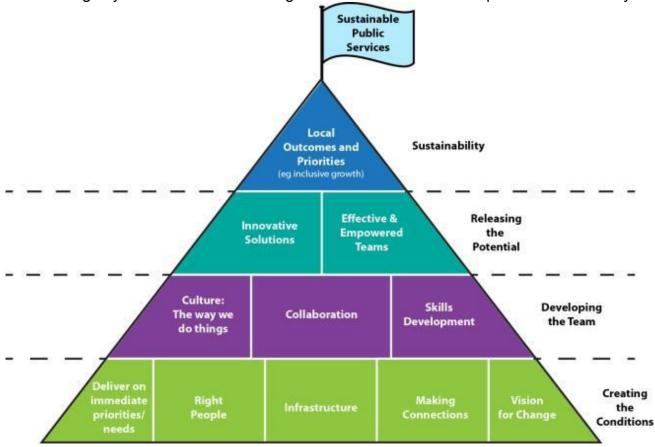
Our Vision	We will be a valued, responsive, creative organisation, through collaboration, inclusive growth and innovation, to improve the quality of life for every person in Clackmannanshire.						
Our Outcomes	<ul> <li>Clackmannanshire will be attractive to businesses and people and ensure fair opportunities for all.</li> </ul>						
	<ul> <li>Our communitie and flourish.</li> </ul>	s will be resilient and e	mpowered so that they can thrive				
	Our families, chil	dren and young people	e will have the best possible start in life.				
	Women and girls potential.	s will be confident and a	aspirational, and achieve their full				
Our Priorities	Inclusive Growth, Jobs & Employability Reducing Child Poverty						
	Raising A	Attainment	Sustainable Health & Social Care				
		er Families Imunities	Organisational Transformation				
Our Values	Be the CUSTOMER	Listen to our custome and integrity.	rs, communicate honestly and with respect				
	<b>Be the</b> TEAM	Respect each other ar	nd work collectively for the common good.				
	Be the LEADER	Make things happen, focusing always on our vision and outcomes, and deliver high standards of people leadership and corporate governance.					
	Be the COLLABORATOR	Work collaboratively with our partners and communities to deliver our vision and outcomes.					
	Be the INNOVATOR	Look outwardly, be proactive about improvement and strive always for innovation and inclusive growth.					
	<b>Be the</b> FUTURE		ensuring that we deliver our vision and live become a valued, responsive Council with ration and creativity.				

## **Organisational Redesign**

The Council is committed to undertaking a major programme of change to ensure a sustainable cost base for the future, sustainability of service delivery and how it achieves the shared priority outcomes that have been set along with our community planning partners as contained in the LOIP. In these challenging circumstances it is vital that the Council continues to plan ahead and take early action to reduce costs and maximise benefits from all available resources whilst retaining a clear corporate focus.

In line with the LOIP the Council approved a Transformation Strategy in March 2019 and reinforced this strategy agreeing its approach during 2019. The strategy focusses on 'what' the Council needs to do, guiding the focus and delivery of new models of working. In addition to this the organisational redesign framework focusses on the 'how' innovation and transformational change will be delivered.

The diagram below sets out the Councils Organisational Redesign Framework and identifies the 4 key phases of activity to move the Council from where it was previously to achieving sustainable public service delivery in the medium to longer term. The phases are not sequential but will run concurrently alongside delivering day to day service delivery in a challenging financial context. Additionally the Council needs to be able to demonstrate that it is meeting key milestones and learning from its investment on the path to sustainability.



A progress report by the Accounts Commission on Best Value Assurance published in June 2019 recognised the positive progress being made by the Council since the previous report in 2018. The report also recognised the ongoing challenges in the ability to deliver financial sustainability and this framework will provide a basis on which the progress acknowledged by Audit Scotland can be evaluated. The report sets out a number of recommendations on which the Council has prepared an action plan to take forward.

The financial position presented in the Financial Statements provides a platform from which to address the challenging times ahead and support the necessary transition to new, more efficient models of service delivery for the future and to undertake the activities set out in the above diagram.

## **Financial Planning**

Changes in public sector funding have been a key issue facing all Councils for a number of years and this will continue to impact on what Councils do and how they do it. While the financial context is challenging, such challenging times also provide significant opportunities for real improvement. The Council and its partners are working in a more collaborative way by pooling their collective resources to be more efficient. Similarly, legislative changes are making it easier for communities to become more involved in finding solutions and engage more directly in service delivery.

The Council is continually reviewing its processes and procedures and financial planning continues to adapt to the changing economic climate. Regular medium term financial planning information is reported to Council via Budget Strategy Update reports to ensure that its policy, investment and financial decisions are informed by the wider financial context. The 2020/21 Budget Report approved by Council in February 2020 presented a financial planning scenario which indicated a potential cumulative funding gap of £21.2m by 2023/24. This is clearly a challenging position but one which also provides significant opportunities to look at how services are delivered by the Council and in conjunction with its partners.

As noted above, the Council still faces a significant funding gap of £21m over the next few years, with any unachieved savings adding pressure and increasing the gap in future years. Over the last 4 years the Council has approved £24.9m of savings, however achieving savings year on year is challenging. In 2019/20 the Council achieved £3.9m (81%) of savings from the £4.8m plans put forward in the budget setting process.

During 2019/20, Chief Officers worked closely with the members of each political Administration to develop savings proposals which were included in the 2020/21 budget setting process. The budget preparation process considers both the capital and revenue implications of change proposals for financial planning purposes. The resultant proposals are focused on delivering services that are financially sustainable and manage changing profiles of demand and service user expectations.

The budget process was also supported by a new Change Management Board set up to focus on transformation. The Board is made up of members of the Administration and the two opposition groups along with Senior Officers. Through the year the remit of the Board

was developed, embedding its role in supporting the development and progress of the transformation programme and reviewing transformation and savings proposals.

Through the 2020/21 Budget Process the Council further approved the 'Be the Future Transformation Programme' which is in line with Council Priorities and the new Be the Future Corporate Plan. Although the financial position is difficult, the management team believe that the new organisational redesign and implementation of the approved Be the Future Transformation Programme, will ensure the Council remains financially sustainable. The Senior Leadership Team are also committed to an enhanced profile and robust implementation of financial governance in the coming year.

#### **Health & Social Care**

During 2019/20, there has been ongoing investment in Health and Social Care through the Clackmannanshire and Stirling Integration Joint Board (IJB). In particular, the challenging financial position has been a focus and the IJB has looked at how the Partnership can positively contribute to the delivery of more integrated, customer focused service delivery. The Budget setting process highlighted the need for specific proposals to be developed and presented during 2019/20, building on the work already started to look at new and/ or alternative service delivery models.

Further information on the Clackmannanshire and Stirling Health and Social Care Partnership can be found at the following webpage: <a href="http://nhsforthvalley.com//about-us/health-and-social-care-integration/clackmannanshire-and-stirling/">http://nhsforthvalley.com//about-us/health-and-social-care-integration/clackmannanshire-and-stirling/</a>.

## **City Region Deal**

The Council is actively delivering ambitious plans in a joint City Region Deal with Stirling Council and Stirling University. Both Westminster and Scottish Governments have been working closely with the city region partners to develop proposals to unlock investment and secure transformational growth in the regional economy. Focus is on key priorities such as socially-inclusive growth; enabling infrastructure (such as roads, social housing and schools); business development opportunities; town centre regeneration; tourism; employability support and renewable energy.

In the case of Clackmannanshire initial priorities were informed by a series of Stakeholder Workshops and refined as part of the joint-working with Stirling Council and both Governments to form a coherent regional bid. Following further stakeholder engagement and approval by both Councils, including formal governance arrangements between the Councils, the 'Heads of Terms' was agreed in June 2018 and full deal sign off was achieved in February 2020.

#### **Business Performance**

### **Key Council Achievements**

- progress on organisational redesign the Council has implemented a new management structure and is progressing the leadership development programme
- City Region Deal the Council is progressing an ambitious City Region Deal with Stirling Council and Stirling University.
- Best value work to progress recommendations from the Accounts Commission's Best Value Assurance Progress report on best value published in 2019.
- A new 'Be The Future' transformation programme has been developed and approved to support the Councils transformation objective to redesign service delivery to achieve service and financial sustainability.
- Partnership working has been a focus during 2019/20 in line with the priorities of 'Be the Future' transformation. The Council has developed relationships with several external bodies to support its transformation programme centred around collaboration, inclusive growth and innovation.

### Response rates to complaints, enquiries and FOIs

It is a priority for the Council to respond to all complaints and enquires within the time limits wherever possible. A Stage 1 Complaint should be responded to within 5 days and Stage 2 within 20 days. The timescale for the response to Councillor and MP/MSP enquiries is determined by the Councillor and MP/MSP submitting the enquiry and can be either 10 working days, 4 working days or 3 working days (urgent). The table below shows the performance for the year:

	Co	ouncil
	Number	% on time
Complaints (stage 1+2)	216	72.2%
Complaints stage 1	182	70.3%
Complaints stage 2	34	82.4%
Councillor enquiries	584	85.6%
MP / MSP enquiries	222	89.2%
FOIs	1,174	92%

#### Sickness Absence Rates

Sickness absence rates continue to improve year on year with the percentage of days lost now at 4.47% compared to 4.65% in 2019/20 and average Full Time Equivalent (FTE) days lost per employee reduced to 12.53 days from 13.2 days in 2019/20. The majority of our absences (62.73%) are long term in nature and these are managed in accordance with agreed Council procedures.

An internal audit carried out during 2019/20 concluded that substantial assurance could be given in relation to the adequacy of the Maximising Attendance Policy and the provision of management information to Directorates although improvements in the recording of sickness absence details and supporting documentation by line managers was needed.

A wellbeing/maximising attendance action plan was developed from the Internal Audit findings and is being implemented.

During the financial year "Maximising Attendance & Wellbeing Policy" awareness sessions continued to be delivered to managers/supervisors. In addition a new e-learning course was launched on the Council's e-learning platform. Absence continues to be an area of continued scrutiny for the Councils Strategic Leadership Group.

## **Public Performance Reports**

A wide range of Public Performance Reports are available by following the link to the Council's website (www.clacks.gov.uk). Regular service performance reports also contain details of both service and financial performance, the most recent reports can be found at <a href="http://clacksweb.org.uk/council/performance/">http://clacksweb.org.uk/council/performance/</a>.

#### **Financial Performance 2019/20**

The Financial Statements have been prepared in accordance with the Code of Practice on Local Authority Accounting in the United Kingdom with the objective of presenting a true and fair view of the financial position of the Council and its income and expenditure for the year ended 31 March 2020. A brief explanation of each statement and its purpose is provided at the beginning of each statement. The main statements appear in the accounts followed by a series of additional statements to give the reader a full analysis of the funding received and how this is spent. The Expenditure and Funding Analysis (Note 6) brings together the net expenditure based on the management reporting structure and compares this against the net expenditure that is reported in the Comprehensive Income and Expenditure Statement in line with the Accounting Framework.

Within the General Fund, against the background of reducing resources, in 2019/20 the Council has successfully delivered services within budget, which included utilisation of £2.15m of capital receipts. This position, along with consideration of the reserves utilised during the year, results in an increase in General Fund reserves of £3.3m to £11.9m (2018/19: £8.6m). Of this total, £5.6m (2018/19 £3.8m) is earmarked for specific purposes, leaving £6.2m of uncommitted reserves.

The Council has a material interest in a number of bodies and prepares group accounts which include its appropriate share of these entities assets and liabilities. The group accounts can be found at the end of these statements, with details of the entities within the group.

#### **Capital and Revenue Expenditure**

The Council's expenditure is split between the categories of capital and revenue. In broad terms expenditure for capital purposes relate to costs incurred on the acquisition or creation of tangible assets needed to provide services, such as houses, schools, vehicles etc. This is in contrast with revenue expenditure, which is spent on the day-to-day operation of services such as employee costs and supplies and services.

The Council invested £20.7m (2018/19 £22.8m) in capital projects during the year, the table below shows some of the main projects:

	2018/19	2019/20
	£'m	£'m
IT Investment	0.35	0.47
School Development	_	4.51
Tullibody South Campus	8.59	4.38
Street lighting	0.20	0.31
Clackmannanshire regeneration	0.10	0.55
Roads, foot paths, cycleways etc.	2.70	2.51
Fleet Vehicles	1.00	1.19
Housing - replacement of kitchen/heating	1.35	1.60
Housing - replacement of roofs/windows	2.09	2.70
Other Projects	6.38	2.49
	22.76	20.71

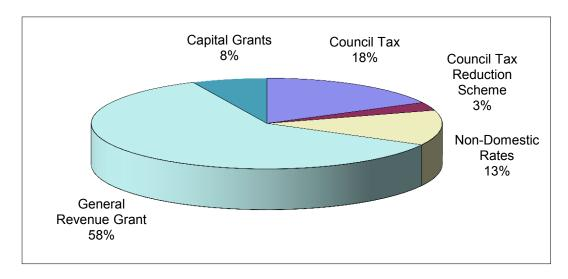
## **General Fund Results for the year**

The General Fund covers all the areas of the Council's service provision with the exception of the management of its own housing stock which is covered within the Housing Revenue Account (HRA). General Fund services are financed by government grant and local taxation (i.e. council tax).

The largest source of funding the Council receives is the General Revenue Grant received from Scottish Government including Non-Domestic Rates (NDR) which amounted to £91.8m for 2019/20, (2018/19 £89.2m). NDR income is collected by local authorities, and remitted to the Scottish Government, where it is pooled nationally, and re-distributed back to Councils within the General Revenue Grant. (This is described in more detail in the National Non Domestic Rates Income Account on page 160).

Income from Council Tax in 2019/20 was £22.8m (2018/19 £21.4m). Funding was also received from the Scottish Government for the Council Tax Reduction Scheme for which the Council received income of £3.5m (2018/19 £3.6m). In 2019/20 capital grants totalled £10m (2018/19 £8.5m). The proportions of funding received by the Council in each of these categories are shown in the following chart and table:

## Proportion and source of funding received in 2019/20



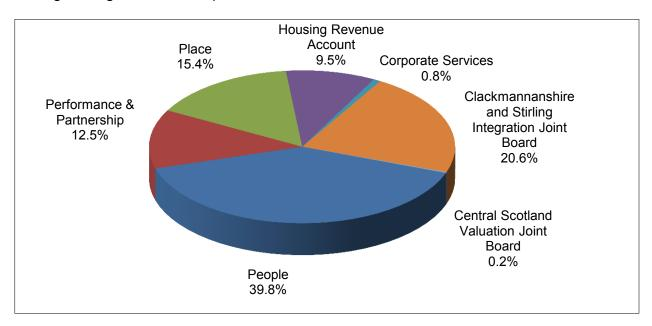
	2018/19			2019/20
Sources of Income	£'000	%	£'000	%
Council Tax	21,393	17.4	22,804	17.8
Council Tax Reduction Scheme	3,626	3.0	3,536	2.8
Non-Domestic Rates (plus BRIS)	15,326	12.5	17,315	13.5
General Revenue Grant	73,846	60.2	74,502	58.1
Capital Grants	8,496	6.9	10,026	7.8
	122,687	100	128,183	100

## **Council Revenue Expenditure Summary**

## Proportion of 2019/20 Revenue Expenditure by Service

In 2019/20 the total operating expenses for service delivery was £220m (2018/19 £197m), as detailed in Comprehensive Income and Expenditure statement on page 76. This level of expenditure indicates the significant size and complexity of the organisation.

The chart below shows the expenditure apportioned by portfolio, with the People portfolio having the highest level of spend.



#### **Outturn Position**

At the end of the year, the Council reported an underspend of £5.154m on its management accounts, an increase of £4.882m than previously forecasted as at October 2019 reported to Audit Committee in February 2020. Included within the final underspend is a number of earmarked underspends for areas of ring-fenced spend such as Pupil Equity Funding (PEF), Devolved School Management (DSM) and Early Learning and Childcare (ELC) that are not recognised until the year end. These underspends are then carried forward to be used in the following year. After removal of earmarked reserves, this results in a net underspend of £1.338m compared to budget that contributes to reserves.

At the end of 2019/20, the Health and Social Care Partnership overspend was £0.957m before application of any agreed risk share. It was agreed by the three partners to contribute to the overspend on the basis of voting share as has been done in previous years. This equated to an additional contribution of £0.239m (25%) for the Council over the amount budgeted. The final outturn reflects this additional contribution made by the Council towards the Partnership overspend.

The outturn position per the Management Accounts per portfolio area as reported to Committee is shown below:

Council Summary 2019/20	Annual Budget 2019/20 £'000	Actual to March £'000	Variance Budget to Actual £'000
People	71,721	70,417	(1,304)
Place	18,346	16,627	(1,719)
Partnership & Performance	11,254	10,802	(452)
Health & Social Care Partnership	17,085	17,324	239
Corporate Services Central Scotland Valuation Joint Board	9,110 395	7,047 395	(2,063)
	127,911	122,612	(5,299)
Sources of Funding	(123,882)	(123,737)	145
<u>-</u>	4,029	(1,125)	(5,154)

The Council Summary presents the expenditure of general fund services which are funded from by government grant and local taxation. The Comprehensive Income and Expenditure Statement on page 76, which also includes the Housing Revenue Account, is prepared in accordance with proper accounting practices and, as such, can lead to differences in presentation of certain items of expenditure.

The table below reconciles the Council Summary to the (Surplus) or Deficit on Provision of Services in the Comprehensive Income and Expenditure Statement and the Expenditure and Funding Analysis in Note 6 on page 101.

	Note	£000
Council Summary		-1,125
Add (Surplus) chargeable to HRA balances		-920
Add Financing and Investment Income and Expenditure		-150
Add contribution to Insurance Fund	_	20
(Surplus)/Deficit chargeable to GF & HRA Balances	Note 6	-2,175
Adjustments between Funding & Accounting basis	Note 6	14,670
(Surplus) or Deficit on Provision of Services	Note 6	12,495
	-	

## **Council Reserves**

The overall position on Council's Usable Reserves is shown in the table below:

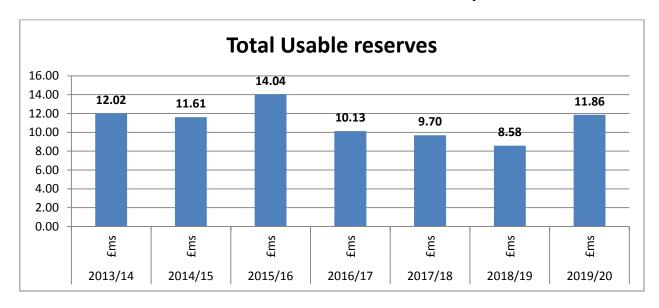
2019/20 Summary of Council reserves

	General Fund Balance £'000	Housing Revenue Account £'000	Capital Receipts Reserve £'000	Insurance Fund £'000	Capital Grants & Receipts Unapplied £'000	Total £'000
As at 1 April 2019	(8,581)	(3,722)	(3,597)	(1,301)	(2,813)	(20,014)
Comprehensive Income & Expenditure	9,521	2,974	-	-	-	12,495
Adjustments between funding & accounting	(10,774)	(3,896)	(465)	-	244	(14,891)
basis Transfers	(2,024)	140	1,988	21	(125)	-
As at 31 March 2020	(11,858)	(4,504)	(2,074)	(1,280)	(2,694)	(22,410)

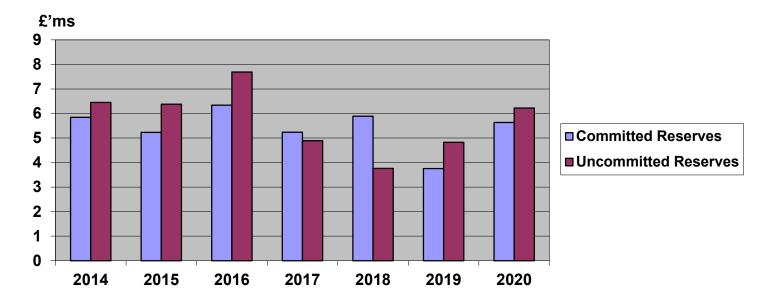
Total usable reserves have increased to £22m (2018/19 £20m) at 31 March 2020. A comprehensive analysis of the Council's reserves is provided in the Movements in Reserves Statement on page 77 and supporting notes.

#### **Total Usable Reserves**

In 2019/20 the General Fund reserve has increased to £11.9m (2018/19: £8.6m). Between March 2014 and March 2020 total usable reserves have fallen by £0.2m or 0.13%.



## Level of Committed and Uncommitted Reserves 2014/15 to 2019/20



## **Committed (Earmarked) General Reserves**

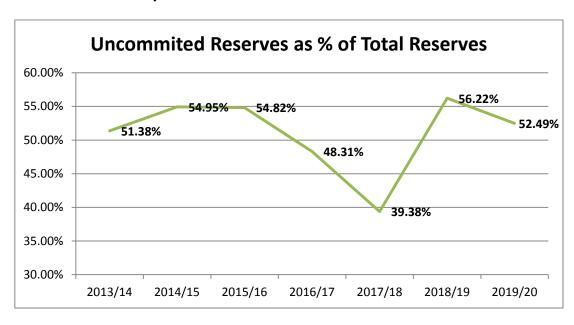
Of the £11.9m general usable reserves, £5.6m is earmarked for specific purposes, either by individual services or to meet corporate liabilities. The committed balance can be summarised as follows:

	2018/19	2019/20
	£'m	£'m
Devolved School Management	(0.3)	(0.5)
Organisational Change Fund	(0.3)	(0.2)
Employment Fund	(1.1)	(1.5)
City Deal	(0.1)	
Pupil Equity Funding (PEF)	(0.7)	(0.6)
Early Learning & Childcare (ELCC)	(0.1)	(0.5)
Ring-fenced Housing Grants	(0.6)	(0.6)
Other Miscellaneous Commitments	(0.6)	(0.7)
Transformation Fund	-	(1.0)
Net Committed Reserves	(3.8)	(5.6)

The uncommitted element of General Fund Reserve at 31 March 2020 which is generally available to support future expenditure, stood at £6.2m (2018/19 £4.8m). The Council's Reserves Strategy stipulates that it should retain uncommitted reserves at a minimum level of 3% of net expenditure. The current reserves represent a level of 4.8% (2018/19 3.8%) of the 2020/21 net budgeted expenditure.

The movement in the Council's uncommitted reserves position compared to total reserves since March 2014 is shown below:

## Trend in reserves position 2013/14-2019/20



## **Key Financial Ratios**

The Chartered Institute of Public Finance and Accountancy (CIPFA) Directors of Finance Section recommends that certain financial ratios are included in the Management Commentary to assist the reader to assess the performance of the Council over the financial year and of the affordability of its ongoing commitments. The following table provides the indicators with an explanation of each, grouped into CIPFA categories for the various areas of financial activity.

Financial Indicator	Notes	2018/19	2019/20
Reserves			
Uncommitted General Fund Reserve proportion of Net Actual Expenditure	1	4.02%	5.07%
Movement in the Uncommitted General Fund Balance	2	26.12%	29.00%
Council Tax			
In-year collection rate	3	95.91%	95.74%
Ratio of Council Tax Income to Overall Level of Funding	4	17.37%	17.79%
In Year Expenditure			
Actual Outturn compared to Budgeted Expenditure		97.88%	95.97%
Actual contribution to/(from) Unallocated General Fund Balance compared to Budget	5	0.5%	1.0%

Financial Indicator  Debt/Long-term Borrowing	Notes	2018/19	2019/20
Capital Financing Requirement (CFR) for the current year		£144.9m	£144.5m
External Debt Levels for the current year	6	£137.2m	£140.9m
Ratio of financing costs to net revenue stream		8.32%	5.47%

- 1 Reflects the level of funding available to manage financial risk/unplanned expenditure. The Council's Policy is 3% of net expenditure which is considered appropriate in the context of the Council's financial and ongoing risk profile.
- 2 Reflects the extent to which the Council is using its Uncommitted General Fund Reserve. The movement is due to in-year underspend and a release of committed reserves following a review of requirements.
- Reflects the Council's effectiveness in collecting Council Tax debt and financial management. This small 0.23% decrease means that the Council has slightly reduced from last years highest in-year collection rate to date. This is a result of the tight financial conditions within the economy.
- 4 Reflects the Council's capacity to vary expenditure by raising Council Tax income, the only principal source of finance within Local Authority control.
- How closely expenditure compares to the budget is a reflection of the effectiveness of financial management. This indicator is based on the format of budget monitoring as reported throughout the year.
- 6 External debt levels are lower than the CFR. These two indicators complement the assurances of borrowing only being for capital purposes. The ratio of financing costs to net revenue stream provides an indication of the Council's ability to service the borrowing costs.

## **Capital Expenditure**

The Prudential Code for Capital Finance in Local Authorities governs the level of capital expenditure taking into account affordability, sustainability, the management of assets and the achievement of strategic objectives. Capital spending in 2019/20 on General Fund Services (including operational Common Good properties) was £14.2m (2018/19 £17.6m) and on Housing was £6.5m (2018/19 £5.2m).

Expenditure	£'m	Financed by	£'m
Community Investment Strategy	9.812	Government grant & contributions	10.311
Property Asset Management		Capital Receipts	0.016
Strategy	0.157	Capital financed from revenue	6.176
Roads Asset Management		Borrowing	4.206
Strategy	2.812	-	
Housing Business Plan	6.549		
Lands Assets Management			
Strategy	0.031		
Fleet Asset Management Strategy	1.185		
IT Asset Management Strategy	0.163		
-	20.709		20.709
Capital programme underspend	10.481		
Capital Budget	31.190		

During 2019/20 the Council invested £20.7m in Capital projects, £20.67m of this expenditure was on Council assets and £0.040m was granted to third parties including Common Good. Capital expenditure in the year has been financed by capital receipts (£0.016m), government grants and contributions (£10.3m) and direct revenue funding (£6.2m) leaving a balance of (£4.2m) which was financed from borrowing.

At the end of the year there was an overall underspend of £10.5m on the budgeted programme. £8.3m of this related to the general fund and was mainly due to rephrasing of spend on large projects spanning multiple financial years such as Kilncraigs BPRA, City Region Deal, digital infrastructure project, and delays in the delivery of purchased vehicles. The underspend on the HRA capital programme is mainly due to roof and render upgrade works, window replacement, and electrical systems works. The unspent budget due to rephasing will be carried forward to 2020/21.

In recent years the total capital budget has not been fully utilised with underspends ranging from 52% to 70% of the budget. In 2019/20, the underspend has increased to 33.6% (2018/19 30.2%) of the budgeted spending level, however, work continues to refine the capital planning process. Work is ongoing to develop a capital strategy in line with the Councils transformation programme and service asset plans.

## **Capital Receipts, Grants and Contributions**

Receipts held in the capital receipts reserve at 31 March 2020 total £2.074m. £1.160m of these receipts have been earmarked to support delivery of the Council's 2020/21 budget. £0.431m has also been earmarked for the continuation of the Council's organisational redesign programme to fund the statutory element of voluntary severance.

Receipts of £2.694m were held in the Capital Grants & Receipts Unapplied Reserve at 31 March 2020. Of this balance £0.475m is earmarked for the Be the Future Fund which is expected to be fully utilised during 2020/21.

#### **Housing Revenue Account**

The Housing Revenue Account, which funds the provision of Council housing, incurred a surplus in the year on the management accounts of £7.1m against a budgeted surplus of £4.9m. From this surplus a revenue contribution to capital of £6.2m was made in accordance with the Housing Business Plan to achieve the Scottish Housing Quality Standard and the Enhanced Clackmannanshire Standard. A transfer to the General Fund of £0.14m was made in respect of the transfer of land to the HRA.

This has resulted in an increase of £0.8m to reserves at the year end, as shown in the Movement in Reserves Statement. Working balances available to the Housing Revenue Account have therefore increased to £4.5m as at 31 March 2020. This balance will continue to be earmarked to support the delivery of the Housing Investment Plan in line with

the Council's approved strategy. The impact of Covid 19 means that 2020/21 capital investment is likely to be lower than planned, meaning less reliance on borrowing in the short term.

A further £6.2m was invested in the housing stock over the year. This builds on previous investment commitments and continues to sustain and consolidate the Council's position in terms of compliance with the Scottish Housing Quality standard and working to achieve the new Energy Efficiency Standard for Social Housing (EESSH) by the December 2020 deadline. Using the charter methodology for assessment of SHQS, the Council is currently 97.73% compliant. This compares very favourably with an average reported compliance across Scotland of 89%.

In May 2019, the Council carried out a tenant's satisfaction survey of 900 tenants. This found that over nine in ten tenants (91%) were either very or fairly satisfied with the overall service provided. This included 96% satisfaction of keeping tenants informed and 92% satisfaction with the repairs service.

#### Annual Risk Assessment 2019/20 - Scottish Housing Regulator

Last year the Scottish Housing Regulator introduced a new Annual Assurance Statement that is required to be completed by all authorities. As approved at the Clackmannanshire Council meeting on 24 October 2019. The Council complies with all relevant regulatory requirements set out in Chapter 3 of the Regulatory Framework. The Council meets all legal obligations associated with housing and homelessness services, equality and human rights, and tenant and resident safety. However, the Council noted that it did not meet the following standard;

• Involve tenants, and where relevant other service users, in the preparation and scrutiny of performance information.

Due to the pressures of Covid 19, it has not been possible to fully address this challenge and an updated position is required by the Council to the Scottish housing regulator, no later than 30th November 2020.

#### **Debt**

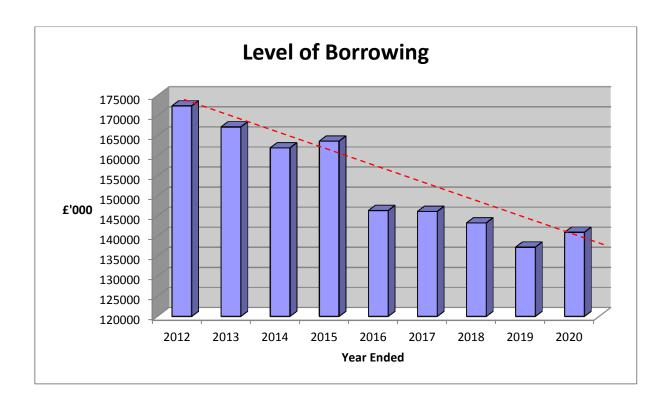
The Council's gross external debt as at March 2020 which supports its investment and development of long-term assets totals £141m consists of:

2040/20

	2019/20
	£'m
External Borrowing	101.803
PFI and other finance leases	39.148
	140.951

This is an increase of £3.7m on the previous years external debt position of £137.2m. This movement is made up of a new loan of £5m, repayments on borrowing of £0.071m and repayments were made to PFI and other Finance leases of £1.226m. The Council continues to work towards reducing overall external debt in line with its policy set out in the Treasury Management Strategy.

In the year, £8.9m (2018/19 £8.8m) external interest and principal repayments of £1.3m were paid in relation to this borrowing.



Overall there has been a reduction in cumulative external debt of 18% between March 2012 and March 2020, showing that over the longer term the Council is not increasing its level of debt to finance its capital programme. Repayments towards PFI and finance leases also contribute to this reduction of the Council's overall level of external debt on an annual basis.

In line with the Prudential Code and Treasury Management Strategy any borrowing undertaken is required to be prudent, affordable and sustainable. As at 31 March 2020 the Council was in an under-borrowed position which meant that its level of borrowing was less than its capital expenditure. Further detailed information including performance indicators can be found in the Council's Annual Treasury Management Strategy Statement 2019/20 set by Council on 6 March 2019 and the Annual Treasury Report 2019/20 presented to Council on 10 September 2020.

## **Secondary Schools PFI Scheme**

Following the introduction of revised Financial Reporting arrangements introduced in 2009/10 for PFI projects, the Council's three new secondary schools are recorded within the long-term assets of the Council, along with a liability for the financing provided by the PFI operator. The outstanding finance liability at March 2020 is £39.1m and this sum is included within the Council's overall borrowing position referred to above.

The unitary charge paid to the operator in 2019/20 was £8.3m (2018/19: £8.1m) and will increase annually by inflation over the 30 year term of the contract. The Scottish Government provided additional funding towards the project of £3.6m per annum.

During 2010/11 a review of the Council's PFI funding model was undertaken on the basis that in view of the current operating environment and in particular UK wide economic and financial pressures, some of the original assumptions contained within the financing model were out of date. In particular, the relationship between planned council tax increases and the financing model was no longer relevant with the ongoing commitment to freeze council tax and changes in the level of RPI are in excess of those envisaged at the inception of the model. The revised model continues to be based on a straight repayment basis.

#### **Net Pension Liability**

Pension Fund reporting regulations require an annual valuation by fund actuaries. The calculation at 31 March 2020 disclosed a deficit of £97.9m (2018/19 deficit £121.0m). The calculation is prepared for the purposes of International Accounting Standard 19 (IAS 19) reporting requirements and is not relevant for funding purposes i.e. does not have a direct impact on council tax or housing rent payers. This is simply a snapshot of the position at that time. The next long-term triennial funding valuation of the Fund for the purpose of setting employers' actual contributions is underway. The contribution rate will be reviewed and set as part of this process in line with actuarial advice.

#### **Provisions**

Provisions are made where an event has taken place which creates a legal or constructive obligation that more likely than not requires some form of transfer of economic benefits or service and a reliable estimate can be made about the amount of the obligation. As at 31 March 2020, one provision is included in the Financial Statements, see Note 21.

## **Contingent Liabilities and Assets**

Contingent liabilities are not recognised in the Balance Sheet but disclosed in a note to the accounts. They arise where the Council has a possible obligation but this will only be confirmed or otherwise by uncertain future events not entirely within the control of the Council. They can also arise where a provision might otherwise have been made but it is not probable that resources will transfer, or if the obligation cannot be measured reliably. In 2019/20, three contingent liabilities are disclosed, see Note 37. The Council has no material contingent assets at the Balance Sheet date.

#### COVID 19

The recent Covid 19 pandemic has had a significant impact on the Council and its communities towards the end of 2019/20 and through the course of 2020/21. Since March 2020, the Council has put actions in place and reprioritised services to safeguard the community. Over the past months, focus has been directed on recovery actions including supporting children back to school and with home learning and supporting local businesses.

Some of the specific areas affected and actions taken by the Council since the start of the pandemic are outlined below.

During the pandemic, there has been increased community engagement and partnership working to support those who are most vulnerable. Additional supports to the community have been put in place including support to those who are shielding and self isolation grants to those facing hardship whilst having to self isolate and payments to families for free school meals whilst schools have been closed. The Council has also administered Scottish Government initiatives in the way of financial support to businesses through Business Grants and applied reliefs to businesses in the Retail Hospitality and Leisure industry for non domestic rates.

The Council has had to make changes in how its workforce operates. All staff are now working from home where possible and this has involved the roll out of IT kit to enable Homeworking. Staff have had to adapt to a new virtual way of working and keeping in touch. Meetings are now held virtually through Microsoft Teams including Council and Committee meetings. Changes have also been made to workplaces to enable staff to work safely and maintain a 2 metres distance.

Various changes in service provision have been made including standing down non-essential services and bringing these back on line in a phased way when able to do so. Risk assessments have been carried out to ensure safe working practices for staff and service users, particularly in face to face services such as Social Care and staff have been redeployed onto priority tasks to help support essential services.. Cleaning services have been increased within Schools and Council operated buildings. We have also had to adapt and change the way services are provided. This has been significant within the Education Service where digital devices have been rolled out to the most vulnerable pupils to allow home learning. Teaching staff have also had to adapt to this new way of working supporting online classrooms.

Covid 19 has had a significant impact on financial performance with additional costs incurred during the year as well as loss of income. Due to prioritising essential services and effects of lockdown, there is slippage in the capital programme across both the General Fund and the Housing Revenue Account. Various funding streams have been provided through the Scottish Government to ease pressure on the revenue account which has brought with it additional monitoring and reporting tasks. Prioritising essential services and the additional workload has meant business as usual tasks have been delayed including production of the draft and approval of these final audited accounts.

Despite these challenges the Council has still managed to continue with most business as usual tasks during the year and progress with its Transformation activity which is integral to long term financial and service sustainability. It is expected that the pandemic will have an impact on performance going forward as recovery action will be in place for sometime and financial pressures are expected to extend beyond 2020/21.

#### **Business Environment and Risks**

There are 2 key economic variables affecting the Council during 2019/20 and going forward into 2020/21. The first is the continuing impact of Brexit on the UK economy as the UK looks to conclude a trade deal with the EU. The second, being the recent Covid 19 pandemic and its effect on the wider economy and interest rates and the direct impact on Council expenditure and funding.

On the 7<sup>th</sup> May the Bank of England (BoE) released its latest quarterly report on inflation. Interest rates had remained steady through 2019/20 at 0.75% but emergency measures were taken to reduce rates to 0.25% and then further to 0.1% in March 2020. At its latest meeting on 6<sup>th</sup> May, the Monetary Policy Committee (MPC) maintained rates at 0.1% with no likelihood that rates will start to rise within the next 18 months. The target for inflation remains at 2%, and further quantitative easing measures may be necessary over the coming months.

There are varying forecasts for UK growth for the remainder of 2020 and beyond. The latest forecasts from HM Treasury (May) indicate the following impact on Gross Domestic Product (GDP), Consumer Price Index (CPI) and the unemployment rate:

	2020	2021	2022	2023	2024
GDP %	-8.3	5.8	2.7	2.1	1.8
CPI %	1.0	1.4	1.7	1.8	1.8
Unemployment Rate	7.0	6.8	6.1	5.5	5.0

Source: H.M. Treasury, 'Forecasts for the UK economy, May 2020'

For Scotland, the drop in Gross Domestic Product (GDP) is forecasted to be slightly lower at 6.8% according to the KPMG 'Economic Outlook Report' June 2020. Rising by 3.4% in 2021, to -3.4% over the 2 years. Various factors will influence this including the outcome of Brexit and for Covid 19, the ability to produce an effective vaccine and whether a second, or further waves occur.

As well as the potential impact on the prices of procured and commissioned goods and services, further increases in inflation also have implications for future wages. After a period

of low wage increases for a number of years, particularly in the public sector, pay negotiations have resulted in the public sector pay restraint being lifted, with a 3 year deal agreed for 2018/19 to 2020/21. This has put additional pressure on pay budgets over the course of this three year period and assumptions are that further increases are likely going forward.

As in recent years and even more so as a result of Covid 19, this operating environment presents the key challenge of developing and sustaining medium to longer term financial planning. A key area of uncertainty for the Council remains the future levels of grant from the Scottish Government it will receive on which it relies for a significant proportion of its funding.

The Scottish Government is continuing to review supports in place and allocate appropriate funding to Local Authorities, Health Boards and the wider economy to support recovery due to the Covid 19 pandemic. In July 2020 the UK Government announced a further fiscal package that focussed on specific areas to support recovery of the economy. Many of the packages will directly apply to Scotland along with the rest of the UK however, Scotland will also receive funding through Barnett consequentials for devolved matters. The Chancellor has indicated that there will be an Autumn budget and spending review and a Scottish budget is expected before the end of the year.

The next Scottish Budget is expected to be a 3 year settlement which should help to inform medium term financial planning and get a clearer sense of the Scottish Government's spending priorities. This is dependent on the UK Governments ability to publish a 3 year settlement and may need to be updated for any Covid 19 and post Brexit impacts. As previously highlighted, it is also anticipated that the greatest pressure over the current Spending Review Period will continue to fall on day to day revenue expenditure.

Given this operating context, the preparation of medium to long term financial plans are subject to a number of key risks and uncertainties which will have an impact on budget assumptions. With funding at best, static and the prospect of cash reductions in the next few years for mainstream services, managing the effects of inflation will be a challenge for the public sector. It is expected that Covid 19 will also have a significant impact on funding available to Local Government for 2021/22. Future costs to support recovery and uncertainty over additional funding for this will also place additional pressure on the Council to transform services and reduce its operating costs further to maintain a balanced budget in future years.

Audit Scotland continues to promote the importance of medium to long term financial planning. In Clackmannanshire, the Council has sought to promote medium to longer term financial planning over a number of Budget rounds, the key features of the approach being:

- The use of financial scenario planning to provide a range of potential financial outcomes relative to changes in the key financial assumptions made; and
- The Budget setting process provides indicative budgets for future years and identifies specific Business cases and / or new areas for review to be developed. This provides a multi year view of the programme of activity and how it relates to Budget setting and

indicative funding gap forecasts in individual financial years.

The Council has to manage the financial and service delivery risks associated with the impact of real and potential cash term reductions in public sector funding, balanced against increasing demand for services and new responsibilities.

## **Principal Risks and Uncertainties**

Along with the challenge of financial resilience, the Council also faces a number of non-financial risks impacting on communities including; welfare reform, unknown terms of EU withdrawal, inability to respond to changing demographics and the pace and scale of organisational change and delivery of services.

Risks have also been identified in relation to the internal workforce including; health and safety non-compliance and IT system failure. These risks are set out within the Annual Governance Statement along with progress and areas for improvement.

#### Where to find more Information

An explanation of the Financial Statements which follow and their purpose are shown at the top of each page. Further information about Clackmannanshire Council can be obtained from the Council's website (www.clacks.gov.uk) or from Finance Services, Kilncraigs, Greenside Street, Alloa, FK10 1EB.

## **Conclusion and Acknowledgements**

The continued prudent financial management and medium term financial planning have allowed the Council to successfully manage its financial affairs and the financial objectives prescribed. The Council progressed major strategic initiatives such as the new Tullibody Campus, City Region Deal, Organisational Redesign, the Road Assets Management Plan and the continuing embedding of the Health and Social Care Partnership.

The Council would like to acknowledge the significant effort in producing the Annual Accounts and the Annual Governance Statement and to record thanks to colleagues for their continued hard work and support. The Council greatly appreciate the significant efforts of all who were involved, elected members of the Council and colleagues in every Service, all of whose efforts in managing the resources available have contributed to the financial position disclosed by the 2019/20 Financial Statements.

Ellen Forson Leader of the Council 4 February 2021 Lindsay Sim Chief Finance Officer 4 February 2021 Nikki Bridle Chief Executive 4 February 2021

## CLACKMANNANSHIRE COUNCIL ANNUAL ACCOUNTS 2019/20 Statement of Responsibilities

## The Council's Responsibilities

The Council is required to:

- make arrangements for the proper administration of its financial affairs and to secure that one of its officers has the responsibility for the administration of those affairs (section 95 of the Local Government Scotland) Act 1973). In this Council, that officer is the Chief Finance Officer;
- manage its affairs to secure economic, efficient and effective use of resources and safeguards its assets;
- ensure the annual accounts are prepared in accordance with legislation (The Local Authority Accounts (Scotland) Regulations 2014), and so far as is compatible with that legislation, in accordance with proper accounting practices (section 12 of the Local Government in Scotland Act 2003); and
- approve the annual accounts for signature.

I confirm that the annual accounts were approved for signature by Council at its meeting on 4 February 2021.

Signed on behalf of Clackmannanshire Council

Ellen Forson Leader of the Council 4 February 2021

# CLACKMANNANSHIRE COUNCIL ANNUAL ACCOUNTS 2019/20 Statement of Responsibilities

## The Chief Finance Officer's Responsibilities

The Chief Finance Officer is responsible for the preparation of the Council's Annual Accounts in accordance with proper practices as required by legislation and set out in the CIPFA/LASAAC Code of Practice on Local Authority Accounting in the United Kingdom ('the Code').

In preparing the Annual Accounts, the Chief Finance Officer has:

- selected suitable accounting policies and then applied them consistently;
- made judgements and estimates that were reasonable and prudent;
- Complied with legislation; and
- complied with the local authority accounting code (in so far as it is compatible with legislation).

The Chief Finance Officer has also:

- · kept proper accounting records which are up to date; and
- taken reasonable steps for the prevention and detection of fraud and other irregularities.

I certify that the Financial Statements give a true and fair view of the financial position of the Council and its group at the accounting date and the transactions of the Council and its group for the year ended 31 March 2020.

Lindsay Sim Chief Finance Officer 4 February 2021

#### Introduction

The purpose of the Annual Governance Statement (AGS) is to provide assurance to the people of Clackmannanshire, Elected Members, staff, partner agencies and other stakeholders that the Council:

- is well run;
- operates in a lawful, open, inclusive and honest manner;
- · manages resources effectively, and
- provides a high standard of service to our customers.

The AGS explains the extent to which the Council has complied with its Local Code of Governance during the past year, the progress it has made on improvements identified in the previous year's AGS, and actions it plans to take to ensure that it continues to improve.

### **Local Code of Governance**

Every Council is required to put in place and maintain a Local Code of Governance. This describes how the Council is directed, controlled, led and held to account, including the culture and values that shape the decision-making and behaviour of councillors and employees. Councils are guided in this by the "Delivering Good Governance in Local Government Framework" (CIPFA, 2016). The framework sets out 7 principles, with supporting sub-principles and illustrations of good practice, that together constitute good governance.

Clackmannanshire Council's Local Code of Governance was reviewed during 2018 and a revised code was approved by Council in February 2019. The Local Code elements, and how they relate to the CIPFA good governance principles, is shown overleaf. The Local Code is underpinned by a framework of systems and processes, based on legislative and regulatory requirements, guidance and good practice principles that guide our day to day activities.

## Local Code of Governance, linked to CIPFA good governance principles

		A. Behaving with integrity, demonstrating strong commitment to ethical values, and respecting the rule of law	B. Ensuring openness and comprehensive stakeholder engagement	<ul><li>C. Defining outcomes in terms of sustainable economic, social and environmental benefits</li></ul>	D. Determining the interventions necessary to optimise the achievement of the intended outcomes	<ul><li>E. Developing the entity's capacity, including the capability of its leadership and the individuals within it</li></ul>	F. Managing risks and performance through robust internal control and strong public financial management	G. Implementing good practices in transparency, reporting, and audit to deliver effective accountability
Leadership, values	Scheme of Delegation	✓			✓	✓	✓	
and culture	Council Standing Orders	✓			✓	<b>✓</b>	✓	
	Council Corporate Plan			✓	✓		✓	
Strategy and performance management	Performance Management Framework				✓		✓	✓
a.iagoilloit	Corporate Risk Management Guidance	✓	<b>✓</b>		✓	✓		

Working in Partnership	Alliance Governance Framework & Memorandum of Understanding (MOU)	A. Behaving with integrity, demonstrating strong commitment to ethical values, and respecting the rule of law	B. Ensuring openness and comprehensive stakeholder engagement	C. Defining outcomes in terms of sustainable economic, social and environmental benefits	D. Determining the interventions necessary to optimise the achievement of the intended outcomes	E. Developing the entity's capacity, including the capability of its leadership and the individuals within it	F. Managing risks and performance through robust internal control and strong public financial management	G. Implementing good practices in transparency, reporting, and audit to deliver effective accountability
Communication and engagement	Communication Strategy		<b>√</b>		✓			✓
Sustainable asset management	Sustainability & Climate Change Strategy				✓		✓	
Financial management	Financial Regulations	✓	✓				✓	<b>✓</b>

Information and knowledge	Information Strategy	A. Behaving with integrity, demonstrating strong commitment to ethical values, and respecting the rule of law	B. Ensuring openness and comprehensive stakeholder engagement	C. Defining outcomes in terms of sustainable economic, social and environmental benefits	D. Determining the interventions necessary to optimise the achievement of the intended outcomes	E. Developing the entity's capacity, including the capability of its leadership and the individuals within it	F. Managing risks and performance through robust internal control and strong public financial management	G. Implementing good practices in transparency, reporting, and audit to deliver effective accountability
management	information offacegy	,				·		
People management	Strategic Workforce Plan	✓				<b>✓</b>		

### Leadership, values and culture

This section of our Local Code covers the arrangements we have for ensuring that the Council's leadership – senior managers and elected members – set and communicate a clear direction, are transparent and accountable, and act as role models for the Council's values and ethics.

Local Code approaches in this area are:

- · Scheme of Delegation
- · Council Standing Orders

The **Scheme of Delegation** sets out the duties and responsibilities of the Council, its committees, sub-committees and officers. It explains the key functions of senior officers, including statutory posts, and explains their roles in ensuring that processes are in place for enabling the Council to meet its statutory obligations and also in providing advice to Members, officers and committees on staff management, financial, legal and ethical governance issues.

Councilors in Clackmannanshire Council take decisions at each Council and Committee meeting about a wide range of issues affecting the area, its residents and local businesses. Members of the public are welcome to attend the meetings to see how decisions are made.

Meeting agendas and minutes are available on the Council website.

**Council Standing Orders** set out the framework within which the Council conducts its business, and includes the timing of Council meetings, the order of business, rules of debate and matters of procedure.

### Improvements this year

Draft amendments to the Scheme of Delegation have been made, although not yet finalised.

In addition, a three year programme for Council and committee dates was agreed, which supports the planning process.

Prior to March 2020, Standing Orders were substantially improved to support decision making and to make arrangements for the consideration of exempt papers more explicit and transparent.

### Areas for future improvement

The Scheme of Delegation will be developed further, to tie in with the management restructure, which is ongoing.

Standing Orders will be further refined to improve clarity and training will be provided for elected members.

## Strategy and performance management

This covers how we make sure that strategies, policies and supporting processes reflect the Council's responsibilities and ambitions, and that they are communicated, implemented and followed through.

Local Code approaches in this area are:

- Council Corporate Plan
- Performance Management Framework
- Corporate Risk Management Guidance

The Council's **corporate plan** Be the Future describes its vision, values and strategic direction for the period to 2022, providing a guiding influence for Council decision making, resourcing and actions.

The plan is aligned with Clackmannanshire's Local Outcomes Improvement Plan (LOIP), demonstrating the Council's commitment to shared outcomes agreed by the Clackmannanshire Alliance.

The Council's **Performance Management Framework** covers the strategies, plans and reports that take direction from the LOIP and corporate plan to make sure that resources are focused on Council priorities. Progress and performance are reported publicly and to regulatory bodies and the Scottish Government.



# Aims and Programme Themes

۸:							
Aims	We wil	transform our organisation and approaches					
to:	to:						
	<ul> <li>empower people and places to improve their wellbeing, skills and prosperity;</li> </ul>						
and							
<ul> <li>ensure that environmental, social and financial needs of our people and places are met and that future generations thrive.</li> </ul>							
Sustainable Inclusive Gro	owth	We will take steps to tackle poverty and inequality. We aim to maximise the opportunities for local people and businesses through our improved economic performance. We will also establish standards, delivery models and strategies which allow Clackmannanshire to play a leading role in meeting the climate challenge and protecting our built and natural environment.					
Empowering Families & Communitie	3	We will place people at the heart of service delivery. We aim to prioritise service users, family and community participation and leadership in developing and delivering solutions. We will work in partnership to build individual; family and community skills in support of social and financial independence.					
Health & We	llbeing	We aim to improve the environment, quality of life and ease of access to services. Enhanced wellbeing will also provide greater participation opportunities as a consequence of improving economic performance in Clackmannanshire. Delivering increased wellbeing also aims to promote equitable growth.					

Corporate Risk Management Guidance explains the principles, processes and scrutiny arrangements used by the Council for managing risk.

Senior management identify the key risks to the Council achieving the outcomes set out in the Council Plan. These are assessed together with the controls we have in place to manage the risks, and mitigating actions are agreed to bring the risks within a tolerable range. A similar process is carried out within services. Risk registers are regularly reviewed and challenged by senior management and Members.

## **Key Corporate Risks 2019/20**

- Insufficient Financial Resilience
- Harm to Child(ren)
- Insufficient Pace and Scale Organisational Transformation
- Increasing Attainment Gap
- Impact of Poverty, Inequality & Changing **Demographics**
- Failure to Address Serious Organised Failure to Prepare for Severe Weather Crime
- Unknown Terms of EU Withdrawal
- Inadequate Workforce Planning
- Health & Safety Breach

- IT System Failure
- Major Governance Failure
- of Information Not Managed Effectively
  - Failure of Public Utility Supply
  - Public Health Emergency
  - Council & Community Impact of Welfare Reform
  - **Events**
  - Failure to Prevent Extremism and/or Radicalisation
  - Industrial Unrest

### Improvements this year

In February 2020 the Council agreed a 10 year transformation programme for Clackmannanshire. The Be The Future Programme distils the Local Outcomes Improvement Plan (LOIP) outcomes and Corporate Plan priorities into three programmes of activity:

- Sustainable Inclusive Growth;
- Empowering Families and Communities, and
- · Health and Well-being.

Significant work has been undertaken to raise awareness of Be the Future and to promote the Council's Values throughout the organisation in order to ensure that they permeate all aspects of our activities.

Progress has been made to make the Council's key strategies, policies and performance reports more easily and publicly accessible, via the Council website (see <a href="https://www.clacks.gov.uk/council/priorities/">https://www.clacks.gov.uk/council/priorities/</a> and linked pages).

Work has also progressed to update the Councils Risk Management Framework, although current corporate risk processes are well established. The Councils Risk and Integrity process, which enables Council Senior Leadership Team to be kept up to date on corporate risk areas, was revised during 2019/20, and senior managers benefited from accredited Risk Management training.

## Areas for future improvement

Although a great deal of progress has been made during 2019/20, Covid 19 has impacted in some areas, causing slippage. Business Plans for 2020/21, and the updated Risk Management Framework require to be finalised. There is also some planned activity scheduled to ensure that there is alignment between Be the Future and Covid Recovery plans.

New Mainstreaming Equalities and Diversity Outcomes for Clackmannanshire will be developed, for publication April 2021.

Action will be taken to ensure that new Hate Crime legislation is reflected in key Council policies.

### **Working in Partnership**

This theme covers how we work with partners to achieve mutual benefit, by sharing expertise, resources and knowledge. The Clackmannanshire Alliance, our Community Planning Partnership, brings together the key organisations that can make a difference to people's lives in Clackmannanshire.

Local Code approaches in this area are:

Alliance Governance Framework & Memorandum of Understanding

Key underpinning policies and guidance in this area are:

- Local Outcomes Improvement Plan (LOIP) 2017-2027
- Community Planning processes

## Improvements this year

Community Planning structures and governance arrangements, including the Memorandum of Understanding, and membership of, the Clackmannanshire Alliance, were revised and agreed in early 2019. Improvements were made to ensure transparency of Alliance business and information is published on the Councils website, and the webpages of core partners.

More information can be found here: https://www.clacks.gov.uk/community/planning/

## **Areas for future improvement**

Alliance partners have agreed to review the LOIP priorities and actions this year (2020/21) in line with expectations set out in the LOIP agreed in 2017. This is expected to reflect on collective Covid Recovery plans.

Partners have also agreed to strengthen arrangements to hold partnerships accountable for delivery of LOIP priorities and actions through regular performance reporting. This will follow the review of priorities.

### **Communication and engagement**

The Corporate Communications & Marketing Strategy aims to ensure that:

- both internal and external communications and marketing approaches are effective and responsive to the needs of all groups, and
- digital communications develop in line with advancing technology and customer needs.

We use the online survey tool Citizen Space to consult on issues such as service satisfaction, policy proposals and strategies. During 2019/20, 38 surveys were done using this method, including the annual Budget survey, which received almost 630 responses.

### Improvements this year

A number of improvements have been made under this approach within the year. The Communications (and engagement) strategy was reviewed early in the year following approval of Be the Future, aligning communication approaches with the Council's vision, values and strategic priorities.

Social Media approaches have continued to grow steadily and web accessibility has also progressed over the past 12 months, with customers now able to book, pay for and report more services online.

Communication approaches were significantly tested at the end of 2019/20 during early responses to the Covid 19 pandemic. This required adapting some approaches to ensure they were fit for purpose.

## Areas for future improvement

The Communication and Engagement Strategy (delayed by operational response to Covid 19 pandemic) requires to be consulted on and then agreed.

A number of related guidance documents then need to be updated, including the Customer Charter, as well as other related policies and guides.

### Sustainable asset management

The Council's **Environmental Policy** is incorporated into the Sustainability & Climate Change Strategy. It sets out Council commitments to continuously improve its environmental performance and take the lead in encouraging others in Clackmannanshire to do the same.

There is also a number of asset management plans covering, for instance, buildings, vehicles and ICT equipment. These generally aim to ensure that all assets are:

- fit for purpose;
- used efficiently, maximising value for money;
- environmentally and energy efficient and contribute to delivering reductions in greenhouse gas emissions, and
- employed flexibly and responsibly

### Improvements this year

A review of the Sustainability and Climate Change Strategy was commenced and a paper was prepared for committee seeking members' views on the proposed process for preparing the strategy including the setting up of a Carbon Management Group, but this has since been delayed due to the impact of Covid 19.

### Areas for future improvement

The review of the Sustainability and Climate Change Strategy will be completed, forming part of the Be the Future Transformation Plan. Following approval, work can begin on engagement with key stakeholders, which is the first key part of the process.

### **Financial management**

**Financial Regulations** set out roles and responsibilities in relation to financial management, to ensure the highest standard of probity in dealing with public money and to assist and protect staff in such dealings. Underpinning guidelines and instructions ensure robust and effective financial control.

## Improvements this year

Revised Financial Regulations were approved by Audit Committee in June 2019.

Work was undertaken to the Councils Financial Management System; Technology One to upgrade it to the ClAnywhere platform. This upgrade provides additional functionality that allows access to the system on any smart mobile device and also improves the Purchase Order modules within the system. The upgrade also enhanced the front end look of the system making it more intuitive and user friendly.

In addition to the upgrade a further functionality was added to the system called 'Dragitin' which allows the Council to offer e-invoicing to suppliers. This function allows the Council to comply with new regulations within Public Contracts (Scotland) Regulations 2015, effective from 1 April 2020.

## Areas for future improvement

During 20/21 we will be reviewing the Capital Plan to reflect revised strategic priorities and to align with the Be the Future programme, the Learning Estate, City Region Deal and Asset strategies.

Financial Governance will also be a strong focus in light of new staff having recently joined the Council and changes in the roles of existing staff, coupled with the challenges of maintaining financial sustainability in the current climate. Guidance and training will be rolled out throughout the year.

## Information and knowledge management

The aim of the **Information Strategy** is that the right information is available to the right people, at the right time, to support and inform effective decision making, while ensuring appropriate storage, access and protection of information and data.

Our focus in 2018/19 has been on implementation of the General Data Protection Regulation (GDPR). An audit of GDPR arrangements was carried out by Internal Audit during 2018, and found limited assurance in relation to the clarity of accountability arrangements, roles and responsibilities, and project planning and management arrangements, and substantial assurance in relation to communication and awareness-raising.

### Improvements this year

The Council's Digital Strategy was approved by Council in 2019, while in early 2020 the Council undertook work, supported by Digital Office Scotland, to assess its digital maturity.

Also in early 2020 the Council was audited on its Digital Progress by Audit Scotland, with that report due in January 2021 (delayed from Summer 2020 due to the Covid 19 pandemic).

The Council's Record Management Plan received approval from the Keeper of the Records of Scotland.

### Areas for future improvement

The revision of the Council's Information and Communication Technology (ICT) Strategy and ICT Asset Management Plans will be a strong area of focus in 2020/21.

The development of a Digital Transformation Delivery Plan and Road Map will be informed by the Audit Scotland report and the outcome of the Digital Maturity Assessment.

## **People management**

The draft Strategic Workforce Plan sets out the Council's workforce planning priorities, which are to:

- Create a positive and inclusive organisational culture;
- Have a sustainable and resilient workforce;
- Ensure our workforce feels supported, empowered, respected and engaged, and
- Ensure our workforce has the knowledge, skills and behaviours capable of meeting future demands.

The Workforce Plan is underpinned by a range of related policies and processes, covering all aspects of People Management. These are reviewed on a rolling basis to ensure that they provide the best support for the Council.

## Improvements this year

The Workforce Delivery Plan is a live document, with actions/milestones programmed over a period of three years. A number of these have been achieved during the first year of implementation.

### Areas for future improvement

The Learning and Development Programme for all line managers will continue this year, in line with revised ways of working and Council priorities as part of recovery/response.

As part of the Council's response to the pandemic, the Workforce Development Delivery Plan will be reviewed, primarily to ensure that the approaches in relation to leadership development, performance management and employee engagement remain fit for purpose (with particular reference to changes in working practices, and culture of the organisation).

### **Audit and assurance**

There is a number of arrangements that seek to provide assurance on the Council's system of internal control.

- 1. The Council has an **Audit Committee**, the remit of which is to:
  - ensure that the authority's assurance statements, including the Annual Governance Statement, properly reflect the risk environment and any actions required to improve it;
  - in relation to the authority's internal audit functions:
    - o oversee its independence, objectivity, performance and professionalism;
    - o support the effectiveness of the internal audit process, and
    - o promote the effective use of internal audit by approving the annual Internal Audit Plan.
  - consider the effectiveness of the authority's risk management arrangements and the control environment, reviewing the risk profile of the organisation and assurances that action is being taken on risk-related issues, including partnerships and collaborations with other organisations;
  - monitor the effectiveness of the control environment, including arrangements for ensuring value for money, supporting standards and ethics and for managing the authority's exposure to the risks of fraud and corruption;
  - consider the reports and recommendations of external audit and inspection agencies and their implications for governance, risk management or control;
  - To support effective relationships between external audit and internal audit, inspection agencies and other relevant bodies, and encourage the active promotion of the value of the audit process, and
  - To review the financial statements, external auditor's opinion and reports to members, and monitor management action in response to the issues raised by external audit.
- 2. The Council's Internal Audit function is delivered via a joint working arrangement with Falkirk Council. The role of Internal Audit is to provide a balanced and evidence based opinion to Members on the adequacy of the Council's arrangements for risk management, governance, and control. On an annual basis, Internal Audit provides an Assurance report to the Audit Committee, which gives an overall opinion on the Council's risk management, governance, and control arrangements, based on the work they have carried out over the course of the year.

- 3. The Council is externally audited by Audit Scotland who conduct an audit in accordance with the Code of Audit Practice approved by the Accounts Commission. Their responsibilities include assessing the Council's system of internal control to gain assurance that the Council:
  - has systems for recording and processing transactions which provide a sound basis for the preparation of financial statements;
  - has systems of internal control which provide an adequate means of preventing and detecting material misstatement, error, fraud or corruption, and
  - complies with established policies, procedures, laws and regulations.
- 4. Many individual services and functions are subject to review by external agencies and inspectorates.

## **Review of effectiveness**

We have a responsibility for reviewing, at least annually, the effectiveness of our governance framework, including the system of internal control. The review is informed by a wide range of evidence, including:

- The work of the members of the Extended Strategic Leadership Group, who have responsibility for the development and maintenance of the governance environment
- The Internal Audit Annual Assurance Report
- The Management Report, provided annually by our External Auditor (currently Audit Scotland)
- Reports from other external review bodies, agencies and inspectorates
- Output from self-assessment undertaken by service managers evaluating the extent to which services comply with the local code, and identifying areas for improvement
- The completion of signed Certificates of Assurance. This year achieving signed Certificates has been challenging given home working. As an alternative the Annual Governance Statement was discussed at a meeting of Directors and Senior Managers so that the areas for improvement were identified and the requirement to plan improvements was agreed. Subsequently it was suggested that signed statements were also prepared and these are now available from the Directors of Place and Partnership & Performance and from the former Chief Education Officer confirming their opinion that the identified areas for improvement and associated action plan will address any current issues or risks. The Chief Social Work Officer did not sign one before she left her post in January 2021 so a copy of the social work

department's response to review process has been provided to the Chief Executive. An offer of appointment has been made to appoint a Chief Social Work Officer and she will be tasked with ensuring that any areas for improvement will have an action plan to address any current issues or risks.

• A two-stage internal Governance review process involving senior and service managers. Stage one reviews the local code to make sure that it reflects the approaches that are most significant to the achievement of Council priorities and desired outcomes, and that the approaches are fit for purpose (owing to the impact of Covid 19, it has not been possible to complete a full review of the local code this year and this will be carried forward into the action plan for 2020-21). The second stage of the review is to check that the approaches are implemented in all relevant areas.

The annual Governance review identifies areas for improvement. Resulting actions are tracked using the Council's performance management system.

## **Significant Governance Issues**

### **Impact of Covid 19**

In light of the impact of the Covid 19 pandemic, the Council agreed at a special meeting held on 23<sup>rd</sup> March 2020 a number of temporary changes to Standing Orders. These include the cancellation of scheduled Council and committee meetings and the establishment of an Emergency Decision-Making Forum (EDMF) comprising 6 councillors, representing all of the political parties that make up the full Council. Arrangements were also agreed to allow remote participation in meetings by councillors by video link.

Owing to the impact of the pandemic, Audit Committee meetings scheduled for April and June 2020 were cancelled, but audit work continued throughout the year, with much of the work being done remotely.

The Annual Assurance Report by Internal Audit to the Audit Committee on 3<sup>rd</sup> December 2020 reported substantial assurance on the Council's arrangements for risk management, governance, and control for the year to 31<sup>st</sup> March 2020, and an Internal Audit plan is in place for 2020/21, that will focus on areas which have been identified as corporate or service specific risks.

## **Financial Management**

Covid 19 has brought about significant financial pressures for both reactionary and recovery actions. Spend associated with this is being closely monitored to ensure that the Council has sufficient finances to over these costs and that all funding available is being pursued. Reports will be issued throughout the year to update Council on the financial position and recovery strategies.

### **Procurement - Waste Services**

The audit of Procurement in Waste Services reported limited assurance in relation to Contract Strategy roles and responsibilities. Five actions were agreed in response, two of which have been completed:

- The exemption relating to the contract for Treatment of Co-mingled Mixed Recyclate was reported to the Audit Committee in December 2019.
- A mini competition for the treatment of Co-mingled Mixed Recyclate was undertaken, with a formal contract awarded in March 2020,

Due to the impact of the pandemic, delivery on the remaining three actions was delayed until 2020/21:

- A mini competition for the Treatment of Inert Waste and Rubble is to be undertaken through the Scotland Excel Dynamic Purchasing Framework,
- The tender process for the Disposal of Bulky Waste will either be undertaken by mini competition through Scotland Excel Dynamic Purchasing Framework, or the existing contract for Residual Waste will be utilised,
- A Waste Service Commodity Strategy is to be developed.

The audit also reported substantial assurance in relation to financial control arrangements, as well as contract management and monitoring arrangements.

## **Building Security**

An audit of building security arrangements carried out by Internal Audit during 2018-19 found that no assurance could be provided in relation to the adequacy of the controls in

place to ensure that the Council's buildings and their contents are secured. A range of actions have since been put in place, including changes to procedures for the control of ID/access cards and enhanced staff information, aimed at raising awareness and improving organisational vigilance. A review by Internal Audit during 2019-20 found that robust security measures were in place to prevent and deter unauthorised access to the majority of the sampled buildings, but as unauthorised access to three buildings was gained, the review reported Limited Assurance in relation to the adequacy of building security arrangements. Further follow-up work was planned for late 2019/20, but this has been postponed due to Covid 19.

### **Best Value Assurance**

Local authorities have a statutory duty to secure Best Value. This includes the requirement to achieve continuous improvement in performance, while having regard to economy, efficiency, effectiveness, equality and sustainability. Audit Scotland, on behalf of the Accounts Commission scrutinise the arrangements local authorities have in place in regard to the duty of Best Value, and publish Best Value Assurance reports on each council at least once every 5 years. The Best Value Assurance report for Clackmannanshire was published in 2018 and a follow up report was published in June 2019. In response to the recommendations made by the Accounts Commission, the Council has put in place a wide ranging action plan, and progress is reported regularly to Council. The Commission has acknowledged the "positive momentum and increasing pace of change", but remains concerned about Council's financial position and the need for continued action.

## Progress made on areas for improvement contained in the 2018/19 AGS

Areas for improvement	Progress
Review the local Code of Governance with the aim of it being comprehensive, accessible (publicly and internally), and fully deployed.	Owing to the impact of Covid 19, it has not been possible to complete a full review of the local code. This will be carried forward into the action plan for 2020-21.

Areas for improvement	Progress
Revise the Scheme of Delegation to bring it up to date and deploy as appropriate.	The Scheme of Delegation has had consequential updates but the full review is dependent on the restructure of the People directorate which still has not taken place.
Contribute to development of City Region Deal Governance Framework, for approval by the Partnership & Performance Committee.	Substantial progress has been made with the Joint Committee agreeing the Governance Framework for full deal sign off in February 2020.
Develop current Raising Concerns Policy into a Whistleblowing Policy, for approval by the Partnership & Performance Committee.	This work is partially complete but has not yet been concluded and will still need to be approved.
Carry out a development session with the Senior Managers Forum aimed at integrating the Corporate Plan into other strategies, policies and ongoing activities.	A number of sessions were held with Senior Managers on the Corporate Plan and Transformation Strategy. Sessions were also held with Senior Managers by IESE which aimed to strengthen understanding of the Golden Thread.
Develop and roll out activities to raise awareness of and promote corporate values.	Communications strategy agreed with SLG and implementation has progressed in many areas. Some activities stalled as a result of Covid 19 response.
Revise performance management and business planning guides.	Performance Management and Business Planning Guides were revised to align with the Council's Corporate Plan.
Fully implement new Clackmannanshire Alliance governance arrangements and complete a self-evaluation exercise, to support continuous improvement.	Some slippage as a result of Covid 19 response and recovery. Review/evaluation is now expected to take place in late Summer 2020.

Areas for improvement	Progress
Develop an updated Communications Strategy and guidance.	Communications Strategy has been revised for 2020/25, but engagement on it was stalled as a result of Covid 19. This will now be resumed at the earliest opportunity.
Review corporate approaches in relation to customer care and develop a plan to improve customer experience	The Annual Complaints Report was reported to Audit Committee on 05/12/19. The Local Government Ombudsman has introduced a new Model Complaints Handling Process, which is to be implemented by local authorities during 2020-21.
Revise and update the Sustainability & Climate Change Strategy and establish a Carbon Management Group.	This has been delayed due to Covid 19 and resource levels within the team. Additional resource currently is being sought. Work is expected to start in September/October 2020
Develop a Capital Strategy in line with the Corporate Plan and Asset Plans.	Progress has been made in two significant areas of the Capital Strategy. The Learning Estate Strategy was approved in December 2019 and the City Region Deal was signed in February 2020. Further work is required during 2020/21 to develop other aspects of the strategy.
Further develop (financial) management information to inform decision making.	The Councils financial management system, TechnologyOne, was upgraded during 2019/20, providing additional functionality and an enhanced user experience.
Develop and roll out further training and guidance in financial management.	Several meetings were held with specific service areas to discuss financial governance and to work towards improvements in financial management.

Areas for improvement	Progress
Develop and roll out a policy for dealing comprehensively with fraud.	This work is partially complete but has not yet been concluded and will still need to be approved.
Consolidate corporate support Information Management approaches in the Legal & Governance team and develop an action plan to address gaps.	This is being addressed as part of the team restructure.
Refresh the Risk Management Strategy and guidance.	This work is ongoing.

Areas for improvement	Progress
Develop and roll out an updated Workforce Plan.	The Strategic Workforce Plan covering the period 2019-2022 was approved by Council in June 2019. The Plan identifies clear workforce priorities to be taken forward over the next three year period, focusing on:
	<ul> <li>Creating a positive and inclusive organisational culture;</li> <li>Having a sustainable and resilient workforce;</li> <li>Ensuring our workforce feels supported, empowered, respected and engaged; and</li> <li>Ensuring our workforce has the knowledge, skills and behaviours capable of meeting future demands.</li> </ul>
	These priorities are being addressed through progression of the Workforce Development Delivery Plan.
	Internal Audit undertook a review of the Council's Strategic Workforce Planning arrangements in December 2019 and provided Substantial Assurance.
	In terms of development and roll out this is complete. Ongoing work is being progressed though the Workforce Delivery Plan.

## **Improvement Plan 2020/21**

Agreed action	Due by	Lead
The Scheme of Delegation will be developed further, to tie in with the management restructure		Senior Manager Legal & Governance
Standing Orders will be further refined to improve clarity and training will be provided for elected members.		Senior Manager Legal & Governance
An updated Risk Management Framework will be finalised		Senior Manager Legal & Governance
Covid Recovery plans will be reviewed to ensure alignment with Be the Future		Senior Manager Finance & Revenues
New Mainstreaming Equalities and Diversity Outcomes for Clackmannanshire will be developed, for publication in April 2021.		Senior Manager Finance & Revenues
Action will be taken to ensure that new Hate Crime legislation is reflected in key Council policies.		Senior Manager Partnership & Transformation
LOIP priorities will be reviewed with Alliance partners		Senior Manager Partnership & Transformation
Alliance performance reporting arrangements will be reviewed and strengthened.		Senior Manager Partnership & Transformation
The Communication and Engagement Strategy will be consulted on and agreed		Senior Manager Partnership & Transformation

Agreed action	Due by	Lead
Key documents relating to Communication and		Senior Manager
Engagement, including the Customer Charter, will		Partnership &
be updated.		Transformation
The review of the Sustainability and Climate		Senior Manager
Change Strategy will be completed, followed by engagement with key stakeholders.		Development
The Capital Plan will be reviewed to reflect		Senior Manager
revised strategic priorities and to align with the Be		Finance &
the Future programme, the Learning Estate, City Region Deal and Asset strategies.		Revenues
Guidance and training will be rolled out to		Senior Manager
strengthen Financial Governance		Finance &
		Revenues
The Information and Communication Technology		Senior Manager
(ICT) Strategy and ICT Asset Management Plans		Partnership &
will be reviewed.		Transformation
A Digital Transformation Delivery Plan and Road		Senior Manager
Map will be developed, informed by the Audit		Partnership &
Scotland report and the outcome of the Digital Maturity Assessment.		Transformation
The Learning and Development Programme for all		Senior Manager
line managers will continue		HR & Workforce
		Development
The Workforce Development Delivery Plan will be		Senior Manager
reviewed, primarily to ensure that the approaches		HR & Workforce
in relation to leadership development,		Development
performance management and employee		
engagement remain fit for purpose		

### **Statement of Assurance**

We are satisfied that Clackmannanshire Council's Governance arrangements remain fit for purpose.

Areas for improvement set out above will be addressed to further improve the effectiveness of our Governance arrangements and will include an update on progress in our 2021 AGS.

Nikki Bridle Chief Executive 4 February 2021 Ellen Forson Leader of the Council 4 February 2021

#### General

Elements of the remuneration report are subject to audit, throughout the report the relevant sections have been noted as audited where applicable. The other sections of the Remuneration Report have been reviewed by Audit Scotland to ensure they are consistent with the financial statements. The results presented in the tables comprising the Clackmannanshire Council's Remuneration Report for 2019/20 reflect the following contextual factors:

- Pay award of 3% from 1 April 2019 is included in the 2019/20 figures;
- As at 31 March 2020 there were 6 Senior Councillors in post. The maximum allowed for Clackmannanshire Council is 8;
- The corporate management structure is: Chief Executive, Strategic Director Place, Strategic Director People, Strategic Director Partnership & Performance; and
- The committee structure reflects the organisational structure with three committees; People Committee, Place Committee, Partnership and Performance Committee. There is also an Audit Committee aligning with the CIFPA guidance for Audit Committees in Local Authorities.

## **Remuneration Arrangements**

### Councillors

The remuneration of Councillors is regulated by the Local Government (Scotland) Act 2004 (Remuneration) and Regulations 2007 (SSI No. 2007/183), amended by SSI 2019/23). The Regulations provide for the grading of Councillors for the purposes of remuneration arrangements, as either the Leader of the Council, the Provost, Senior Councillors or Councillors. The Leader of the Council and the Provost cannot be the same person for the purposes of payment of remuneration. A Senior Councillor is a Councillor who holds a significant position of responsibility in the Council's political management structure.

When determining the level of remuneration for Councillors the Scottish Ministers consider the recommendations of the Scottish Local Authority Remuneration Committee (SLARC). SLARC is an advisory Non-Departmental Public Body set up in 2005 to advise Scottish Ministers on the remuneration, allowances and expenses incurred by local authority Councillors.

In line with the Regulations the following maximum salaries attributable are:

- Leader of the Council £29,119 (2018/19: £28,326);
- Civic Head (Provost) £21,840 (2018/19: £21,245) maximum remuneration is 75% of the sum payable to the leader, and
- Senior Councillors £19,656 (2018/19: £19,086).

The Regulations also set out that Clackmannanshire Council (Band A) is eligible to appoint a maximum of 8 Senior Councillors. Total remuneration available for Senior Councillors is based on a calculation detailed in Councillors' Remuneration Guidance. The total annual amount payable by the Council for remuneration to all its Senior Councillors shall not exceed £157,237 (2018/19: £152,686).

The remuneration paid to Senior Councillors in 2019/20 covering the year 1 April 2019 to 31 March 2020 totalled £143,909 (2018/19: £150,975). This includes £1,984 paid to Councillor Holden for serving as Vice Convenor on the Valuation Joint Board (2018/19: £1,589). Also included are payments for serving on the Association of Public Service Excellence (APSE) for Councillor Sharp £5,250 (2018/19: Councillor Sharp £5,250). This amount is recoverable from this organisation. The net cost to Clackmannanshire Council in relation to Senior Councillors is £136,673 (2018/19; £144,136). This complies with current regulations.

The Regulations also permit the Council to pay contributions or other payments as required to the Local Government Pension Scheme in respect of those Councillors who elect to become members of the pension scheme.

The Scheme which encompasses the salaries of all elected members including the Leader, Provost and Senior Councillors was agreed at a meeting of the full Council on 21 June 2007, and details are available on the Council's website at: www.clacksweb.org.uk under 'Elected Members' Remuneration'.

### **Joint Boards**

Two joint boards exist; The Valuation Joint Board, and Clackmannanshire and Stirling Integration Joint Board.

In addition to the Senior Councillors of the Council the Regulations also set out the remuneration payable to Councillors with the responsibility of a Convenor or a Vice-Convenor of a Joint Board such as a Valuation Joint Board. The regulations require the remuneration to be paid by the Council of which the Convenor or Vice-Convenor (as the case may be) is a member. The Council is also required to pay any pension contributions arising from the Convenor or Vice-Convenor being a member of the Local Government Pension Service. Clackmannanshire Council made payments of £1,984 in 2019/20 (2018/19: £1,589).

The Council is reimbursed by the Joint Board for additional remuneration paid to the member from being a Convenor or Vice-Convenor of a Joint Board. There are no additional payments to members of the Clackmannanshire and Stirling Integration Joint Board.

### **Senior Employees**

The salary of senior employees is set by reference to national arrangements. The Scottish Joint Negotiating Committee (SJNC) for Local Authority Services sets the salaries for the Chief Executives of Scottish local authorities. Circular CO/150 sets the amount of salary for the Chief Executive of Clackmannanshire Council for the period 2018/19 to 2020/21. Senior employees do not receive any other benefits.

### **Disclosure of Remuneration for Relevant Persons**

The following tables provide details of the remuneration paid to the Council's Senior Councillors and Senior Employees.

Table 1 (Audited): Remuneration of Senior Councillors and Convenors and Vice Convenors of Joint Boards

				otal neration
			2018/19	2019/20
Post holder	Position	Dates	£	£
Ellen Forsen	Leader of the Council	from 12/4/18	28,016	29,119
Tina Murphy	Provost	from 1/6/17	21,245	21,840
Graham Lindsay	Spokesperson for Education	from 28/6/17	19,119	19,655
Les Sharp	Spokesperson for Health & Social Services	from 12/4/18	24,377	24,905
Craig Holden	Spokesperson for Environment & Housing Valuation Joint Board - Depute Convenor	from 28/6/17 to 1/11/19 from 26/6/17	15,945	13,449
Helen Lewis	Spokesperson for Partnership and Third Sector	from 12/4/18	18,521	19,655
Donald Balsillie	Spokesperson for Audit and Finance Chair of Planning Committee Spokesperson for Environment & Housing (Interim)	from 1/2/19 from 1/6/17 from 2/11/19	19,119	19,655
Dave Clark	Chair of Audit Committee	from 1/6/19	3,187	16,379
Bill Mason	Chair of Audit Committee	from 1/6/18 to 31/5/19	15,933	3,276
Kenny Earle	Chair of Licensing Board	from 20/6/17	19,119	19,655
Total Remuneration			184,581	187,588

#### Notes

- 1. There were no Taxable Expenses or Benefits other than in cash paid to any of the Senior Councillors in 2019/20 or 2018/19.
- 2. During 2019/20 there were no changes to the administration of the Council with SNP from 9 March 2017 to present.
- 3. The Chair of the Audit committee is rotated between the opposition Labour and Conservative members. Councillor Bill Mason Conservative leader was Chair of Audit committee from 1/6/18 to 31/5/19 and Councillor Dave Clark Labour leader was Chair of Audit committee from 1/6/19 to 31 March 20. Their remuneration is shown pro-rata for their time as the Chair of Audit Committee. The annual equivalent salary for this post is £19,655.

- 4. Councillor Holden's remuneration includes £1,984 (2018/19: £1,589) for serving as the Vice Convener of Central Scotland Valuation Joint Board. This amount is recovered from the Joint Board.
- 5. Councillor Holden resigned as Convenor of Place Committee and Spokesperson for Environment and Housing Services with effect from 1 November 2019.
- 6. Councillor Sharp received £8,854 (2018/19: £8,171) remuneration from NHS Forth Valley for serving on the regional Health Board during 2019/20. This is paid directly by the NHS to each individual and are not included above.
- **7.** Councillor Sharp's remuneration includes £5,250 (2018/19: £5,250) for serving on the Association of Public Service Excellence (APSE). This amount is recovered from the organisation.

## **Remuneration Paid to Councillors**

Clackmannanshire Council currently has 17 Councillors and 1 vacant post in total who serve under the following structure:

<b>Total Councillors</b>	<u>18</u>
Vacant Councillor position	1
Councillors	9
Senior Councillors	6
Provost/Civic Head	1
Leader of the Council	1

Councillors are no longer paid allowances; where a Councillor is entitled to a special responsibility payment, for example, for serving as a committee convenor, this is reflected in the salary band applied. The Council paid the following salaries and expenses to Councillors during the year:

Type of Remuneration (Audited)	2018/19	2019/20
	£	£
Salaries	341,210	347,914
Employer's NIC and Pension	84,151	86,602
Expenses	8,080	7,544
Total	433,441	442,060

### **Notes**

- 1. Total salaries remuneration shown in the above table is for all Councillors including Senior Councillors as detailed in Table 1.
- 2. The salaries figure above excludes £8,854 paid directly to Councillor Sharp in respect of serving on NHS Forth Valley Health Board (2018/19: £8,171 to Councillor Sharp.

The annual return of Councillors' salaries and expenses for 2019/20 is available for any member of the public to view at all Council libraries and public offices during normal working hours and is also available on the Council's web site <a href="https://www.clacksweb.org.uk">www.clacksweb.org.uk</a> under 'Remuneration to Elected members'.

Table 2 (Audited): Remuneration of Senior Employees of the Council

Name and Post Title	Total Remuneration 2018-19	Salary, fees and allowances 2019-20	Severance Costs 2019-20	Total Remuneration 2019-20
NEGO: Datalla	Σ.	Z.	Į,	Z.
Nikki Bridle Chief Executive from 16/07/18. (Annual Salary £107,279)	102,644	107,279	-	107,279
Garry Dallas Strategic Director - Place from 27/08/18 until 18/08/19 (Annual Salary £93,080)	89,360	35,531	-	35,531
Stuart Crickmar Strategic Director - Partnerships & Performance from 27/08/18. (Annual Salary £93,080)	83,324	93,080	-	93,080
Fiona McOmish Strategic Director - People from 18/2/19 (Annual Salary £93,080)	10,304	93,266	-	93,266
Pete Leonard Strategic Director - Place from 05/08/19 (Annual Salary £93,080)	-	61,053	-	61,053
Anne Pearson Chief Education Officer until 30/11/19 (Annual Salary £87,484)	88,540	59,027	-	59,027
Lorraine Sanda Chief Education Officer (Acting) 02/12/19 until 12/01/20 Chief Education Officer from 13/01/20 (Annual Salary £79,165)	-	26,351	-	26,351
Margaret McIntyre Chief Social Work Officer (Acting) from 01/01/19 until 02/06/19 (Annual Salary £68,237)	17,059	11,717	-	11,717
Fiona Duncan Chief Social Work Officer from 03/06/19 (Annual Salary £75,285)	-	62,319	-	62,319
Lindsay Sim Chief Finance Officer from 01/02/19 (Annual Salary £75,285)	12,182	75,285	-	75,285
Lindsay Thomson  Monitoring Officer from 01/11/18 (Annual Salary £65,134)	26,349	65,134	-	65,134
Annemargaret Black Clackmannanshire and Stirling and Health and Social Care Partnership Chief Officer from 17/06/19 (Annual Salary £94,156)	-	74,279	-	74,279
M Valente Clackmannanshire and Stirling Health and Social Care Partnership Chief Officer (Interim) from 01/04/19 until 16/06/19 (Annual Salary £85,488)	-	17,652	-	17,652
Total	429,762	781,972	0	781,972

Notes to Remuneration of Senior Employees of the Council

- 1. The senior employees in the table include all those employees who have responsibility for management of the Council to the extent that the person has power to direct or control the major activities of the Council (including activities involving the expenditure of money) during the year to which the Report relates whether solely or collectively with other persons, or who hold a post that is politically restricted by reason of section 2(1) (a), (b) or (c) of the Local Government and Housing Act 1989.
- 2. Pay award of 3% from 1 April 2019 is included in the 2019/20 figures.
- 3. The Chief Executive remuneration is in line with national agreement between Scottish Joint Negotiating Committee (SJNC) and Association of Local Authority Chief Executives (ALACE) includes a pay award of 3%, the annual salary is £107,279.
- 4. The table includes salaries paid by Scottish Fire and Rescue for the Strategic Director (People) who is on secondment.
- 5. The Chief Officer (Annemargaret Black) of Clackmannanshire & Stirling Health and Social Partnership salary is paid by NHS Forth Valley. The Council pays 20% of the salary costs for this post.
- 6. The Interim Chief Officer (M Valente) of Clackmannanshire & Stirling Health and Social Partnership 1 April to 16 June 2019 was employed by Stirling Council who met the costs of the interim appointment for this period in full.

### **General Disclosure by Pay Band (Audited)**

The number of employees, whose remuneration in the year was greater than or equal to £50,000 (grouped in rising bands of £5,000).

	No of	No of
Remuneration Band	<b>Employees</b>	<b>Employees</b>
	2018/19	2019/20
£50,000 - £54,999	40	36
£55,000 - £59,999	17	38
£60,000 - £64,999	9	18
£65,000 - £69,999	2	9
£70,000 - £74,999	1	4
£75,000 - £79,999	-	1
£80,000 - £84,999	2	1
£85,000 - £89,999	2	2
£90,000 - £94,999	-	1
£95,000 - £99,999	-	0
£100,000 - £104,999	1	0
£105,000 - £109,999	-	1
	74	111

#### Notes

- 1. Annual increments and the pay award 3.5% has increased the number of employees falling into bands £55,000 £59,999.
- 2. The amount of employees in £50,000-£54,999 has decreased by 4 mainly as a result of the teacher pay award increase moving them up into the next band.
- 3. There is an increase of 7 in the £65,000 to £69,999 band due to the teachers pay award increase for 2019/20.
- 4. The amount of employees in £70,000 £74,999 has increased by 3 as a result of pay awards and two employees starting new roles in 2019/20.
- 5. Council restructure has increased employees in band £90,000-£94,999 by 1 and decreased employees in band £80,000 to £84,999 by 1. This is similar to band £75,000 £79,999 which increased by 1.
- 6. First full year of change of Chief Executive resulted in reduction by 1 to 0 in £100,000 £104,999 and increase by 1 in £105,000 £109,999.

### **Pension Benefits**

Pension Benefits for Councillors and Local Government employees are provided through the Local Government Pension Scheme (LGPS).

The LGPS in Scotland changed on 1 April 2015 to a Career Average Revalued Earnings (or CARE) scheme. In a CARE scheme the pensionable pay for each year of membership is used to calculate a pension amount for that particular year. The pension amount is increased (revalued) each year in line with inflation. These individual pension amounts are then added together to arrive at the total pension payable from the scheme.

LGPS is classed as a defined benefit scheme.

From 1 April 2015 Councillors and local government employees have been in the same pension scheme although there are some provisions of the LGPS 2015 that do not apply to Councillors. Councillors' pension benefits built up to 31 March 2015 are protected.

Local Government employee pensions to 31 March 2015 are protected and worked out on final pay when leaving. This means that pension benefits are based on the final year's pay and the number of years that person has been a member of the scheme to 31 March 2015. From 1 April 2015 the normal retirement age will be the same as an individual's state pension age with a minimum of age 65.

From 1 April 2015 contribution rates were:

Whole Time Pay	1	Contribution rate 2018/19 between %	Contribution rate 2019/20 between %
£0	£22,441	5.5	5.5
£22,442	£29,193	5.6 - 6.0	5.6 - 6.0
£29,194	£36,652	6.1 - 6.5	6.1 - 6.5
£36,653	£51,713	6.6 - 7.5	6.6 - 7.5
£51,714	£58,259	7.6 - 8.0	7.6 - 8.0
£58,260	£78,008	8.1 - 9.0	8.1 - 9.0
£78,009	£118,012	9.1 - 10	9.1 - 10
£118,013	And above	10.1 & over	10.1 & over

<sup>\*</sup>Source: Scottish Public Pensions Agency, Contributions.

If a person works part-time their contribution rate is worked out on their actual pensionable pay and matched to the appropriate band in the contribution table.

There is no automatic entitlement to a lump sum. Members may opt to give up (commute) pension for lump sum up to a limit set by the Finance Act 2004.

From 1 April 2015 the accrual rate guarantees an annual credit to members' Pension Accounts based on 1/49 of pensionable pay received in that scheme year.

In those cases where members have transferred pension entitlements from previous employments, the pension figures shown relate to the benefits that the person has accrued as a consequence of their total government service, and not just their current appointment.

The pension entitlements for Senior Councillors who have elected to join the pension scheme for the year ended 31 March 2020 are shown in the table below, together with the contribution made by the Council to each Senior Councillors' pension during the year.

Table 3 (Audited): Senior Councillors Pension Benefits

				sion butions	Accru	Accrued Pension Benefits			
			2018/19	2019/20	Difference to 2018/19		As at 31/3/20		
			£	£	£'000	£'000	£'000	£'000	
Post Holder	Position	Dates			Pension	Lump Sum	Pension	Lump Sum	
Ellen Forsen	Leader of the Council	from 12/4/18	6,024	6,406	0	0	3	0	
Tina Murphy	Provost	from 1/6/17	4,568	4,805	1	0	7	2	
Graham Lindsay	Spokesperson for Education	from 28/6/17	4,111	4,324	0	0	1	0	
Les Sharp	Spokesperson for Health & Social Services	from 12/4/18	4,112	4,324	1	0	9	0	
Helen Lewis	Spokesperson for Partnership and Third Sector	from 12/4/18	4,092	4,324	1	0	1	0	
Donald Balsillie	Spokesperson for Audit and Finance Chair of Planning Committee Spokesperson for Environment & Housing (Interim)	from 1/2/19 from 1/6/17 from 2/11/19	4,111	4,324	1	1	5	2	
Dave Clark	Chair of Audit Committee	from 1/6/19	4,111	4,199	0	0	1	0	
Kenny Earle	Chair of Licensing Board	from 20/6/17	4,111	4,324	1	0	4	0	
Total			35,240	37,030	5	1	31	4	

<sup>1)</sup> The pension benefits shown relate to the benefits that the individual has accrued as a consequence of their total government service, and not just their current appointment.

### Senior Employees

The pension entitlements of Senior Employees for the year to 31 March 2020 are shown in the table below, together with the contribution made by the Council to each Senior Employees' pension during the year.

## CLACKMANNANSHIRE COUNCIL ANNUAL ACCOUNTS 2019/20 Remuneration Report

Table 4 (Audited): Senior Employees Pension Benefits

Name and Deat Title	Pen Contril	sion outions	Accrued Pension Benefits			efits
Name and Post Title	2018/19	2019/20	Differer 2018		As at 3	31/3/20
	£	£	£'000	£'000	£'000	£'000
			Pension	Lump Sum	Pension	Lump Sum
Nikki Bridle Chief Executive from 16/07/18.	22,135	23,601	4	3	44	66
Garry Dallas Strategic Director - Place from 27/08/18 until 18/08/19	19,429	7,817	2	2	46	87
Stuart Crickmar Strategic Director - Partnerships & Performance from 27/08/18.	18,095	20,478	5	5	37	58
Fiona McOmish Strategic Director - People from 18/2/19	1,989	18,000	4	-	16	-
Pete Leonard Strategic Director - Place from 05/08/19	-	13,432	1	-	1	-
Anne Pearson Chief Education Officer until 30/11/19	19,036	12,986	2	-	7	-
Lorraine Sanda Chief Education Officer (Acting) 02/12/19 until 12/01/20 Chief Education Officer from 13/01/20	-	15,867	2	-	5	-
Margaret McIntyre Chief Social Work Officer (Acting) from 01/01/19 until 02/06/19	13,864	14,519	1	-	20	23
Fiona Duncan Chief Social Work Officer from 03/06/19	-	13,710	24	32	24	32
Lindsay Sim Chief Finance Officer from 01/02/19	3,673	16,563	3	-	22	24
Lindsay Thomson Monitoring Officer from 01/11/18	12,827	14,329	1	-	3	-
Annemargaret Black Clackmannanshire and Stirling Health and Social Care Partnership Chief Officer from 17/06/19	-	15,542	24	69	24	69
M Valente Clackmannanshire and Stirling Health and Social Care Partnership Chief Officer (Interim) from 01/04/19 until 16/06/19	-	3,884	4	-	64	-
Total	111,048	190,728	77	112	313	359

## CLACKMANNANSHIRE COUNCIL ANNUAL ACCOUNTS 2019/20 Remuneration Report

#### **Notes**

- 1. All Senior Employees shown in the tables above are members of the Local Government Pension Scheme (LGPS) except Fiona McOmish who is on secondment from Scottish Fire and Rescue.
- 2. Where employees have joined the Council and transferred previous employment pension benefits into the Falkirk Pension Fund, the pension figures shown relate to the benefits that the person has accrued as consequence of their total local government service and not just their current employment.

#### **Termination Benefits (Audited)**

Termination benefits are amounts payable as a result of a decision by the Council to terminate an officer's employment before the normal retirement date or an officer's decision committing to the termination of employment of the offer to an officer or to a group of officers to encourage voluntary redundancy.

The Council agreed the voluntary termination of the contracts of 9 employees (2018/19: 40) through voluntary redundancy and voluntary severance during 2019/20, incurring liabilities of £1.022m (2018/19: £1.284m). There were no employees whose voluntary severance was approved during the 2019/20 financial year but who were not due to leave until the 2020/21 financial year. The number of employees and costs of exit packages per pay band is shown in the table below.

Disclosed costs include, where applicable: redundancy and pension costs in relation to lump sum, strain payments and capitalised added years. Any early terminations which might arise on the grounds of health or dismissal fall outside the regulatory disclosure requirement and would not be disclosed. There were no compulsory redundancies in the current or previous year.

		Total Number of exit packages by Cost packages by band band			s by Cost
Cost Band	ds	2018/19	2019/20	2018/19	2019/20
£0	£20,000	20	1	207,908	1,527
£20,001	£40,000	10	-	295,320	_
£40,001	£60,000	3	-	140,804	_
£60,001	£80,000	3	1	213,090	60,969
£80,001	£100,000	1	2	90,407	187,925
£100,001	£150,000	3	2	336,773	264,812
£150,001	£200,000	-	3	-	507,066
Total		40	9	1,284,302	1,022,299

#### Paid Time-off provided to Trade Union Representatives

The undernoted information is provided in line with the requirements of the trade Union (Facility Time Publication Requirements) Regulations 2017 (SI 2017/328) introduced by the

# CLACKMANNANSHIRE COUNCIL ANNUAL ACCOUNTS 2019/20 Remuneration Report

Trade Union Act 2016.

#### **Relevant Union Officials**

During the year 20 (2018/19 20) employees took part in union activities, as relevant union officials, some of whom were part time:

	2018/19	2019/20
Number of employees	20	20
Full-time Equivalent	19.02	17.48

#### Facility time

The employees spent the following percentages of their time on facility time:

% of time	Employees			
	2018/19	2019/20		
0%	4	0		
1-50%	14	18		
51-99%	1	1		
100%	1	1		

Of the total pay bill, £91k (0.11%) related to facility time under taken during the year.

	2018/19	2019/20
	£'000	£'000
Facility time cost	83.4	90.6
Total pay bill	77,718	85,602
% of pay bill	0.11%	0.11%

#### Paid trade union activities

The percentage of the total paid facility time that relates to relevant union officials was £1.2k or 1.38% (2018/19 £3.2k or 3.84%).

Nikki Bridle Chief Executive 4 February 2021 Ellen Forson Leader of the Council 4 February 2021

## Independent Auditor's Report

# Independent auditor's report to the members of Clackmannanshire Council and the Accounts Commission

#### Report on the audit of the financial statements

#### **Opinion on financial statements**

I certify that I have audited the financial statements in the annual accounts of Clackmannanshire Council and its group for the year ended 31 March 2020 under Part VII of the Local Government (Scotland) Act 1973. The financial statements comprise the group and council-only Comprehensive Income and Expenditure Statements, Movement in Reserves Statements, and Balance Sheets, the council-only Cash Flow Statement, Housing Revenue Account Income and Expenditure Statement, Movement in Housing Revenue Account Statement, Council Tax Income Account, Non Domestic Rates Income Account, the Common Good and notes to the financial statements, including a summary of significant accounting policies. The financial reporting framework that has been applied in their preparation is applicable law and International Financial Reporting Standards (IFRSs) as adopted by the European Union, and as interpreted and adapted by the Code of Practice on Local Authority Accounting in the United Kingdom 2019/20 (the 2019/20 Code).

In my opinion the accompanying financial statements:

- give a true and fair view in accordance with applicable law and the 2019/20 Code of the state of
  affairs of the council and its group as at 31 March 2020 and of the income and expenditure of
  the council and its group for the year then ended;
- have been properly prepared in accordance with IFRSs as adopted by the European Union, as interpreted and adapted by the 2019/20 Code; and
- have been prepared in accordance with the requirements of the Local Government (Scotland)
   Act 1973, The Local Authority Accounts (Scotland) Regulations 2014, and the Local
   Government in Scotland Act 2003.

#### **Basis for opinion**

I conducted my audit in accordance with applicable law and International Standards on Auditing (UK) (ISAs (UK)), as required by the Code of Audit Practice approved by the Accounts Commission for Scotland. My responsibilities under those standards are further described in the auditor's responsibilities for the audit of the financial statements section of my report. I was appointed under arrangements approved by the Accounts Commission on 10 April 2017. The period of total uninterrupted appointment is four years. I am independent of the council and its group in accordance with the ethical requirements that are relevant to my audit of the financial statements in the UK including the Financial Reporting Council's Ethical Standard, and I have fulfilled my other ethical responsibilities in accordance with these requirements. Non-audit services prohibited by the Ethical Standard were not provided to the council. I believe that the audit evidence I have obtained is sufficient and appropriate to provide a basis for my opinion.

#### Conclusions relating to going concern basis of accounting

I have nothing to report in respect of the following matters in relation to which the ISAs (UK) require me to report to you where:

- the use of the going concern basis of accounting in the preparation of the financial statements is not appropriate; or
- the Chief Finance Officer has not disclosed in the financial statements any identified material
  uncertainties that may cast significant doubt about the council's ability to continue to adopt the
  going concern basis of accounting for a period of at least twelve months from the date when the
  financial statements are authorised for issue.

#### Risks of material misstatement

I report in a separate Annual Audit Report, available from the <u>Audit Scotland website</u>, the most significant assessed risks of material misstatement that I identified and my conclusions thereon.

# Responsibilities of the Chief Finance Officer and the Audit Committee for the financial statements

As explained more fully in the Statement of Responsibilities, the Chief Finance Officer is responsible for the preparation of financial statements that give a true and fair view in accordance with the financial reporting framework, and for such internal control as the Chief Finance Officer determines is necessary to enable the preparation of financial statements that are free from material misstatement, whether due to fraud or error.

In preparing the financial statements, the Chief Finance Officer is responsible for assessing the council's ability to continue as a going concern, disclosing, as applicable, matters related to going concern and using the going concern basis of accounting unless deemed inappropriate.

The Audit Committee is responsible for overseeing the financial reporting process.

#### Auditor's responsibilities for the audit of the financial statements

My objectives are to obtain reasonable assurance about whether the financial statements as a whole are free from material misstatement, whether due to fraud or error, and to issue an auditor's report that includes my opinion. Reasonable assurance is a high level of assurance, but is not a guarantee that an audit conducted in accordance with ISAs (UK) will always detect a material misstatement when it exists. Misstatements can arise from fraud or error and are considered material if, individually or in the aggregate, they could reasonably be expected to influence the economic decisions of users taken on the basis of these financial statements.

The risk of not detecting a material misstatement resulting from fraud is higher than for one resulting from error, as fraud may involve collusion, intentional omissions, misrepresentations, or the override of internal control. The capability of the audit to detect fraud and other irregularities depends on factors such as the skilfulness of the perpetrator, the frequency and extent of manipulation, the degree of collusion involved, the relative size of individual amounts manipulated, and the seniority of those individuals involved. I therefore design and perform audit procedures which respond to the assessed risks of material misstatement due to fraud.

A further description of the auditor's responsibilities for the audit of the financial statements is located on the Financial Reporting Council's website <a href="www.frc.org.uk/auditorsresponsibilities">www.frc.org.uk/auditorsresponsibilities</a>. This description forms part of my auditor's report.

#### Other information in the annual accounts

The Chief Finance Officer is responsible for the other information in the annual accounts. The other information comprises the information other than the financial statements, the audited part of the Remuneration Report, and my auditor's report thereon. My opinion on the financial statements does not cover the other information and I do not express any form of assurance conclusion thereon except on matters prescribed by the Accounts Commission to the extent explicitly stated later in this report.

In connection with my audit of the financial statements, my responsibility is to read all the other information in the annual accounts and, in doing so, consider whether the other information is materially inconsistent with the financial statements or my knowledge obtained in the audit or otherwise appears to be materially misstated. If I identify such material inconsistencies or apparent material misstatements, I am required to determine whether there is a material misstatement in the financial statements or a material misstatement of the other information. If, based on the work I have performed, I conclude that there is a material misstatement of this other information, I am required to report that fact. I have nothing to report in this regard.

#### Report on other requirements

#### **Opinions on matters prescribed by the Accounts Commission**

In my opinion, the audited part of the Remuneration Report has been properly prepared in accordance with The Local Authority Accounts (Scotland) Regulations 2014.

In my opinion, based on the work undertaken in the course of the audit:

- the information given in the Management Commentary for the financial year for which the financial statements are prepared is consistent with the financial statements and that report has been prepared in accordance with statutory guidance issued under the Local Government in Scotland Act 2003; and
- the information given in the Annual Governance Statement for the financial year for which the financial statements are prepared is consistent with the financial statements and that report has been prepared in accordance with the Delivering Good Governance in Local Government: Framework (2016).

#### Matters on which I am required to report by exception

I am required by the Accounts Commission to report to you if, in my opinion:

- adequate accounting records have not been kept; or
- the financial statements and the audited part of the Remuneration Report are not in agreement with the accounting records; or
- I have not received all the information and explanations I require for my audit; or
- there has been a failure to achieve a prescribed financial objective.

I have nothing to report in respect of these matters.

#### Conclusions on wider scope responsibilities

In addition to my responsibilities for the annual accounts, my conclusions on the wider scope responsibilities specified in the Code of Audit Practice, including those in respect of Best Value, are set out in my Annual Audit Report.

## Use of my report

This report is made solely to the parties to whom it is addressed in accordance with Part VII of the Local Government (Scotland) Act 1973 and for no other purpose. In accordance with paragraph 120 of the Code of Audit Practice, I do not undertake to have responsibilities to members or officers, in their individual capacities, or to third parties.

Gordon Smail Audit Director Audit Scotland 102 West Port Edinburgh EH3 9DN

4 February 2021

Comprehensive Income & Expenditure Statement For the year ended 31 March 2020

This statement shows the accounting cost in the year of providing services in accordance with proper accounting practices rather than the amount to be funded from taxation. These practices primarily comprise the Code of Practice on Local Authority Accounting in the United Kingdom 2019/20 supported by International Financial Reporting Standards (IFRS) and statutory guidance issued under section 12 of the 2003 Act. Councils raise taxation to cover expenditure in accordance with regulations, this may be different from the accounting cost. The taxation position is shown in the Movement in Reserves Statement.

	2018/19 Restated*			Note		2019/20	
Gross Expenditure	Gross Income	Net Expenditure /(Income)			Gross Expenditure	Gross Income	Net Expenditure /(Income)
£'000	£'000	£'000			£'000	£'000	£'000
72,198 30,768 27,952 18,713 2,220 45,471 381	(4,922) (19,714) (8,414) (19,144) - (28,634) - (80,828)	67,276 11,054 19,538 (431) 2,220 16,837 381	People Partnership and Performance Place Housing Revenue Account Corporate Services Clackmannanshire and Stirling Integration Joint Board Central Scotland Valuation Joint Board Cost of Services	-	87,503 27,447 33,811 20,830 1,659 47,996 395	(6,231) (21,055) (9,628) (19,715) (30,676)	81,272 6,392 24,183 1,115 1,659 17,320 395
473 11,108 - <b>209,284</b>	(779) (122,707) (204,314)	473 10,329 (122,707) <b>4,970</b>	(Gain)/ loss on sale of Non current assets Financing and Investment Income and Expenditure Taxation and Non-Specific Grant Income (Surplus) or Deficit on Provision of Services	9 10 _	371 9,007 - <b>229,019</b>	(1,036) (128,183) (216,524)	371 7,971 (128,183) <b>12,495</b>
	-	1,947 15,086 <b>17,035</b>	(Surplus) or Deficit on revaluation of non-current assets Impairment (gain)/ loss on non-current asset to the revaluation reserve Remeasurement of the net defined benefit liability / (asset) Other Comprehensive (Income) and Expenditure	25 25 25		_	(58,628) 34,990 (32,927) (56,565)
	- -	22,005	Total Comprehensive (Income) and Expenditure				(44,070)

<sup>\*</sup>For further details, please refer to Note 40 – Prior Period Adjustments

## CLACKMANNANSHIRE COUNCIL ANNUAL ACCOUNTS 2019/20 Movement in Reserves Statement

This statement shows the movement in the year on the different reserves held by the Council, analysed into 'usable reserves' (i.e. those that can be applied to fund expenditure or reduce local taxation) and unusable reserves. The Surplus or (Deficit) on the Provision of Services line shows the true economic cost of providing the Council's services, more details of which are shown in the Comprehensive Income and Expenditure Statement.

This is different from the statutory amounts required to be charged to the General Fund Reserve and the Housing Revenue Account for council tax setting and dwellings rent setting purposes. The Net Increase/Decrease, before Transfers to Earmarked Reserves line, shows the statutory General Fund Balance and Housing Revenue Account Balance, before any discretionary transfers to/ from earmarked reserves, undertaken by the Council.

## CLACKMANNANSHIRE COUNCIL ANNUAL ACCOUNTS 2019/20 Movement in Reserves Statement For the year ended 31 March 2020

		General	Housing	Capital	Insurance	Capital	Total	Unusable	Total
		Fund	Revenue	Receipts	Fund	Grants & Receipts	Usable	Reserves	Reserves
		Reserve	Account	Reserve		Unapplied	Reserves		
						Account			
2019/20	Notes	£'000	£'000	£'000	£'000	£'000	£'000	£'000	£'000
Balance brought forward Movement in Reserves during 2019/20		(8,581)	(3,722)	(3,597)	(1,301)	(2,813)	(20,014)	(98,265)	(118,279)
Total Comprehensive Income and Expenditure		9,521	2,974	-	-	-	12,495	(56,565)	(44,070)
Adjustments between accounting basis & funding basis	7	(10,774)	(3,896)	(465)	-	244	(14,891)	14,891	
Net increase/ decrease before transfers to Earmarked Reserves		(1,253)	(922)	(465)	_	244	(2,396)	(41,674)	(44,070)
Transfers to/from Earmarked Reserves	8	(2,024)	140	1,988	21	(125)	-	-	-
Increase or (decrease) in 2019/20		(3,277)	(782)	1,523	21	119	(2,396)	(41,674)	(44,070)
Balance carried forward		(11,858)	(4,504)	(2,074)	(1,280)	(2,694)	(22,410)	(139,939)	(162,349)
		Camaral	Hamaina	Conital	Incurre	Conital	Tatal	Harrachia	Tatal
		General	Housing	-	Insurance	Capital	Total	Unusable	Total
		General Fund	Housing Revenue	Capital Receipts	Insurance Fund	Capital Grants & Receipts	Total Usable	Unusable Reserves	Total Reserves
			•	-		Grants & Receipts Unapplied			
2018/19 Postatod*	Notae	Fund Reserve	Revenue Account	Receipts Reserve	Fund	Grants & Receipts Unapplied Account	Usable Reserves	Reserves	Reserves
2018/19 Restated*	Notes	Fund	Revenue	Receipts		Grants & Receipts Unapplied	Usable		
Balance brought forward	Notes	Fund Reserve	Revenue Account	Receipts Reserve	Fund	Grants & Receipts Unapplied Account	Usable Reserves	Reserves	Reserves
Balance brought forward Movement in Reserves during 2018/19	Notes	Fund Reserve £'000 (9,714)	Revenue Account £'000 (2,559)	Receipts Reserve	Fund £'000	Grants & Receipts Unapplied Account £'000	Usable Reserves £'000 (20,003)	£'000 (120,281)	£'000 (140,284)
Balance brought forward Movement in Reserves during 2018/19 Total Comprehensive Income and Expenditure		Fund Reserve £'000 (9,714) 4,256	Revenue Account £'000 (2,559) 714	Receipts Reserve £'000 (3,058)	Fund £'000	Grants & Receipts Unapplied Account £'000	Usable Reserves £'000 (20,003) 4,970	£'000 (120,281) 17,035	Reserves £'000
Balance brought forward Movement in Reserves during 2018/19	Notes 7	Fund Reserve £'000 (9,714)	Revenue Account £'000 (2,559)	Receipts Reserve	Fund £'000	Grants & Receipts Unapplied Account £'000	Usable Reserves £'000 (20,003)	£'000 (120,281)	£'000 (140,284)
Balance brought forward Movement in Reserves during 2018/19 Total Comprehensive Income and Expenditure Adjustments between accounting basis & funding basis Net increase/ decrease before transfers to		Fund Reserve £'000 (9,714) 4,256 (2,186)	Revenue Account £'000 (2,559) 714 (2,241)	Receipts Reserve £'000 (3,058)	Fund £'000	Grants & Receipts Unapplied Account £'000	Usable Reserves £'000 (20,003) 4,970 (5,017)	£'000 (120,281) 17,035 5,017	£'000 (140,284) 22,005
Balance brought forward Movement in Reserves during 2018/19 Total Comprehensive Income and Expenditure Adjustments between accounting basis & funding basis Net increase/ decrease before transfers to Earmarked Reserves	7	Fund Reserve £'000 (9,714) 4,256 (2,186) 2,070	Revenue Account £'000 (2,559) 714 (2,241) (1,527)	Receipts Reserve £'000 (3,058)  (963)	£'000 (1,274) - -	Grants & Receipts Unapplied Account £'000 (3,398)	Usable Reserves £'000 (20,003) 4,970 (5,017)	£'000 (120,281) 17,035 5,017 22,052	£'000 (140,284) 22,005

<sup>78</sup> 

\*For further details, please refer to Note 40 – Prior Period Adjustments

## CLACKMANNANSHIRE COUNCIL ANNUAL ACCOUNTS 2019/20 Notes to the Financial Statements Balance Sheet as at 31 March 2020

The Balance sheet shows the value as at the Balance Sheet date of the assets and liabilities recognised by the Council. The net assets of the Council (assets less liabilities) are matched by the reserves held by the Council. Reserves are reported in two categories. The first category of reserves are usable reserves i.e. those reserves that the Council may use to provide services, subject to the need to maintain a prudent level of reserves and any statutory limitations on their use. The second category of reserves is those that the Council is not able to use to provide services. This category of reserves includes reserves that hold unrealised gains and losses (for example the Revaluation Reserve), where amounts would only become available to provide services if the assets are sold; and reserves that hold timing differences shown in the Movement of Reserves Statement line 'Adjustments between accounting basis and funding basis under regulations'.

31 March	9		04.88
2019			31 March
Restated* £'000		Note	2020
	Decreet Diest & Favineses		£'000
358,010	Property, Plant & Equipment	11	373,009
795 5 036	Heritage Assets	12	805
5,026 681	Investment Properties	13 14	8,330 514
9,265	Intangible Assets	15	1,859
9,200	Long-Term Debtors	13	1,009
272 770	Long-Term Debtors	<del>-</del>	204 540
373,778	Non-Current Assets		384,518
505	Investment Properties held for Sale	13	290
-	Assets held for Sale	16	-
440	Inventories	17	451
12,264	Short-Term Debtors	18	12,951
5,000	Short-Term Investments	19	9,406
12,048	Cash and Cash Equivalents	19 _	16,814
30,257	Current Assets		39,912
(24,957)	Short-Term Creditors	20	(21,604)
(835)	Provisions	21	(5)
(2,343)	Short-Term Borrowings	22	(2,723)
(28,135)	Current Liabilities		(24,332)
(21)	Provisions	21	(44)
(96,812)	Long-Term Borrowing	22	(101,328)
(39,765)	Other Long-Term Liabilities	23	(38,465)
(121,023)	Pension Liabilities	36	(97,912)
(257,621)	Long-Term Liabilities		(237,749)
118,279	Net Assets	<u>-</u>	162,349
(20,014)	Usable Reserves		(22,410)
(98,265)	Unusable Reserves	25	(139,939)
(118,279)	Total Reserves	<b>-</b> ~ _	(162,349)
	and refer to Note 40 Prior Period Adjustments	_	(1.02,0.0)

<sup>\*</sup>For further details, please refer to Note 40 – Prior Period Adjustments

The unaudited financial statements were issued on 10 September 2020 and the audited financial statements were authorised for issue on 4 February 2021

Lindsay Sim, Chief Finance Officer 4 February 2021

# Cash Flow Statement For the year ended 31 March 2020

The Cash Flow Statement shows the changes in cash and cash equivalents of the Council during the reporting period. The statement shows how the Council generates and uses cash and cash equivalents by classifying cash flows as operating, investing and financing activities. The amount of net cash flows arising from operating activities is a key indicator of the extent to which the operations of the Council are funded by way of taxation and grant income or from the recipients of services provided by the Council. Investing activities represent the extent of which cash outflows have been made for resources which are intended to contribute to the Council's future service delivery. Cash flows arising from financing activities are useful in predicting claims on future cash flows by providers of capital (i.e. borrowing) to the Council.

2018/19 £'000		Notes	2019/20 £'000
(4,970)	Net (deficit) on the provision of services	CIES	(12,495)
31,246	Adjustments to net deficit on the provision of services for non-cash movements	26b	31,065
(9,959)	Adjustments for items included in the net deficit of the provision of services that are investing & financing activities	26c	(10,508)
16,317	Net cash flows from Operating Activities	•	8,062
(8,176)	Investing Activities	27	(6,975)
(5,952)	Financing Activities	28	3,679
2,189	Net increase (decrease) in cash and cash equivalents	19	4,766
9,859	Cash and Cash equivalents at the beginning of the reporting year	19	12,048
12,048	Cash and Cash equivalents at the end of the reporting year	19	16,814

The Notes present information about the basis of preparation of the Financial Statements and the specific accounting policies used, along with the disclosure of information required by the Code that is not presented elsewhere in the Financial Statements.

Index of N	lotes	Page
Note 1	Accounting Policies	82
Note 2	Changes to Accounting Standards	98
Note 3	Critical Judgements in Applying Accounting Policies	98
Note 4	Assumptions Made about the Future and Other Major Sources of	
	Estimation / Uncertainty	99
Note 5	Events after the Reporting Period	101
Note 6	Expenditure & Funding Analysis	101
Note 7	Adjustments between Accounting Basis and Funding Basis under	
	Regulations	108
Note 8	Transfers to/from Earmarked Reserves	112
Note 9	Financing and Investment Income and Expenditure	113
Note 10	Taxation and Non-Specific Grant Income	113
Note 11	Property, Plant & Equipment	114
Note 12	Heritage Assets	117
Note 13	Investment Properties	119
Note 14	Intangible Assets	120
Note 15	Long-Term Investments	121
Note 16	Assets held for Sale	121
Note 17	Inventories	122
Note 18	Short-Term Debtors	122
Note 19	Short-Term Investments and Cash and Cash Equivalents	122
Note 20	Short-Term Creditors	123
Note 21	Provisions	123
Note 22	Borrowings	125
Note 23	Other Long-Term Liabilities	125
Note 24	Financial Instruments	127
Note 25	Unusable Reserves	130
Note 26	Cash Flow Statement – Operating Activities	134
Note 27	Cash Flow Statement – Investing Activities	135
Note 28	Cash Flow Statement – Financing Activities	135
Note 29	Agency Income and Expenditure	135
Note 30	External Audit Costs	136
Note 31	Related Parties	136
Note 32	Capital Expenditure and Capital Financing	138
Note 33	Leases	138
Note 34	Private Finance Initiative and Similar Contracts	140
Note 35	Pensions Schemes Accounted for as Defined Contribution Schemes	142
Note 36	Defined Benefit Pension Schemes	142
Note 37	Contingent Liabilities	149
Note 38	Nature and Extent of Risks Arising from Financial Instruments	149
Note 39	Trust Funds	153
Note 40	Prior Period Adjustments	153

# Note 1 - Accounting Policies a) General Principles

The Annual Accounts summarises the Council's transactions for the 2019/20 financial year and its position at the year-end of 31 March 2020. The Council is required to prepare an annual Statement of Accounts by the Local Authority Accounts (Scotland) Regulations 2014, which Section 12 of the Local Government in Scotland Act 2003 require to be prepared in accordance with proper accounting practices. These practices primarily comprise the Code of Practice on Local Authority Accounting in the United Kingdom 2019/20 supported by International Financial Reporting Standards (IFRS) and statutory guidance issued under section 12 of the 2003 Act. In line with the code of practice the accounts have been prepared on a going concern basis of accounting.

The accounting convention adopted in the Annual Accounts is principally historical cost, modified by the revaluation of certain categories of non-current assets. The accounting policies have been applied consistently in the current and prior years.

#### b) Accruals of Income and Expenditure

Activity is accounted for in the year that it takes place, not simply when cash payments are made or received. In particular:

- Revenue from contracts with service recipients, whether for the provision of services or the sale of goods, is recognised when the goods or services are transferred to the service recipient in accordance with the performance obligations in the contract;
- Revenue from Council Tax and Non Domestic Rates is recognised when it is probable
  that the economic benefits or service potential associated with the transaction will flow
  to the Council and the amount of revenue can be measured reliably. Revenue is
  measured at the full amount receivable (net of any impairment losses) as they are noncontractual, non-exchange transactions and there can be no difference between the
  delivery and payment dates;
- Supplies are recorded as expenditure when they are consumed where there is a gap between the date supplies are received and their consumption, they are carried as inventories on the Balance Sheet;
- Expenses in relation to services received (including those rendered by employees) are recorded as expenditure when the services are received rather than when payments are made;
- Interest receivable on investments and payable on borrowings is accounted for respectively as income and expenditure on the basis of the effective interest rate for the relevant financial instrument rather than the cash flows fixed or determined by the contract, and
- Where revenue and expenditure have been recognised but cash has not been received or paid, a debtor or creditor for the relevant amount is recorded in the Balance Sheet.
   Where debts may not be settled, the balance of debtors is written down and a charge made to revenue for the income that might not be collected.

#### c) Cash and Cash Equivalents

Cash is represented by cash in hand and deposits with financial institutions repayable without penalty on notice of not more than 24 hours. Cash equivalents are highly liquid investments that mature in three months or less from the date of acquisition and that are readily convertible to known amounts of cash with insignificant risk of change in value.

In the Cash Flow Statement, cash and cash equivalents are shown net of bank overdrafts that are repayable on demand and form an integral part of the Council's cash management.

# d) Prior Period Adjustments, Changes in Accounting Policies and Estimates and Errors

Prior period adjustments may arise as a result of a change in accounting policies or to correct a material error. Changes in accounting estimates are accounted for prospectively, i.e. in the current and future years affected by the change and do not give rise to a prior period adjustment.

Changes in accounting policies are only made when required by proper accounting practices or the change provides more reliable or relevant information about the effect of transactions, other events and conditions on the Council's financial position or financial performance. Where a change is made, it is applied retrospectively by adjusting opening balances and comparative amounts for the prior period as if the new policy had always been applied.

Material errors discovered in prior period figures are corrected retrospectively by amending opening balances and comparative amounts for the prior year.

#### e) Charges to Revenue for Non-Current Assets

Services are debited with the following amounts to record the cost of holding non-current assets during the year:

- depreciation attributable to the assets used by the relevant service;
- revaluation and impairment losses on assets used by the service where there are no accumulated gains in the Revaluation Reserve against which the losses can be written off: and
- amortisation of intangible fixed assets attributable to the service.

The Council is not required to raise council tax to cover depreciation, revaluation and impairment losses or amortisation. However, it is required to make an annual contribution from revenue towards the reduction in its overall borrowing requirement equal to loans fund principal charges. Depreciation, revaluation and impairment losses and amortisation are therefore replaced by loans fund principal charges in the General Fund Balance by way of an adjusting transaction with the Capital Adjustment Account in the Movement in Reserves Statement for the difference between the two

#### f) Employee Benefit's Payable During Employment

Short-term employee benefits such as salaries, wages, overtime and paid annual leave for current employees are recognised as an expense in the year in which employees render service to the Council. An accrual is made for the cost of holiday entitlements or any form of

leave earned by employees but not taken before the year-end and which employees can carry forward into the next financial year.

#### **Termination Benefits**

Termination benefits are amounts payable as a result of a decision by the Council to terminate an officer's employment before the normal retirement date or an officer's decision to accept voluntary redundancy or severance. These benefits are charged on an accruals basis to the appropriate service in the Comprehensive Income and Expenditure Statement when the Council is demonstrably committed to the termination of the employment of an officer or group of officers or making an offer to encourage voluntary redundancy or severance.

Where termination benefits involve the enhancement of pensions, statutory provisions require the General Fund balance to be charged with the amount payable by the Council to the pension fund or pensioner in the year, not the amount calculated according to the relevant accounting standards. In the Movement in Reserves Statement, appropriations are required to and from the Pensions Reserve to remove the notional debits and credits for pensions enhancement termination benefits and replace them with debits for the cash paid to the pension fund and pensioners and any such amounts payable but unpaid at the year-end.

#### **Post Employment Benefits**

Employees of the Council are members of two separate pension schemes:

- The Teachers' Pension Scheme administered by the Scottish Public Pension Agency;
   and
- The Local Government Pensions Scheme administered by Falkirk Council.

Both schemes provided defined benefits to members (retirement lump sums and pensions), earned as employees worked for the Council.

However, the arrangements for the Teachers' Scheme mean that liabilities for these benefits cannot ordinarily be identified specifically to the Council. The scheme is therefore accounted for as a defined contributions scheme and no liability for future payments of benefits is recognised in the Balance Sheet. The Education Service line in the Comprehensive Income and Expenditure Statement is charged with the employer's contributions payable to Teachers' Pensions in the year.

#### The Local Government Pension Scheme

The Local Government Scheme is accounted for as a defined benefits scheme:

The liabilities of the Falkirk Pension Fund attributable to the Council are included in the Balance Sheet on an actuarial basis using the projected unit method – i.e. an assessment of the future payments that will be made in relation to retirement benefits earned to date by employees, based on assumptions about mortality rates, employee turnover rates, etc. and projections of projected earnings for current employees. Liabilities are discounted to their value at current prices, using a discount rate utilised by the actuaries to place a value on the liability.

The assets of the Falkirk Pension Fund attributable to the Council are included in the Balance Sheet at their fair value at current bid prices for securities, estimated fair value for unquoted securities and market price for property.

The change in the net pension's liability is analysed into seven components:

- current service cost the increase in liabilities as a result of years of service earned this year – allocated in the Comprehensive Income and Expenditure Statement to the services for which the employees worked;
- past service cost the increase in liabilities arising from current year decisions whose effect relates to years of service earned in earlier years – debited to the Surplus or Deficit on the Provision of Services in the Comprehensive Income and Expenditure Statement as part of Non Distributed Costs;
- interest cost the expected increase in the present value of liabilities during the year as they move one year closer to being paid – debited to the Financing and Investment Income and Expenditure line in the Comprehensive Income and Expenditure Statement;
- expected return on assets the annual investment return on the fund assets attributable
  to the Council, based on an average of the expected long-term return credited to the
  Financing and Investment Income and Expenditure line in the Comprehensive Income
  and Expenditure Statement;
- gains or losses on settlements and curtailments the result of actions to relieve the Council of liabilities or events that reduce the expected future service or accrual of benefits of employees – debited or credited to the Surplus or Deficit on the Provision of Services in the Comprehensive Income and Expenditure Statement as part of Non Distributed Costs:
- actuarial gains and losses changes in the net pensions liability that arise because events have not coincided with assumptions made at the last actuarial valuation or because the actuaries have updated their assumptions – debited/credited to Other Comprehensive Income and Expenditure; and
- contributions paid to the Falkirk Pension Fund cash paid as employers' contributions
  to the pension fund in settlement of liabilities; not accounted for as an expense.

In relation to retirement benefits, Scottish Government Regulations require the General Fund balance to be charged with the amount payable by the Council to the Pension Fund or directly to pensioners in the year, not the amount calculated according to the relevant accounting standards. In the Movement in Reserves Statement, there are appropriations to and from the Pensions Reserve to remove the notional debits and credits for retirement benefits and replace them with debits for the cash paid to the Pension Fund and pensioners and any such amounts payable but unpaid at the year-end.

#### **Discretionary Benefits**

The Council also has restricted powers to make discretionary awards of retirement benefits in the event of early voluntary severance. Any liabilities estimated to arise as a result of an award to any member of staff (including teachers) are accrued in the year of the decision to make the award and accounted for using the same policies as are applied to the Local Government Pension Scheme.

#### g) Events after the Reporting Period

Events after the Balance Sheet date are those events, both favourable and unfavourable, that occur between the end of the reporting period and the date when the Annual Accounts are authorised for issue. Two types of events can be identified:

- those that provide evidence of conditions that existed at the end of the reporting period the Annual accounts are adjusted to reflect such events; and
- those that are indicative of conditions that arose after the reporting period the Annual Accounts are not adjusted to reflect such events, but where a category of events would have a material effect, disclosure is made in the notes of the nature of the events and their estimated financial effect.

Events taking place after the date of authorisation for issue are not reflected in the Statement of Accounts.

#### h) Financial Instruments

A financial instrument is any contract that gives rise to a financial asset to one entity and a financial liability or equity instrument to another entity.

#### **Financial Liabilities**

Financial liabilities are recognised on the Balance Sheet when the Council becomes a party to the contractual provisions of a financial instrument and are initially measured at fair value. They are subsequently carried at their amortised cost. Annual charges to the Financing and Investment Income and Expenditure line in the Comprehensive Income and Expenditure Statement for interest payable are based on the carrying amount of the liability, multiplied by the effective rate of interest for the instrument. The effective interest rate is the rate that exactly discounts estimated future cash payments over the life of the instrument to the amount at which it was originally recognised.

For most of the borrowings that the Council has, this means that the amount presented in the Balance Sheet is the outstanding principal repayable (plus accrued interest); and interest charged to the Comprehensive Income and Expenditure Statement is the amount payable for the year according to the loan agreement.

Gains and losses on the repurchase or early settlement of borrowing are credited and debited to the Financing and Investment Income and Expenditure line in the Comprehensive Income and Expenditure Statement in the year of repurchase/settlement. However, where repurchase has taken place as part of a restructuring of the loan portfolio that involves the modification or exchange of existing instruments, the premium or discount is respectively deducted from or added to the amortised cost of the new or modified loan and the write-down to the Comprehensive Income and Expenditure Statement is spread over the life of the loan by an adjustment to the effective interest rate.

Where premiums and discounts have been charged to the Comprehensive Income and Expenditure Statement, Scottish Government regulations permit the costs of restructuring to be released to revenue over the period of the replacement loan. The reconciliation of amounts charged to the Comprehensive Income and Expenditure Statement to the net charge required against the General Fund Balance is managed by a transfer to or from the Financial Instruments Adjustment Account in the Movement in Reserves Statement.

#### **Financial Assets**

Financial assets are classified based on a classification and measurement approach that reflects the business model for holding the financial assets and their cashflow characteristics. There are three main classes of financial asset measured at:

- Amortised cost
- Fair value through profit or loss (FVPL), and
- Fair value through other comprehensive income (FVOCI)

The Council's business model is to hold investments to collect contractual cash flows. Financial assets are therefore classified as amortised cost, except for those whose contractual payments are not solely payment of principal and interest (i.e. where the cash flows do not take the form of a basic debt instrument).

The Council does not hold financial assets measured at fair value through profit or loss (FVPL) or financial assets measured fair value through other comprehensive income (FVOCI).

#### **Financial Assets Measured at Amortised Cost**

Financial assets are recognised on the Balance Sheet when the Council becomes a party to the contractual provisions of a financial instrument and are initially measured at fair value. They are subsequently measured at their amortised cost. Annual credits to the Financing and Investment Income and Expenditure line in the Comprehensive Income and Expenditure Statement for interest receivable are based on the carrying amount of the asset multiplied by the effective rate of interest for the instrument. For most of the loans that the Council has made, this means that the amount presented in the Balance Sheet is the outstanding principal receivable (plus accrued interest) and interest credited to the Comprehensive Income and Expenditure Statement is the amount receivable for the year in the loan agreement.

Any gains and losses that arise on the de-recognition of an asset are credited or debited to the Financing and Investment Income and Expenditure line in the Comprehensive Income and Expenditure Statement.

#### **Expected Credit Loss Model**

The Council recognises expected credit losses on all of its financial assets held at amortised cost, either on a 12-month or lifetime basis. The expected credit loss model also applies to lease receivables and contract assets. Only lifetime losses are recognised for Short-Term Debtors held by the Council.

Impairment losses are calculated to reflect the expectation that the future cash flows might not take place because the borrower could default on their obligations. Credit risk plays a crucial part in assessing losses. Where risk has increased significantly since an instrument was initially recognised, losses are assessed on a lifetime basis. Where risk has not increased significantly or remains low, losses are assessed on the basis of 12-month expected losses.

The Council has made loans to Clackmannanshire Regeneration LLP and Coalsnaughton NHT 2012 LLP. The Council also holds share capital in CSBP Clackmannanshire Investments Ltd. Loss allowances for these financial assets are assessed on an individual basis.

#### i) Government Grants and Contributions

Whether paid on account, by instalments or in arrears, government grants and third party contributions and donations are recognised as due to the Council when there is reasonable assurance that:

- the Council will comply with the conditions attached to the payments; and
- the grants or contributions will be received.

Amounts recognised as due to the Council are not credited to the Comprehensive Income and Expenditure Account until conditions attached to the grant or contribution have been satisfied. Conditions are stipulations that specify that the future economic benefits or service potential embodied in the asset in the form of the grant or contribution are required to be consumed by the recipient as specified or future economic benefits or service potential must be returned to the transferor.

Monies advanced as grants and contributions for which conditions have not been satisfied are carried in the Balance Sheet as creditors. When conditions are satisfied, the grant or contribution is credited to the relevant service line (attributable revenue grants and contributions) or Taxation and Non-Specific Grant Income (non-ring-fenced revenue grants and all capital grants) in the Comprehensive Income and Expenditure Statement.

Where capital grants are credited to the Comprehensive Income and Expenditure Statement, they are reversed out of the General Fund Balance in the Movement in Reserves Statement. Where the grant has yet to be used to finance capital expenditure, it is posted to the Capital Grants & Receipts Unapplied reserve. Where it has been applied, it is posted to the Capital Adjustment Account. Amounts in the Capital Grants & Receipts Unapplied reserve are transferred to the Capital Adjustment Account once they have been applied to fund capital expenditure.

#### **Business Improvement Districts**

Two Business Improvement District (BID) schemes apply in Alloa Town Centre and Business Parks respectively within the Council. The schemes are funded by a BID levy paid by non-domestic ratepayers. The Council operates as an agent on behalf of the BID bodies and as a consequence the income and expenditure is not shown in the Comprehensive Income and Expenditure Statement.

#### j) Heritage Assets

Heritage Assets are assets with historical, artistic, scientific, technological, geophysical or environmental qualities that are maintained principally for their contribution to knowledge and culture.

Wherever possible heritage assets are recognised and measured (including the treatment of revaluation gains and losses) in accordance with the Council's accounting policies on property, plant and equipment. Heritage assets are complex and difficult to value and obtain in a cost effect manner. In circumstances where values cannot be obtained, either due to the nature of the assets or the prohibitive cost of obtaining a valuation, the regulations under which these accounts are prepared permit the Council not to recognise the assets on the face of the Balance Sheet. The Council is required however to disclose full details of any assets treated in this manner in a note to the Financial Statements. The Council's collections of heritage assets

are accounted for as follows:

#### **Recognised in Balance Sheet at Valuation**

- Art Collections
- Public Art statues
- Civic Regalia
- Museum Collections (including equipment & ephemera)
- Commemorative Room

#### Not recognised in Balance Sheet

- War Memorials
- Glassworks & Mosaics
- Listed Building

An impairment review of heritage assets is carried out whenever there is evidence of physical deterioration with the carrying value of the asset and any associated reserve being adjusted as necessary. Heritage assets are not subject to depreciation.

#### k) Intangible Assets

Expenditure on non-monetary assets that do not have physical substance but are controlled by the Council as a result of past events (e.g. software licences) is capitalised when it is expected that future economic benefits or service potential will flow from the intangible asset to the Council.

Internally generated assets are capitalised where it is demonstrable that the project is technically feasible and is intended to be completed (with adequate resources being available) and the Council will be able to generate future economic benefits or deliver service potential by being able to sell or use the asset. Expenditure is capitalised where it can be measured reliably as attributable to the asset and restricted to that incurred during the development phase (research expenditure cannot be capitalised).

Expenditure on the development of websites is not capitalised if the website is solely or primarily intended to promote or advertise the Council's goods or services.

Intangible assets are measured initially at cost. Amounts are only revalued where the fair value of the assets held by the Council can be determined by reference to an active market. In practice, no intangible asset held by the Council meets this criterion, and they are therefore carried at cost less amortisation and any provision for impairment. The depreciable amount of an intangible asset is amortised over its useful life to the relevant service line(s) in the Comprehensive Income and Expenditure Statement. An asset is tested for impairment whenever there is an indication that the asset might be impaired – any losses recognised are posted to the relevant service line(s) in the Comprehensive Income and Expenditure Statement. Any gain or loss arising on the disposal or abandonment of an intangible asset is posted to the Other Operating Expenditure line in the Comprehensive Income and Expenditure Statement.

Where expenditure on intangible assets qualifies as capital expenditure for statutory purposes, amortisation, impairment losses and disposal gains and losses are not permitted to have an impact on the General Fund Balance. The gains and losses are therefore reversed out of the

General Fund Balance in the Movement in Reserves Statement and posted to the Capital Adjustment Account and any sale proceeds posted to the Capital Receipts Reserve.

### I) Interests in Companies and Other Entities

The Council has material interests in companies and other entities that have the nature of associates and jointly controlled entities. In the Council's own single-entity accounts, the interests in companies and other entities are recorded as financial assets at cost, less any provision for impairment.

### m) Inventories

Inventories are included in the Balance Sheet at the lower of cost and net realisable value.

#### n) Investment Properties

Investment properties are those that are used solely to earn rentals and/or for capital appreciation. The definition is not met if the property is used in any way to facilitate the delivery of services or production of goods.

Investment properties are measured initially at cost and subsequently at fair value, based on the amount at which the asset could be exchanged between knowledgeable parties at arm's-length. Properties are not depreciated but are revalued annually according to market conditions at the year-end. Gains and losses on revaluation are posted to the Financing and Investment Income and Expenditure line in the Comprehensive Income and Expenditure Statement. The same treatment is applied to gains and losses on disposal.

Rentals received in relation to investment properties are credited to the Financing and Investment Income line and result in a gain for the General Fund Balance. However, revaluation and disposal gains and losses are not permitted by statutory arrangements to have an impact on the General Fund Balance. The gains and losses are therefore reversed out of the General Fund Balance in the Movement in Reserves Statement and posted to the Capital Adjustment Account with any sale proceeds posted to the Capital Receipts Reserve.

#### o) Leases

Leases are classified as finance leases where the terms of the lease transfer substantially all the risks and rewards incidental to ownership of the property, plant or equipment from the lessor to the lessee. All other leases are classified as operating leases.

Where a lease covers both land and buildings, the land and buildings elements are considered separately for classification.

Arrangements that do not have the legal status of a lease but convey a right to use an asset in return for payment are accounted for under this policy where fulfilment of the arrangement is dependent on the use of specific assets.

#### The Council as Lessee

#### **Finance Leases**

Property, plant and equipment held under finance leases is recognised on the Balance Sheet at the commencement of the lease at its fair value measured at the lease's inception (or the

present value of the minimum lease payments, if lower). The asset recognised is matched by a liability for the obligation to pay the lessor. Initial direct costs of the Council are added to the carrying amount of the asset. Premiums paid on entry into a lease are applied to writing down the lease liability. Contingent rents are charged as expenses in the years in which they are incurred.

Lease payments are apportioned between:

- a charge for the acquisition of the interest in the property, plant or equipment applied to write down the lease liability; and
- a finance charge (debited to the Financing and Investment Income and Expenditure line in the Comprehensive Income and Expenditure Statement).

Property, Plant and Equipment recognised under finance leases is accounted for using the policies applied generally to such assets, subject to depreciation being charged over the lease term if this is shorter than the asset's estimated useful life (where ownership of the asset does not transfer to the Council at the end of the lease period).

The Council is not required to raise council tax to cover depreciation or revaluation and impairment losses arising on leased assets. Instead, a prudent annual provision is made from revenue towards the deemed capital investment in accordance with statutory requirements. Depreciation and revaluation and impairment losses are therefore substituted by a revenue contribution in the General Fund Balance, by way of an adjusting transaction with the Capital Adjustment Account in the Movement in Reserves Statement for the difference between the two.

#### **Operating Leases**

Rentals paid under operating leases are charged to the Comprehensive Income and Expenditure Statement as an expense of the services benefitting from use of the leased property, plant or equipment. Charges are made on a straight-line basis over the life of the lease; even if this does not match the pattern of payments (e.g. there is a rent-free period at the commencement of the lease).

#### The Council as Lessor

#### **Finance Leases**

Where the Council grants a finance lease over a property or an item of plant or equipment, the relevant asset is written out of the Balance Sheet as a disposal. At the commencement of the lease, the carrying amount of the asset in the Balance Sheet (whether Property, Plant and Equipment or Assets Held for Sale) is written off to the Other Operating Expenditure line in the Comprehensive Income and Expenditure Statement as part of the gain or loss on disposal. A gain, representing the Council's net investment in the lease, is credited to the same line in the Comprehensive Income and Expenditure Statement also as part of the gain or loss on disposal (i.e. netted off against the carrying value of the asset at the time of disposal), matched by a lease (long-term debtor) asset in the Balance Sheet.

Lease rentals receivable are apportioned between:

- a charge for the acquisition of the interest in the property applied to write down the lease liability (together with any premiums received); and
- finance income (credited to the Financing and Investment Income and Expenditure line in the Comprehensive Income and Expenditure Statement).

The gain credited to the Comprehensive Income and Expenditure Statement on disposal is not permitted by statute to increase the General Fund Balance and will be required to be treated as a capital receipt. Where a premium has been received, this is posted out of the General Fund Balance to the Capital Receipts Reserve in the Movement in Reserves Statement. Where the amount due in relation to the lease asset is to be settled by the payment of rentals in future financial years, this is posted out of the General Fund Balance to the Capital Receipts Reserve in the Movement in Reserves Statement. When the future rentals are received, the element for the capital receipts for the disposal of the asset is used to write down the lease debtor.

The written-off value of disposals is not a charge against council tax, as the cost of non-current assets is fully provided for under separate arrangements for capital financing. Amounts are therefore appropriated to the Capital Adjustment Account from the General Fund Balance in the Movement in Reserves Statement.

#### **Operating Leases**

Where the Council grants an operating lease over a property or an item of plant or equipment, the asset is retained in the Balance Sheet. Rental income is credited to the Other Operating Expenditure line in the Comprehensive Income and Expenditure Statement. Credits are made on a straight-line basis over the life of the lease, even if this does not match the pattern of payments (e.g. there is a premium paid at the commencement of the lease). Initial direct costs incurred in negotiating and arranging the lease are added to the carrying amount of the relevant asset and charged as an expense over the lease term on the same basis as rental income.

#### p) Property, Plant and Equipment

Assets that have physical substance and are held for use in the production or supply of goods or services, for rental to others, or for administrative purposes and that are expected to be used during more than one financial year are classified as Property, Plant and Equipment.

## Recognition

Expenditure on the acquisition, creation or enhancement of Property, Plant and Equipment is capitalised on an accruals basis, provided that it is probable that the future economic benefits or service potential associated with the item will flow to the Council and the cost of the item can be measured reliably. Expenditure that maintains but does not add to an asset's potential to deliver future economic benefits or service potential (i.e. repairs and maintenance) is charged as an expense when it is incurred.

#### Measurement

The Council adopted IFRS13 - Fair Value Measurement, which provides a common definition of fair values, taking into account the characteristics of the assets or liabilities which would be considered by market participants in determining the price of the asset or liability. This standard would apply to all property, plant and equipment assets, however, as the purpose of a local authority acquiring and holding an asset is to deliver services it is the service potential which is the primary concern. On this basis the Code has adapted IAS16 - Property Plant and Equipment and introduced a new definition of current value to require that operational local authority property, plant and equipment assets will continue to be measured for their service potential and not fair value.

Non operational property, plant and equipment (i.e. surplus assets) require to be measured at

the lower of cost and net realisable value.

Assets are initially measured at cost, comprising:

- · the purchase price; and
- costs attributable to bringing the asset to the location and condition necessary for it to be capable of operating in the manner intended by management.

The Council does not capitalise borrowing costs incurred whilst assets are under construction. The cost of assets acquired other than by purchase is deemed to be its fair value, unless the acquisition does not lead to a variation in the cash flows of the Council. In the latter case, the cost of the acquisition is the carrying amount of the asset given up by the Council. Assets are carried in the Balance Sheet using the following measurement bases:

- infrastructure, community assets and assets under construction depreciated historical cost:
- dwellings fair value, determined using the basis of existing use value for social housing (EUV-SH);
- surplus assets lower of cost and net realisable value; and
- all other assets fair value, determined by the amount that would be paid for the asset in its existing use (existing use value EUV).

Where there is no market-based evidence of fair value because of the specialist nature of an asset, depreciated replacement cost (DRC) is used as an estimate of fair value.

Where non-property assets that have short useful lives or low values (or both), depreciated historical cost basis is used as a proxy for fair value.

Non-HRA assets included in the Balance Sheet at fair value are reviewed annually to ensure that their carrying amount is not materially different from their fair value at the year-end. HRA assets are reviewed at least every five years, the last major review being at 1 April 2019. Increases in valuations are matched by credits to the Revaluation Reserve to recognise unrealised gains, or credited to the Comprehensive Income and Expenditure Statement where they arise as a reversal of a revaluation loss previously charged to a service.

Where decreases in value are identified, the revaluation loss is accounted for by:

- where there is a balance of revaluation gains for the asset in the Revaluation Reserve, the carrying amount of the asset is written down against that balance (up to the amount of the accumulated gains); and
- where there is no balance in the Revaluation Reserve or insufficient balance, the carrying amount of the asset is written down against the relevant service line(s) in the Comprehensive Income and Expenditure Statement.

The Revaluation Reserve contains revaluation gains recognised since 1 April 2007 only, the date of its formal implementation. Gains arising before that date have been consolidated into the Capital Adjustment Account.

#### **Impairment**

Assets are assessed at each year-end as to whether there is any indication that an asset may

be impaired. Where indications exist and any possible differences are estimated to be material, the recoverable amount of the asset is estimated and, where this is less than the carrying amount of the asset, an impairment loss is recognised for the shortfall.

Where impairment losses are identified, they are accounted for by:

- where there is a balance of revaluation gains for the asset in the Revaluation Reserve, the carrying amount of the asset is written down against that balance (up to the amount of the accumulated gains); and
- where there is no balance in the Revaluation Reserve or insufficient balance, the carrying amount of the asset is written down against the relevant service line(s) in the Comprehensive Income and Expenditure Statement.

Where an impairment loss is reversed subsequently, the reversal is credited to the relevant service line(s) in the Comprehensive Income and Expenditure Statement, up to the amount of the original loss, adjusted for depreciation that would have been charged if the loss had not been recognised.

#### **Depreciation**

Depreciation is provided for on all Property, Plant and Equipment assets by the systematic allocation of their depreciable amounts over their useful lives. An exception is made for assets without a determinable finite useful life (i.e. freehold land) and assets that are not yet available for use (i.e. assets under construction).

Depreciation is calculated on the following bases:

- dwellings and other buildings straight-line allocation over the useful life of the property as estimated by the valuer (up to 70 years);
- vehicles, plant, furniture and equipment a percentage of the value of each class of assets in the Balance Sheet, as advised by a suitably qualified officer (i.e. up to 15 years);
- infrastructure straight-line allocation over 60 years; and
- depreciation is not charged in year of purchase, but a full year charge is made in year of sale.

Revaluation gains are also depreciated, with an amount equal to the difference between current value depreciation charged on assets and the depreciation that would have been chargeable based on their historical cost being transferred each year from the Revaluation Reserve to the Capital Adjustment Account.

#### Componentisation

Components of Property, Plant & Equipment (PPE) assets do not always have the same useful lives and may depreciate or wear out at different rates throughout their life. It is therefore appropriate to depreciate each significant component separately over its useful life, in order that the Comprehensive Income and Expenditure Statement is fairly charged with the consumption of economic benefits of those assets.

Significant components are deemed to be those whose cost is 25% or more of the total cost of the individual asset. In accordance with the Council's approved policy, an individual asset is considered to be material if its carrying value is 5% or more of the cumulative carrying value (net book value) of the non-land element of PPE and Investment Properties. Any individual

asset below this de-minimis will be disregarded for component accounting on the basis that any adjustment to depreciation charges would not be material.

#### **Disposals**

When it becomes probable that the carrying amount of an asset will be recovered principally through a sale transaction rather than through its continuing use, it is reclassified as an Asset Held for Sale. The asset is revalued immediately before reclassification and then carried at the lower of this amount and fair value less costs to sell. Where there is a subsequent decrease to fair value less costs to sell, the loss is posted to the Other Operating Expenditure line in the Comprehensive Income and Expenditure Statement. Gains in fair value are recognised only up to the amount of any previous losses recognised in the Surplus or Deficit on Provision of Services. Depreciation is not charged on Assets Held for Sale.

If assets no longer meet the criteria to be classified as Assets Held for Sale, they are reclassified back to long- term assets and valued at the lower of their carrying amount before they were classified as held for sale; adjusted for depreciation, amortisation or revaluations that would have been recognised had they not been classified as Held for Sale, and their recoverable amount at the date of the decision not to sell.

Assets that are to be abandoned or scrapped are not reclassified as Assets Held for Sale.

When an asset is disposed of or decommissioned, the carrying amount of the asset in the Balance Sheet (whether Property, Plant and Equipment or Assets Held for Sale) is written off to the Other Operating Expenditure line in the Comprehensive Income and Expenditure Statement as part of the gain or loss on disposal. Receipts from disposals (if any) are credited to the same line in the Comprehensive Income and Expenditure Statement also as part of the gain or loss on disposal (i.e. netted off against the carrying value of the asset at the time of disposal). Any revaluation gains accumulated for the asset in the Revaluation Reserve are transferred to the Capital Adjustment Account.

Amounts received for a disposal are categorised as capital receipts and required to be credited to the Capital Receipts Reserve, and can then only be used for new capital investment or to reduce the Council's underlying need to borrow (the capital financing requirement). Receipts are appropriated to the Reserve from the General Fund Balance in the Movement in Reserves Statement.

The written-off value of disposals is not a charge against council tax, as the cost of fixed assets is fully provided for under separate arrangements for capital financing. Amounts are appropriated to the Capital Adjustment Account from the General Fund Balance in the Movement in Reserves Statement.

#### q) Private Finance Initiative (PFI) and Similar Contracts

PFI and similar contracts are agreements to receive services, where the responsibility for making available the property, plant and equipment needed to provide the services passes to the PFI contractor. As the Council is deemed to control the services that are provided under its PFI schemes and as ownership of the property, plant and equipment will pass to the Council at the end of the contracts for no additional charge, the Council carries the assets used under the contracts on its Balance Sheet as part of Property, Plant and Equipment.

The original recognition of these assets at fair value (based on the cost to purchase the property, plant and equipment) was balanced by the recognition of a liability for amounts due to

the scheme operator to pay for the capital investment. For the Secondary Schools scheme the liability was written down by an initial capital contribution of £16.35m.

Non current assets recognised on the Balance Sheet are revalued and depreciated in the same way as property, plant and equipment owned by the Council.

The amounts payable to the PFI operators each year are analysed into five elements:

- fair value of the services received during the year debited to the relevant service in the Comprehensive Income and Expenditure Statement;
- finance cost an interest charge of 7.59% on the outstanding Balance Sheet liability, debited to the Financing and Investment Income and Expenditure line in the Comprehensive Income and Expenditure Statement;
- contingent rent increases in the amount to be paid for the property arising during the contract, debited to the Financing and Investment Income and Expenditure line in the Comprehensive Income and Expenditure Statement;
- payment towards liability applied to write down the Balance Sheet liability towards the PFI operator (the profile of write-downs is calculated using the same principles as for a finance lease); and
- lifecycle replacement costs proportion of the amounts payable is posted to the Balance Sheet as a prepayment and then recognised as additions to Property, Plant and Equipment when the relevant works are eventually carried out.

#### q) Provisions, Contingent Liabilities and Contingent Assets

#### **Provisions**

Provisions are made where an event has taken place that gives the Council a legal or constructive obligation where it is probable that settlement by a transfer of economic benefits or service potential will be required, and a reliable estimate can be made of the amount of the obligation. For instance, the Council may be involved in a court case that could eventually result in the making of a settlement or the payment of compensation.

Provisions are charged as an expense to the appropriate service line in the Comprehensive Income and Expenditure Statement in the year that the Council becomes aware of the obligation, and measured at the best estimate at the balance sheet date of the expenditure required to settle the obligation, taking into account relevant risks and uncertainties.

When payments are eventually made, they are charged to the provision carried in the Balance Sheet. Estimated settlements are reviewed at the end of each financial year – where it becomes less than probable that a transfer of economic benefits will now be required (or a lower settlement than anticipated is made), the provision is reversed and credited back to the relevant service.

Where some or all of the payment required to settle a provision is expected to be recovered from another party (e.g. from an insurance claim), this is only recognised as income for the relevant service if it is virtually certain that reimbursement will be received if the Council settles the obligation.

#### **Contingent Liabilities**

A contingent liability arises where an event has taken place that gives the Council a possible obligation whose existence will only be confirmed by the occurrence or otherwise of uncertain

future events not wholly within the control of the Council. Contingent liabilities also arise in circumstances where a provision would otherwise be made but either it is not probable that an outflow of resources will be required or the amount of the obligation cannot be measured reliably.

Contingent liabilities are not recognised in the Balance Sheet but disclosed in a note to the Financial Statements.

#### **Contingent Assets**

A contingent asset arises where an event has taken place that gives the Council a possible asset whose existence will only be confirmed by the occurrence or otherwise of uncertain future events not wholly within the control of the Council.

Contingent assets are not recognised in the Balance Sheet but disclosed in a note to the accounts where it is probable that there will be an inflow of economic benefits or service potential.

#### r) Reserves

Reserves are created by appropriating amounts out of the General Fund Balance in the Movement in Reserves Statement. When expenditure to be financed from a reserve is incurred, it is charged to the appropriate service in that year to score against the Surplus or Deficit on the Provision of Services in the Comprehensive Income and Expenditure Statement. The reserve is then appropriated back into the General Fund Balance in the Movement in Reserves Statement so that there is no net charge against council tax for the expenditure.

Certain reserves are kept to manage the accounting processes for non-current assets, financial instruments, retirement & employee benefits and do not represent usable resources for the Council – these reserves are explained in the relevant notes below.

#### s) Revenue Expenditure Funded from Capital under Statute

Expenditure incurred during the year that may be capitalised under statutory but does not result in the creation of a non-current asset has been charged as expenditure to the relevant service in the Comprehensive Income and Expenditure Statement in the year. Where the Council has determined to meet the cost of this expenditure from existing capital resources or by borrowing, a transfer in the Movement in Reserves Statement from the General Fund Balance to the Capital Adjustment Account then reverses out the amounts charged so that there is no impact on the level of council tax.

#### t) VAT

VAT payable is included as an expense only to the extent that it is not recoverable from Her Majesty's Revenue and Customs. VAT receivable is excluded from income.

#### **Note 2 Changes to Accounting Standards**

#### **Accounting Standards Adopted in the Year**

- Amendments to IAS 40 Investment Property: Transfers of Investment Property;
- Annual Improvements to IFRS Standards 2014-2016 Cycle;
- IFRIC 22 Foreign Currency Transactions and Advance Consideration;
- IFRIC 23 Uncertainty Over Income Tax Treatments; and
- Amendments to IFRS 9 Financial Instruments: Prepayment Features with Negative Compensation.

#### **Accounting Standards Issued not yet Adopted**

The Code requires the disclosure of information relating to the impact of an accounting change that will be required by a new standard that has been issued but not yet adopted. The Code requires implementation from 1 April 2020 and there is therefore no impact on the 2019/20 financial statements.

This applies to the adoption of the following new or amended standards within the 2020/21 Code:

- Amendments to IAS 28 Investments in Associates and Joint Ventures: Long-term Interests in Associates and Joint Ventures;
- Annual Improvements to IFRS Standards 2015-2017 Cycle;
- Amendments to IAS 19 Employee Benefits: Plan Amendment, Curtailment or Settlement; and
- IFRS 16 Leases. The Council will adopt this standard with effect from 1 April 2021. Implementation was previously expected to take effect from 1 April 2020 however, CIPFA/LASAAC has agreed to delay implementation in local authorities until 1 April 2021 due to the impact of Covid 19. The Council will continue to review its current lease portfolio in preparation for the new accounting requirements to ensure it is in a position to fully meet them.

#### **Note 3 - Critical Judgements in Applying Accounting Policies**

In applying the accounting policies set out in Note 1, the Council has had to make certain judgements about complex transactions or those involving uncertainty about future events. The critical judgements made in the Financial Statements are:

- There is a high degree of uncertainty about future levels of funding for local government.
  However, the Council has determined that this uncertainty is not yet sufficient to provide
  an indication that the assets of the Council might be impaired as a result of a need to
  close facilities and reduce levels of service provision: and
- The Council is deemed to control the services provided under the PFI agreement for the provision of Secondary School establishments. The accounting policies for PFI schemes have been applied and the assets under the PFI contract are included within Property, Plant and Equipment on the Council's Balance Sheet.

# **Note 4 - Assumptions Made About the Future and Other Major Sources of Estimation Uncertainty**

The Financial Statements contains estimated figures that are based on assumptions made by the Council about the future or that are otherwise uncertain. Estimates are made taking into account historical experience, current trends and other relevant factors. However, because balances cannot be determined with certainty, actual results could be materially different from the assumptions and estimates.

The items in the Council's Balance Sheet at 31 March 2020 for which there is a significant risk of material adjustment in the forthcoming financial year are as follows:

Item

#### Uncertainties

## Effect if actual Results Differ from Assumptions

Property, Plant and Equipment

Assets are depreciated over useful lives that are dependent on assumptions about the level of repairs and maintenance that will be incurred in relation to individual assets. The current economic climate makes it uncertain that the Council will be able to sustain its current spending on repairs and maintenance bringing into doubt the useful lives assigned to assets.

Assets included in the balance sheet at fair value are reviewed on a five yearly cycle. An annual review of significant assets is also carried out to ensure there is no material difference between the carrying amount from their fair value at year end.

The recent Covid 19 pandemic led to the complete closure of the property market in early 2020 and resulted in an initial level of uncertainty for market valuation. Since the market has reopened, these uncertainties have, in the main, been removed except for retail/hospitality sectors and some localized property sectors. These sectors do not affect the Council, and since it is the Council's intention to continue to provide services from its current building asset base, it is assessed that, at the current time, there is no impact on the property valuations used in the accounts.

If the useful life of assets is reduced depreciation increases and the carrying amount of the

assets falls.

It is estimated that the annual depreciation charge for buildings and Council houses would increase by £0.682m and £0.252m respectively for every year that useful lives had to be reduced.

Arrears - Council Tax

At 31 March 2020 the Council had Council Tax debt outstanding of £11.622m. A review of outstanding balances suggested that an allowance for doubtful debts of £9.245m was appropriate resulting in coverage of 80% for doubtful debts. However, in the current economic climate such an allowance might not be sufficient.

If collection rates were to deteriorate and the provision had to be increased, for every 5% increase in the provision then a further contribution of £634k would be required.

## Notes to the Financial Statements Item **Uncertainties**

#### Pensions Liability

**Housing Rent Arrears** 

Estimates of the net liability to pay pensions depends on a number of complex judgements relating to the discount rate used, the rate at which salaries are projected to increase changes in retirement ages, mortality rates and expected returns on pension fund assets. A firm of consulting actuaries is engaged to provide the Council with expert advice about the assumptions

The effects on the net pension liability of changes in individual assumptions can be measured. For instance a 0.5% decrease in the real discount rate would result

in an increase in the pension

Effect if actual Results Differ from Assumptions

liability of 10% equating £40.61m.

to be applied.

At 31 March 2020 the Council had Housing Rent Arrears of £2.074m. A review of outstanding balances suggested that an impairment for irrecoverable rents of £1.938m was appropriate resulting in a coverage of 93% for doubtful debts.

The Council has 100% coverage on all Former Tenant Rent Arrears and those Current Tenant's over £500. If the current position for the others was to increase by 5% then an increased contribution of £0.015m would be required.

#### Note 5 - Events after the Reporting Period

The Audited Financial Statements were authorised for issue by the Chief Finance Officer (Section 95 Officer) on 4 February 2021. Where events taking place before this date provided information about conditions existing at 31 March 2020, the figures in the Financial Statements and Notes have been adjusted in all material respects to reflect the impact of this information. Events taking place after this date are not reflected in the Financial Statements or Notes.

#### Note 6 - Expenditure and Funding Analysis

The Expenditure and Funding Analysis shows how the funding available to the Council for the year, from government grants, council tax and business rates, has been used in providing services in comparison with those resources consumed or earned by the Council in accordance with generally accepted accounting practices. Income and expenditure accounted for under generally accepted accounting practices is presented more fully in the Comprehensive Income and Expenditure Statement on page 76. The Adjustments between Funding and Accounting basis is shown more fully in Note 7 on page 108.

The table below shows the analysis for the management structure of the Council:

Note 6 - Expenditure & Funding Analysis 2018/19 Restated\*

2019/20

Net Expenditure chargeable to GF & HRA balances	Adjustments between Funding & Accounting basis	Net Expenditure in the CI&E statement		Net Expenditure chargeable to GF & HRA	Adjustments between Funding & Accounting basis	Net Expenditure in the CI&ES
£'000	£'000	£'000		£'000	£'000	£'000
60,133	7,144	67,277	People	65,681	15,592	81,273
13,407	(2,353)	11,054	Partnership & Performance	8,190	(1,798)	6,392
16,598	2,940	19,538	Place	16,573	7,608	24,181
(2,764)	2,332	(432)	HRA - Place	(2,122)	3,238	1,116
2,220	-	2,220	Corporate Services Clackmannanshire and Stirling	1,659	-	1,659
16,744	93	16,837	Integration Joint Board Central Scotland Valuation Joint	17,646	(326)	17,320
381	-	381	Board	395	-	395
106,719	10,156	116,875	Cost of Services	108,022	24,314	132,336
(106,176)	(5,729)	(111, <sup>9</sup> 05)	Other Income and Expenditure	(110,197)	(9,644)	(119,841)
543	4,427	4,970	(Surplus)/Deficit	(2,175)	14,670	12,495
		£'000				£'000
		12,273	Opening GF & HRA Balance			12,303
		(543)	Surplus/ (Deficit) in the year Transfer (to)/from other			2,175
		573	statutory reserves			1,884
	_	12,303	Closing GF and HRA Balance			16,362

<sup>\*</sup>For further details, please refer to Note 40 – Prior Period Adjustments

## **Note 6 - Expenditure & Funding Analysis**

The table below shows the adjustments between the net expenditure based on the management reporting structure and the net expenditure that is reported in the Comprehensive Income and Expenditure Statement.

2019/20	Net Change for						
2019/20	Adjustments for Capital Purposes	Pension Adjustments	Other Adjustments	Total Adjustments			
	£'000	£'000	£'000	£'000			
People	12,991	2,747	(146)	15,592			
Partnership & Performance	(3,476)	1,838	(160)	(1,798)			
Place	6,289	1,282	37	7,608			
HRA - Place	2,216	963	59	3,238			
Corporate Services	-	-	-	-			
Clackmannanshire and Stirling Integration Joint Board	(326)	-	-	(326)			
Central Scotland Valuation Joint Board	-	-	-	-			
Cost of Services	17,694	6,830	(210)	24,314			
Other Income and Expenditure	(12,630)	2,986	-	(9,644)			
(Surplus)/Deficit	5,064	9,816	(210)	14,670			

Adjustments for capital purposes include the replacement of depreciation and revaluation losses with repayment of borrowing to the Loans Fund and direct revenue funding of capital expenditure.

Net changes for pensions adjustments relate to the adjustment made for the removal of IAS19 Employee Benefits pension related expenditure and income with the pension contributions.

Other adjustments include the reversal of the value of entitlement to accrued leave and the timing differences for premiums and discounts associated with borrowing within the Loans Fund.

Note 6 - Expenditure & Funding Analysis

2018/19	Adjustments for Capital Purposes	Net Change for Pension Adjustments	Other Adjustments	Total Adjustments
	£'000	£'000	£'000	£'000
People	4,890	1,883	371	7,144
Partnership & Performance	(6,455)	4,313	(211)	(2,353)
Place	2,073	885	(18)	2,940
HRA - Place	1,706	653	(27)	2,332
Corporate Services	-	-	-	-
Clackmannanshire and Stirling Integration Joint Board	93	-	-	93
Central Scotland Valuation Joint Board	-	-	-	-
Cost of Services	2,307	7,734	115	10,156
Other Income and Expenditure	(8,410)	2,681	0	(5,729)
(Surplus)/Deficit	(6,103)	10,415	115	4,427

Adjustments for capital purposes include the replacement of depreciation and revaluation losses with repayment of borrowing to the Loans Fund and direct revenue funding of capital expenditure.

Net changes for pensions adjustments relate to the adjustment made for the removal of IAS19 Employee Benefits pension related expenditure and income with the pension contributions.

Other adjustments include the reversal of the value of entitlement to accrued leave and the timing differences for premiums and discounts associated with borrowing within the Loans Fund.

## **Note 6 - Expenditure & Funding Analysis**

The table below shows the analysis by the type of expenditure:

2018/19 Restated*	2019/20
-------------------	---------

Net Expenditure chargeable to GF & HRA balances	Adjustments between Funding & Accounting basis	Net Expenditure in the CI&E statement		Net Expenditure chargeable to GF & HRA balances	Adjustments between Funding & Accounting basis	Net Expenditure in the CI&E statement
£'000	£'000	£'000		£'000	£'000	£'000
82,024	8,059	90,084	Employee costs	85,935	6,833	92,768
20,736	-	20,736	Other Operating Costs	23,308	-	23,308
54,798	-	54,798	Third Party & Transfer Payments	57,245	-	57,245
-	15,430	15,430	Depreciation	-	28,500	28,500
13,333	(13,333)	-	Capital Financing Costs	11,019	(11,019)	-
(64,172)	-	(64,172)	Income	(69,485)	-	(69,485)
106,719 (106,176)	10,156 (5,729)	116,875 (111,905)	Cost of Services Other Income and Expenditure	108,022 (110,197)	24,314 (9,644)	132,336 (119,841)
543	4,427	4,970	(Surplus)/Deficit	(2,175)	14,670	(12,495)

<sup>\*</sup>For further details, please refer to Note 40 – Prior Period Adjustments

Net

**Note 6 - Expenditure & Funding Analysis** 

The table below shows the analysis by the management structure of the Council and the type of expenditure:

#### 2019/20

	People	Partnership & Performance	Place	HRA - Place	Corporate Services	Clackmannanshire and Stirling Integration Joint Board	Central Scotland Valuation Joint Board	Expenditure chargeable to GF & HRA balances
	£'000	£'000	£'000	£'000	£'000	£'000	£'000	£'000
Employee costs	51,664	7,899	10,589	6,932	1,844	7,007	0	85,935
Other Operating Costs	7,523	649	10,169	2,623	(77)	629	0	21,516
Third Party & Transfer Payments	12,188	16,423	5,334	1,217	(108)	21,796	395	57,245
Capital Financing Costs Income	-	4,197	-	6,822	-	-	-	11,019
Government Grants and Other Contributions	(3,920)	(20,279)	(1,375)	-	-	(11,782)	-	(37,356)
Fees, charges and other service income	(1,480)	(633)	(4,746)	(19,706)	-	(4)	-	(26,569)
Income from recharges for services	(294)	(66)	(3,398)	(10)	-	-	-	(3,768)
Cost of Services	65,681	8,190	16,573	(2,122)	1,659	17,646	395	108,022

**Note 6 - Expenditure & Funding Analysis** 

The table below shows the analysis by the management structure of the Council and the type of expenditure:

#### 2018/19 Restated\*

2010/10110010100	People	Partnership & Performance	Place	HRA - Place	Corporate Services	Clackmannanshire and Stirling Integration Joint Board	Central Scotland Valuation Joint Board	Net Expenditure chargeable to GF & HRA balances
	£'000	£'000	£'000	£'000	£'000	£'000	£'000	£'000
Employee costs	46,973	9,191	9,892	6,719	2,091	7,158	0	82,024
Other Operating Costs	7,002	261	10,203	2,537	235	498	0	20,736
Third Party & Transfer Payments	11,039	16,529	4,877	1,011	(106)	21,067	381	54,798
Capital Financing Costs Income	39	7,141	40	6,113	-	-	-	13,333
Government Grants and Other Contributions Fees, charges	(3,378)	(19,105)	(4,106)	-	-	(11,972)	-	(38,561)
and other service income Income from	-	(110)	-	-	-	-	-	(110)
recharges for services	(1,542)	(500)	(4,308)	(19,144)	-	(7)	-	(25,501)
Cost of Services	60,133	13,407	16,598	(2,764)	2,220	16,744	381	106,719

<sup>\*</sup>For further details, please refer to Note 40 – Prior Period Adjustments

## CLACKMANNANSHIRE COUNCIL ANNUAL ACCOUNTS 2019/20

#### Notes to the Financial Statements

## Note 7 – Adjustments between Accounting Basis and Funding Basis under Regulations

This note details the adjustments that are made to the Total Comprehensive Income and Expenditure recognised by the Council in the year in accordance with proper accounting practice to the resources that are specified by statutory provisions as being available to the Council to meet future capital and revenue expenditure.

The following sets out a description of the reserves that the adjustments are made against:

#### **General Fund Balance**

The General Fund is the statutory fund into which all the receipts of a Council are required to be paid and out of which all liabilities of the Council are to be met, except to the extent that statutory rules might provide otherwise. These rules can also specify the financial year in which liabilities and payments should impact on the General Fund Balance, which is not necessarily in accordance with proper accounting practice. The General Fund Balance therefore summarises the resources that the Council is statutorily empowered to spend on its services or on capital investment (or the deficit of resources that the Council is required to recover) at the end of the financial year. The balance is not available to be applied to funding HRA services.

#### **Housing Revenue Account Balance**

The Housing Revenue Account Balance reflects the statutory obligation to maintain a revenue account for local authority Council housing provision. It contains the balance of income and expenditure that is available to fund future expenditure in connection with the Council's landlord function or (where in deficit) that is required to be recovered from tenants in future years.

#### **Capital Receipts Reserve**

The Capital Receipts Reserve holds the proceeds from the disposal of land or other assets, which are restricted by statute from being used other than to fund new capital expenditure, or certain types of revenue expenditure including; to finance historical capital expenditure, or fund severance costs. The balance on the reserve shows the resources that have yet to be applied for these purposes at the year-end.

#### **Capital Grants & Receipts Unapplied Account**

The Capital Grants & Receipts Unapplied Account holds the grants and contributions received towards capital projects for which the Council has met the conditions that would otherwise require repayment of the monies but which have yet to be applied to meet expenditure. The balance is restricted by grant terms as to the capital expenditure against which it can be applied and/or the financial year in which this can take place. It also holds Capital Receipts which have been earmarked fund Council transformation projects in line with the statutory provision of Local Government Finance Circular 4/2019.

#### **Insurance Fund**

The purpose of the Insurance Fund is to provide an element of self-insurance and protect the Council against future claims. Council services contribute to the fund, which meets the cost of fire damage; public liability; employee liability; vehicle fleet and various other claims. The Council holds insurance cover to meet any large claims, the premium for which is charged to the Insurance Fund.

## CLACKMANNANSHIRE COUNCIL ANNUAL ACCOUNTS 2019/20

## Notes to the Financial Statements

Note 7 – Adjustments between Accounting Basis and Funding Basis under Regulations

2019/20	General	Housing	Usable Capital	Reserves Capital		Movement
	Fund	Revenue	Receipts	Grants & Receipts	Insurance	in Unusable
	Balance	Account	Reserve	Unapplied	Fund	Reserves
	£'000	£'000	£'000	£'000	£'000	£'000
Adjustments primarily involving the Capital Adjustment account:						
Reversal of items debited or credited to the CIES						
Charges for depreciation and impairment of non-current assets	(10,070)	(4,563)	_	_	_	14,633
Revaluation losses on property, plant and equipment	(9,239)	(4,439)	_	_	_	13,678
Movements in the fair value of investment assets	3,022	(48)	_	_	_	(2,974)
Amortisation of intangible assets	(189)	· ,	_	_	_	189
Capital grants and contributions applied	8,938	356	_	_	_	(9,294)
Revenue Expenditure Funded from Capital under Statute	_	_	_	_	_	-
Non-current assets written off on disposal/ sale as part of gain/ (loss) on disposal						
To the Comprehensive Income and Expenditure Statement	(222)	(631)	_	_	_	853
Insertion of items not debited or credited to the CIES						
Statutory provision for the financing of capital investment	4,021	610	_	_	_	(4,631)
Capital expenditure charged against the General Fund and HRA Balances	_	6,176	_	_	_	(6,176)
Adjustments primarily involving the Capital Grants & Receipts Unapplied account						
Capital Grants and contribution unapplied credited to the CIES	732	-	-	(732)	-	-
Application of Grants to Capital Financing	_	_	_	976	_	(976)
Adjustments primarily involving the Capital Receipts Reserve						
Transfer of cash sale proceeds as part of the Gain/ (loss) on disposal to the CIES	465	16	(481)	-	-	-
Use of the Capital Receipts Reserve to finance new capital expenditure	_	_	16	_	_	(16)
Adjustments primarily involving the Financial Instruments Adjustments Account						
difference between finance costs charged to the CIES & statutory requirements	212	_	_	_	_	(212)
Adjustments involving Pension Reserve						
Reversal of items relating to post employment benefits						
debited or credited to the Provision of Services in the CIES (see Note 42)	(17,779)	(2,285)	-	-	-	20,064
Employer's pensions contributions and direct payments to pensioner in year	9,277	971	_	_	_	(10,248)
Adjustment involving the Accumulating Compensated Absences Adjustment Account						
	FO	(EO)				A
Difference between officer remuneration charges to the CIES & statutory requirements	58	(59)	- (ACE)	- 044		1 44 004
Total Adjustments	(10,774)	(3,896)	(465)	244	-	14,891

Heahla Rosarvas

Note 7 – Adjustments between Accounting Basis and Funding Basis under Regulations 2018/19 Restated\*

2018/19 Restated*	Usable Reserves						
	General	Housing	Capital	Capital		Movement	
	Fund	Revenue	Receipts	Grants & Receipts	Insurance	in Unusable	
	Balance	Account	Reserve	Unapplied	Fund	Reserves	
	£'000	£'000	£'000	£'000	£'000	£'000	
Adjustments primarily involving the Capital Adjustment account:							
Reversal of items debited or credited to the CIES							
Charges for depreciation and impairment of non-current assets	(7,436)	(7,819)	_	-	_	15,255	
Movements in the fair value of investment assets	387	-	_	-	_	(387)	
Amortisation of intangible assets	(174)	_	_	-	_	` 17 <b>4</b>	
Capital grants and contributions applied	6,847	578	-	_	_	(7,425)	
Revenue Expenditure Funded from Capital under Statute	-	-	-	-	-	-	
Amounts of non-current assets written off on disposal/ sale as part of gain/ (loss) on							
disposal to the Comprehensive Income and Expenditure Statement	(1,689)	(247)	-	_	-	1,936	
Insertion of items not debited or credited to the CIES	, ,						
Statutory provision for the financing of capital investment	6,930	1,517	-	-	-	(8,447)	
Capital expenditure charged against the General Fund and HRA Balances	79	4,596	-	-	-	(4,675)	
Adjustments primarily involving the Capital Grants & Receipts Unapplied account							
Capital Grants and contribution unapplied credited to the CIES	1,071	-	-	(1,071)	-	-	
Application of Grants to Capital Financing	-	-	-	-	_	-	
Adjustments primarily involving the Capital Receipts Reserve							
Transfer of cash sale proceeds as part of the Gain/ (loss) on disposal to the CIES	1,427	36	(963)	(500)	_	-	
Use of the Capital Receipts Reserve to finance new capital expenditure	-	-	0	1,944	-	(1,944)	
Adjustments primarily involving the Financial Instruments Adjustments Account							
difference between finance costs charged to the CIES & statutory requirements	211	-	-	-	-	(211)	
Adjustments involving Pension Reserve							
Reversal of items relating to post employment benefits							
debited or credited to the Provision of Services in the CIES (see Note 42)	(22,279)	1,663	-	-	-	20,616	
Employer's pensions contributions and direct payments to pensioner in year	12,793	(2,592)	-	-	-	(10,201)	
Adjustment involving the Accumulating Compensated Absences Adjustment							
Account							
Difference between officer remuneration charges to the CIES & statutory requirements	(353)	27			_	326	
Total Adjustments	(2,186)	(2,241)	(963)	373	-	5,017	

<sup>\*</sup>For further details, please refer to Note 40 – Prior Period Adjustments

#### Note 8 - Transfers to/from Earmarked Reserves

This note sets out the amounts set aside from the General Fund and HRA balances in earmarked reserves to provide financing for the future expenditure plans and the amounts posted back from earmarked reserves to meet General Fund and HRA Expenditure.

Capital

2019/20	General Fund Balance	Housing Revenue Account	Capital Receipts Reserve	Insurance Fund	Grants & Receipts Unapplied Account
	£'000	£'000	£'000	£'000	£'000
Net Transfer to Insurance Fund from General Fund	(21)	-	-	21	_
Transfer from Capital Receipts Reserves to fund Voluntary Severance	(87)	-	87	-	-
Consideration from HRA for transfer of Assets	-	140	(140)	-	-
Transfer from Capital Receipts Reserves to fund Revenue Expenditure	(2,041)	-	2,041	-	-
Transfer from Capital Grants and Receipts Unapplied Account to fund Revenue Expenditure	(25)	-	-	-	25
Transfer to Capital Grants and Receipts Unapplied Account	150	-	-	-	(150)
	(2,024)	140	1,988	21	(125)

General Fund Balance	Housing Revenue Account	Capital Receipts Reserve	Insurance Fund	Grants & Receipts Unapplied Account
£'000	£'000	£'000	£'000	£'000
27	-	-	(27)	-
(212)	-	-	-	212
(83)	-	83	-	-
-	364	(364)	-	-
(669)	-	669	-	-
	-	36	-	
(937)	364	424	(27)	212
	Fund Balance  £'000 27 (212) (83) - (669)	Fund Revenue Balance Account  £'000 £'000 27 - (212) - (83) - 364 (669) -	Fund Balance         Revenue Account         Receipts Reserve           £'000         £'000         £'000           27         -         -           (212)         -         -           (83)         -         83           -         364         (364)           (669)         -         669           -         36         36	Fund Balance         Revenue Account         Receipts Reserve         Insurance Fund           £'000         £'000         £'000         £'000           27         -         -         (27)           (212)         -         -         -           (83)         -         83         -           -         364         (364)         -           (669)         -         669         -           -         36         -         -

## CLACKMANNANSHIRE COUNCIL ANNUAL ACCOUNTS 2019/20

#### Notes to the Financial Statements

#### Note 9 - Financing and Investment Income and Expenditure

This note provides detail regarding the Financing and Investment Income and Expenditure line within the Comprehensive Income and Expenditure Statement.

	Notes	2018/19 Restated*	2019/20 £'000
		£'000	£ 000
Interest payable and similar charges		8,814	8,940
Net Interest on the Net Defined Benefit Liability		2,681	2,986
Interest receivable and similar income		(647)	(851)
Changes in the carrying value Market loans		(7)	(7)
Revaluation of Investment Property	7	(387)	(2,974)
Rental Income from Investments		(125)	(123)
		10,329	7,971

<sup>\*</sup>For further details, please refer to Note 40 – Prior Period Adjustments

#### Note 10 - Taxation and Non-Specific Grant Income

This note provides detail regarding the Taxation and Non-Specific Grant Income line within the Comprehensive Income and Expenditure Statement.

2018/19	2019/20
£'000	£'000
21,313	22,804
3,626	3,536
15,326	17,315
73,946	74,502
8,496	10,026
122,707	128,183
	£'000 21,313 3,626 15,326 73,946 8,496

#### **Net Cost of Services within the Comprehensive Income and expenditure Account**

The Council credited the following grants, contributions and donations to the Comprehensive Income and Expenditure Statement in 2019/20.

	2018/19 £'000	2019/20 £'000	
Credited to Services			
DWP grant for Benefits	14,462	14,017	
Criminal Justice	1,318	1,285	
Other revenue grants (including EMA and Home Insulation)	6,279	4,294	
Other Capital Grants & Contributions	37	-	
Total	22,096	19,596	-

**Note 11 – Property, Plant & Equipment (PPE)** 

#### **Valuations**

Assets at valuation are included in the Balance Sheet at their current asset value as at 1 April 2019 and as amended by annual revaluation and subsequent additions and disposals. The Council appointed the J&E Shepherd Chartered Surveyors to conduct its five-yearly valuation of assets during 2019/20, carried out by Ian Hannon, MRICS, Managing Partner. The basis for valuation is set out in the Statement of Accounting Policies.

Council Dwellings £'000	Other Land and Buildings £'000	Vehicles, Plant & Equipment £'000	Infrastructure Assets £'000	Assets under Construction £'000	Surplus Assets £'000	Total Property, Plant & Equip £'000	Concession Assets Included in PPE £'000
154,614	187,365	20,991	61,413	12,641	1,240	438,264	94,621
6,489	4,706	1,679	3,289	4,454	30	20,647	31
(31.030)	(12.056)	_	(1)	_	(553)	(43 640)	
(31,000)	(12,000)		(1)		(555)	(40,040)	
(679)	(55)	(1,085)	-	-	(4)	(1,823)	(11,971)
	(400)				(40)	(4.40)	
-	(106)	-	-	-	(13)	(119)	-
(00)	45.040			(45.040)	(000)	(400)	
(60)	15,842	-	_	(15,642)	(339)	(199)	-
129,334	195,696	21,585	64,701	1,453	361	413,130	82,681
_	Dwellings £'000 154,614 6,489 (31,030) (679)	Council Dwellings £'000         Land and Buildings £'000           154,614 6,489         187,365 4,706           (31,030)         (12,056)           (679)         (55)           -         (106)           (60)         15,842	Council Dwellings £'000         Land and Buildings £'000         Plant & Equipment £'000           154,614         187,365         20,991           6,489         4,706         1,679           (31,030)         (12,056)         -           (679)         (55)         (1,085)           -         (106)         -           (60)         15,842         -	Council Dwellings £'000         Land and Buildings £'000         Plant & Equipment £'000         Infrastructure Assets £'000           154,614         187,365         20,991         61,413           6,489         4,706         1,679         3,289           (31,030)         (12,056)         -         (1)           (679)         (55)         (1,085)         -           -         (106)         -         -           (60)         15,842         -         -	Council Dwellings £'000         Land and Buildings £'000         Plant & Equipment £'000         Infrastructure Assets £'000         Assets under Construction £'000           154,614         187,365         20,991         61,413         12,641           6,489         4,706         1,679         3,289         4,454           (31,030)         (12,056)         -         (1)         -           (679)         (55)         (1,085)         -         -           -         (106)         -         -         -           (60)         15,842         -         -         (15,642)	Council Dwellings £'000         Land and Buildings £'000         Plant & Equipment £'000         Infrastructure Assets £'000         Assets under £'000         Surplus Assets £'000           154,614         187,365         20,991         61,413         12,641         1,240           6,489         4,706         1,679         3,289         4,454         30           (31,030)         (12,056)         -         (1)         -         (553)           (679)         (55)         (1,085)         -         -         (4)           -         (106)         -         -         (15,642)         (339)	Council Dwellings £'000         Uehicles, Plant & Equipment £'000         Infrastructure Assets £'000         Assets under £'000         Surplus £'000         Property, Plant & Equip £'000           154,614         187,365         20,991         61,413         12,641         1,240         438,264           6,489         4,706         1,679         3,289         4,454         30         20,647           (31,030)         (12,056)         -         (1)         -         (553)         (43,640)           (679)         (55)         (1,085)         -         -         -         (4)         (1,823)           -         (106)         -         -         -         (13)         (119)           (60)         15,842         -         -         (15,642)         (339)         (199)

Note 11 – Property, Plant & Equipment (PPE)

Depreciation charge	Council Dwellings £'000	Other Land and Buildings £'000	Vehicles, Plant & Equipment £'000	Infrastructure Assets £'000	Assets under Construction £'000	Surplus Assets £'000	Total Property, Plant & Equip £'000	Concession Assets included in PPE £'000
At 1 April 2019	33,281	21,597	15,568	9,682	_	126	80,254	9,743
Depreciation charge	4,499	7,761	1,329	1,039	-	-	14,628	2,907
Depreciation written out on revaluations recognised in the Revaluation Reserve	(32,969)	(20,537)	-	-	-	(85)	(53,591)	(9,742)
De-recognition – Disposals	(49)	-	(1,078)	-	-	-	(1,127)	-
Other movements in depreciation and impairment	-	(3)	-	-	-	(40)	(43)	-
At 31 March 2020	4,762	8,818	15,819	10,721	-	1	40,121	2,908
Net Book Value: At 31 March 2020	124,572	186,878	5,766	53,980	1,453	360	373,009	79,773

Movements in 2018/19	Council Dwellings	Other Land and Buildings	Vehicles, Plant & Equipment	Infrastructure Assets	Assets under Construction	Surplus Assets	Total Property, Plant & Equip	Concession Assets included in PPE
movements in 2016/16	£'000	£'000	£'000	£'000	£'000	£'000	£'000	£'000
Cost or Valuation								
At 1 April 2018	149,790	188,752	20,264	57,873	3,625	123	420,426	94,621
Additions	5,183	3,390	1,500	3,540	9,016	-	22,630	-
Revaluation increases/(decreases) recognised in the Revaluation Reserve	36	(533)	-	-	-	69	(428)	-
De-recognition – Disposals	(395)	(195)	(773)	_	-	-	(1,363)	_
Assets reclassified (to)/from Investment Assets	-	(2,976)	-	-	-	130	(2,846)	-
Other Movements in Cost or Valuation	-	(1,073)	-	-	-	918	(155)	-
At 31 March 2019	154,614	187,365	20,991	61,413	12,641	1,240	438,264	94,621
Depreciation charge At 1 April 2018 Depreciation charge Recognised in the	25,716 7,713	17,227 5,214	14,911 1,348	8,704 978	- -	7 -	66,565 15,253	7,794 1,949
Revaluation Reserve	-	(124)	-	-	-	(86)	(210)	-
De-recognition – Disposals	(148)	(3)	(691)	-	-	-	(842)	-
Other movements in depreciation and impairmen	-	(717)	-	-	-	205	(512)	-
At 31 March 2019 Net Book Value:	33,281	21,597	15,568	9,682	-	126	80,254	9,743
At 31 March 2019	121,333	165,768	5,423	51,731	12,641	1,114	358,010	84,878

#### **Capital Commitments**

At 31 March 2020 the Council has entered into a number of contracts for the construction or enhancement of Property, Plant and Equipment in 2019/20 and future years budgeted to cost £25.7m. Similar commitments at 31 March 2019 were £26.1m. The major commitments are as follows:

		£′m
•	HRA Council Housing Window Replacement	3.6
•	HRA Council Housing Roof & Render	1.8
•	HRA Council Housing Safe Electrical Testing	1.5
•	HRA Council Housing Brickwork	1.0
•	Kilncraigs BPRA	4.9
•	Park Primary School and Nursery	2.6
•	Roads & Transportation	2.9

#### **Note 12 Heritage Assets**

Reconciliation of the Carrying Value of Heritage Assets Held by the Council

	Art Collection	Public Art - Statues, Glassworks and Mosaics	Industrial Equipment & Other items	Total Assets
	£'000	£'000	£'000	£'000
Cost or Valuation At 1 April 2019 Revaluation	115	500 10	180	795 10
31 March 2020	115	510	180	805
Cost or Valuation At 1 April 2018 Disposals	115	500 -	220 (40)	835 (40)
31 March 2019	115	500	180	795

#### **Art Collection**

The Council has obtained valuations for the collection of paintings by means of their insurance valuations. These insurance valuations are based on a current estimation of market value and are reviewed annually to ensure the adequacy of insurance provision and current valuation. The collection of paintings is reported in the Balance Sheet at Insured value.

The collection is relatively static and acquisitions and donations are rare. When they do occur acquisitions are initially recognised at cost and donations are recognised at valuation ascertained by Museum & Heritage Officer.

#### Public Art - Statues

The Council owns several statues most of which were commissioned as part of 'Imagine Alloa' a programme targeting the regeneration of town and village centres across the county. Collectively these statues constitute the 'Public Art Trail'. The Council has obtained valuations for the collection of statues by means of their insurance valuations. These insurance valuations are reviewed annually to ensure adequacy of insurance provision. The collection of statues is reported in the Balance Sheet at Insured value

#### **Public Art - Glassworks and Mosaics**

The Council commissioned several glass and mosaic pieces for installation at several key buildings in the county and has obtained valuations for these by means of their insurance valuations. These insurance valuations are reviewed annually to ensure adequacy of insurance provision. The commissions of glassworks/mosaics are reported in the Balance Sheet at Insured Value.

## **Industrial Equipment and Ephemera**

The Council owns several collections of artefacts relating to the mining, brewing, distilling, pottery, glassmaking and textile industries, all of which have been historically significant within the County. The larger pieces for which the Council has obtained an insurance valuation are reported on the Balance Sheet at valuation.

Items/collections within this category for which a valuation has previously been obtained are:

- Harviestoun Silver Soup Tureen
- Robert Millar Long Case Clock
- Paton & Baldwins Model
- Alloa Pottery Collection
- Arnsbrae Candelabra
- Collection of Civil Regalia

#### **Revaluation of Heritage Assets**

As part of the five yearly valuation of assets, as mentioned in Note 11, the Commemoration Room within the residential development at Menstrie Castle has been written on the Balance Sheet and is now included within the carrying value of Heritage Assets held by the Council.

#### **Assets excluded from Heritage Assets**

The Council has a number of assets that may be regarded as Heritage Assets, but which have not been included in the Balance Sheet since the Council considered that obtaining valuations would involve disproportionate cost or reliable cost or valuation information cannot be obtained for these items. This is because of the diverse nature of assets held, the number of assets held, and the lack of comparable market values. The Code therefore permits such assets to be excluded from the Balance Sheet. Within this category the Council owns and maintains 12 War Memorials throughout the County, Glassworks and mosaic pieces installed

at buildings in the County. The Council also owns the Tolbooth in Clackmannan which is a listed building and classed as a heritage assets but is not within the carrying value of Heritage Assets held on the Balance Sheet.

#### **Note 13 – Investment Properties**

The following table summarises the movement in the fair value of investment properties in the year:

#### **Investment Properties (Non Current Assets)**

	2018/19 Restated	2019/20
	CIOOO	
Dalamas 4 April	£'000	£'000
Balance 1 April	3,786	5,026
Additions	10	-
Net gains/(losses)from fair value adjustments	(1,825)	3,191
Transfers to/from:		
PPE	2,846	116
Assets held for sale	233	_
Depreciation	(24)	(3)
Balance 31 March	5,026	8,330
*For further details, please refer to Note 40 – Prior Period Adjustments		
Investment Properties Held for Sale (Current Assets)		
(	2018/19	2019/20
	£'000	£'000
Balance 1 April	1,565	506
Additions	1,000	-
Disposals	(827)	
Net Gains/(losses) from fair value adjustments	(021)	(216)
Transfers from Investment Properties	(222)	(210)
·	(233)	200
Balance 31 March	505	290
Total Investment Properties	5,531	8.620

There are no restrictions on the Council's ability to realise the value inherent in its investment property or on the Council's right to the remittance of income and the proceeds of disposal. The Council has no contractual obligations to purchase, construct or develop investment property or repairs, maintenance or enhancement. The only direct operating expenses for the period relates to professional fees incurred in marketing Greenfield House.

The items of income and expense, in respect of Investment Property leased out as operating leases, have been accounted for in the Comprehensive Income and Expenditure Statement.

	2018/19	2019/20
	£'000	£'000
Rental income from investment property	(188)	(178)

Direct operating expenses arising from investment property

63	55
(125)	(123)

#### Note 14 - Intangible Assets

The Council accounts for its software as intangible assets, to the extent that the software is not an integral part of a particular IT system and accounted for as part of the hardware item of Property, Plant and Equipment.

All software is given a finite useful life, based on assessments of the period that the software is expected to be of use to the Council. The useful lives assigned to the major software suites used by the Council are all five years.

The carrying amount of intangible assets is amortised on a straight-line basis. The amortisation of £189k charged to revenue in 2019/20 was charged to the IT cost centre and then absorbed as an overhead across all the service headings in the Net Cost of Services within the Comprehensive Income and Expenditure Statement. It is not possible to quantify exactly how much of the amortisation is attributable to each service heading.

The movement in Intangible Asset balances during the year is as follows:

	2018/19 £'000	2019/20 £'000
Carrying Value		
1 April	1,769	1,074
Additions	74	21
Disposals Gross Cost	(769)	-
	1,074	1,095
Amortisation		
1 April	(988)	(393)
Disposal accumulated amortisation	769	-
Amortisation for the year	(174)	(188)
	(393)	(581)
Carrying Value 31 March	681	514

#### Note 15 – Long-Term Investments

This note provides detail of the Long-Term Investments held on the Balance Sheet. Further information on Clackmannanshire Regeneration LLP and Coalsnaughton 2012 NHT LLP can be found in the Group Financial Statements on page 165.

	2018/19 Restated* £'000	2019/20 £'000
CSBP Clackmannanshire Investments Ltd (at cost)	1	_
Clackmannanshire Regeneration LLP	4,906	_
Coalsnaughton 2012 NHT LLP	4,358	1,859
	9,265	1,859

<sup>\*</sup>For further details, please refer to Note 40 – Prior Period Adjustments

#### Note 16 - Assets Held for Sale

This note provides detail of the Assets Held for Sale on the Balance Sheet. An asset is required to fulfil certain criteria in order to be classified in this category. These criteria are detailed in the Accounting Policies.

	Notes	2018/19 £'000	2019/20 £'000
- · · · · · · · · · · · ·			2.000
Balance Outstanding at start of year		400	-
Impairment Losses		-	-
Assets reclassified (to)/from Other Land & Buildings	11	155	-
Assets reclassified (to)/from Surplus Assets	11	-	197
Assets reclassified (to)/from Investment Properties	13	-	-
Assets sold		(617)	(197)
Derecognition - Disposals		, ,	(40)
Other movements in depreciation and impairment			40
Depreciation on reclassification		(56)	-
Additions		6	-
Balance outstanding at year-end	_	-	-

#### Note 17 - Inventories

This note provides detail of the major inventories that are held by the Council Departments in order for them to carry out their responsibilities.

	<b>Building Works</b>		Iding Works Roads		Vehicle Maintenance		Other		Total	
	2018/19 £'000	2019/20 £'000	2018/19 £'000	2019/20 £'000	2018/19 £'000	2019/20 £'000	2018/19 £'000	2019/20 £'000	2018/19 £'000	2019/20 £'000
1 April	195	165	67	79	39	64	84	132	385	440
Purchased Expenses	721	825	273	180	487	438	1,018	1,093	2,499	2,536
in the year	(751)	(820)	(261)	(143)	(462)	(449)	(970)	(1,113)	(2,444)	(2,525)
31 March	165	170	79	116	64	53	132	112	440	451

#### Note 18 - Short-Term Debtors

This note provides detail of the Short-Term Debtors line in the Balance Sheet. A Short-Term Debtor represents money that is owed to the Council which is expected to be received in less than a year.

The Debtors balance at the year end is made up as follows:	2018/19 £'000	2019/20 £'000
Central Government Bodies Other Local Authorities	4,907 677	4,827 591
NHS Bodies	1,197	786
Other entities and individuals	5,483	6,747
Total	12,264	12,951

#### Note 19 – Short-Term Investments and Cash and Cash Equivalents

This note provides detail of the Short Term Investments and Cash and Cash Equivalents in the Balance Sheet on page 79.

	2018/19 Restated*	2019/20
	£'000	£'000
Short-Term Investments		
Coalsnaughton NHP 2012 LLP	-	2,499
CSBP Clackmannanshire Investments Ltd (at cost)	-	1
Clackmannanshire Regeneration LLP	-	4,906
Cash deposit with banks	5,000	2,000
	5,000	9,406
Cash and Cash Equivalents		
Cash held by the Council	28	32
Bank current accounts	12,020	16,782
Total Cash and Cash Equivalents	12,048	16,814
TOTAL	17,048	26,220

<sup>\*</sup>For further details, please refer to Note 40 – Prior Period Adjustments

In December 2011 the Council agreed to lend £4.906m to Clackmannanshire Regeneration LLP, a company established to develop the new Council offices in Kilncraigs under the Business Premises Renovation Allowance (BPRA) scheme. This sum has been invested in the company for eight years in accordance with the development agreement and earns interest at the prevailing Public Works Loan Board rate. The investment is due to be repaid during 2020/21.

CSBP Clackmannanshire Investments Ltd has been transferred from Long Term investments as this investment is due to be repaid during 2020/21.

#### Note 20 - Short-Term Creditors

This note provides detail of the Short-Term Creditors line in the Balance Sheet. A Short-Term Creditor represents money that is owed by the Council and which is expected to be paid in less than a year.

The Creditors balance at the year end is made up as follows:

	2018/19 £'000	2019/20 £'000
Central government bodies	2,597	2,617
Other local authorities	2,919	2,323
NHS bodies	286	1,502
Public corporations and trading funds	282	282
Other entities and individuals	18,873	14,880
Total	24,957	21,604

#### Note 21 - Provisions

2019/20	Opening Balance At 1 April	Additional provision made in 2019/20	Reduction In Provision	Amounts used in 2019/20	Balance At 31 March 2020
<b>Short Term Provisions</b>	£'000	£'000	£'000	£'000	£'000
Equal Pay	(4)	(8)	_	12	_
Municipal Mutual	(5)	(2)	_	2	(5)
Legal Case – Ordinarily Resident	(826)		826	-	_
Total Short Term Provisions	(835)	(10)	826	14	(5)
Municipal Mutual	(21)	(23)	_	_	(44)
Total Long Term Provisions	(21)	(23)	-	-	(44)
Total Provisions	(856)	(33)	826	14	(49)

2018/19	Opening Balance At 1 April	Additional provision made in 2018/19	Reduction In Provision	Amounts used in 2018/19	Balance At 31 March 2019
Short Term Provisions	£'000	£'000	£'000	£'000	£'000
Kitchen Contract	(122)	-	-	122	_
Legal Cases – PPP	(20)	-	5	15	_
Equal Pay	(10)	-	-	6	(4)
Municipal Mutual	(5)	-	-	-	(5)
Legal Case – Ordinarily	(376)	(450)	-	-	(826)
Resident	, ,	. ,			
Voluntary Severance	(280)	-	-	280	-
Total Short Term Provisions	(813)	(450)	5	423	(835)
Municipal Mutual	(21)	-	-	-	(21)
Total Long Term Provisions	(21)	-	-	-	(21)
Total Provisions	(834)	(450)	5	423	(856)

#### **Kitchen Contract**

Claims were made against the Council by the Contractor in relation to the award of a contract. This case has now been concluded and the provision was fully utilised in 2018/19

#### Legal cases PPP

Agreement has been reached on disputed cost with the Council's provider of PPP. The matter has now been concluded and the provision was fully utilised in 2018/19

#### **Equal Pav**

Payments of £12k during the year fully utilised the brought forward balance of £4k and the additional provision of £8k was made during the year. All known claims have now been concluded and settled.

#### **Municipal Mutual Insurance**

Prior to Local Government reorganisation in 1996, Central Regional Council and Clackmannan District Council entered into a solvent run-off arrangement with their insurer, MMI with the aim of having sufficient assets to meet outstanding insurance claims. However, the outcome of previous litigation has triggered the Scheme of Arrangement and created a financial liability for Clackmannanshire Council as successor Council. The Council had originally made provision to cover a levy of up to 30% amounting to £153k. Payments of £139k have been made from the provision which includes an actual increase of the levy from 15% to 25%. The provision was increased in 2016/17 by £12k and in 2019/20 by £25k based on estimates of the liability. The short term provision remains at £5k to reflect claims that are expected to be settled within the 2020/21 financial year. The balance of £44k is a long term provision to meet future claims.

#### **Legal Cases – Ordinarily Resident**

A dispute has arisen around the Ordinarily Resident status of five individuals with Falkirk Council. This is where the resident address of the individual determines which organisation will pay for their care. If the person moves between Councils, the obligation to pay for that person goes with them. Delays in notifying these changes, has led to seven people being resident in Clackmannanshire before the Council was aware of the change. A provision was established in 2017/18 for £376k which was increased in 2018/19 to £826k. The matter has now been concluded with no cost to the Council and the provision has been removed.

#### **Voluntary Severance**

Relates to voluntary severance case that had been agreed at 31 March 2018, where the employee had not left by this date. This provision was fully utilised in 2018/19.

#### **Note 22 - Borrowings**

This note provides details of the short and long term borrowings undertaken by the Council and shown on the Balance Sheet. These values are reflected at amortised cost:

	Total Outstanding at:		
	2018/19	2019/20	
	£'000	£'000	
Source of Loan			
Repayable within 12 months			
Public Works Loan Board	-	412	
Market Loans	63	63	
Other Short Term Borrowings	-	-	
Revenue Advances:			
Common Good & Trust Funds	357	357	
Central Scotland Valuation Joint Board	689	655	
Accrued Interest on borrowing	1,234	1,236	
	2,343	2,723	
Repayable after 12 months			
Public Works Loan Board	72,513	77,099	
Lender Option, Borrowing Option (LOBO) Loans	5,000	5,000	
Market Loans	19,299	19,229	
	96,812	101,328	
Note 23 – Other Long Term Liabilities			
	2018/19	2019/20	
	£'000	£'000	
PFI & Finance Liabilities (see note (a) below)	39,148	37,845	
Other Long-term Liabilities (see note (b) below)	617	619	
	39,765	38,464	

#### (a) PFI & Finance Lease

This sum relates to the finance lease creditor associated with the financing of the three new secondary schools under the PFI scheme and the Street Lighting. Note 33 Leases page 138 and Note 34 Private Finance Initiative and Similar Contracts page 140 in the Accounts provides more detail in respect of the future payments that are due under the terms of the contract. The movements in the balance sheet values are detailed below:

	PFI Scheme 2018/19 £'000	Street Lighting 2018/19 £'000	Total 2018/19 £'000	PFI Scheme 2019/20 £'000	Street Lighting 2019/20 £'000	Total 2019/20 £'000
Balance at 1 April Finance Lease Creditor	41,100	242	41,342	40,207	167	40,374
Repaid in year	(893)	(75)	(968)	(1,146)	(80)	(1,226)
Balance 31 March	40,207	167	40,374	39,061	87	39,148
Ageing: Liabilities due over more than one year Liabilities due within one	39,061	87	39,148	37,845	-	37,845
year	1,146	80	1,226	1,216	87	1,303
	40,207	167	40,374	39,061	87	39,148

#### (b) Other Long-term Liabilities

These sums relate to contributions received from developers to be utilised at future dates for infrastructure etc. within both private housing schemes and town centre re-development. The reinstatement bond will additionally contribute to the planned restoration of the former open cast coal site.

	2018/19 £'000	2019/20 £'000
Developer Contributions	7	6
Reinstatement Bond	610	614
	617	620

#### **Note 24 – Financial Instruments**

Financial instruments are defined as any contract that gives rise to a financial asset of one entity and a financial liability of another entity. The term 'financial instrument' covers both financial assets and financial liabilities and includes the most straight forward financial assets and liabilities, such as trade receivables (debtors) and trade payables (creditors) and the most complex ones such as derivatives and embedded derivatives.

#### **Financial Instrument Balances**

Categories of Financial Instruments

The following categories of financial instruments are carried in the Balance Sheet:

#### **Financial Assets**

		Non-	Current	Current					
	Inves	stments		Debtors	Inves	stments		Debtors	Total
	31	31	31	31	31	31	31	31	31
	March	March	March	March	March	March	March	March	March
	2019	2020	2019	2020	2019	2020	2019	2020	2020
	£'000	£'000	£'000	£'000	£'000	£'000	£'000	£'000	£'000
<b>Amortised Cost</b>									
Principal	9,265	1,859	1	1	-	7,406	2,674	2,502	11,768
Cash & Cash	_			_	17,048	18,814			18,814
Equivalents	-	_	-	-	17,040	10,014	-	_	10,014
Total financial assets	9,265	1,859	1	1	17,048	26,220	2,674	2,502	30,582

#### **Financial Liabilities**

	Non-Current			Current					
	Borr	owings		Creditors	Bor	rowings		Creditors	Total
	31	31	31	31	31	31	31	31	31
	March	March	March	March	March	March	March	March	March
	2019	2020	2019	2020	2019	2020	2019	2020	2020
	£'000	£'000	£'000	£'000	£'000	£'000	£'000	£'000	£'000
Amortised Cost									
Principal	96,812	101,328	-	_	1,109	1,487	9,779	4,610	107,425
Accrued Interest	-	-	-	_	1,234	1,236	-	-	1,236
PFI and Finance Lease facilities	39,148	37,845	-	-	1,226	1,303	-	-	39,148
Total Financial Liabilities	135,960	139,173	-	-	3,569	4,026	9,779	4,610	147,809

## Items of income, expense, gains or losses

The gains and losses recognised in the Comprehensive Income and Expenditure Statement in relation to financial instruments are made up as follows:

	20	18/19	2019/20			
	Surplus or Deficit on the Provision of Services £'000	Other Comprehensive Income and Expenditure £'000	Surplus or Deficit on the Provision of Services £'000	Other Comprehensive Income and Expenditure £'000		
Interest Income						
financial assets measured at amortised cost	506	-	521	-		
Total interest revenue	506	-	521	-		
Interest expense	8,709	-	8,794	-		

#### Fair Value of Assets and Liabilities Carried at Amortised Costs

The fair value of each class of financial assets and liabilities which are carried in the balance sheet at amortised cost is described below.

#### **Methods and Assumptions in valuation technique**

Financial assets and financial liabilities represented by loans and receivables are carried on the balance sheet at amortised cost. Their fair value can be assessed by calculating the net present value of the cash flows that take place over the remaining life of the instruments (Level 2: inputs rather than quoted prices that are observable for the financial asset/liability), using the following assumptions:

- For PWLB loans, fair values have been calculated using both redemption and new borrowing (certainty rate) discount rates;
- Interpolation techniques have been used between available rates where the exact maturity period was not available;
- For non-PWLB loans, fair values have been calculated using both PWLB redemption and new PWLB Certainty Rate loan discount rates;
- · No early repayment or impairment is recognised;
- Fair values have been calculated for all instruments in the portfolio, but only those which are materially different from the carrying value are disclosed;
- Where an instrument has a maturity less than 12 months or is a trade or other receivable the fair value is taken to be the invoiced or billed amount; and
- The fair value PFI and Finance Lease Liabilities are calculated based on the interest rates applicable to the contracts.

Fair Values of Assets and Liabilities
The Fair values are calculated as follows:-

	2018/	2019/20		
	Carrying	Fair	Carrying	Fair
	Amount	Value	<b>Amount</b>	Value
	£'000	£'000	£'000	£'000
PWLB – Maturity	73,673	125,124	78,675	124,316
PWLB – Annuity	33	52	32	48
LOBO's	5,041	7,905	5,041	7,546
Market Loans	19,362	28,514	19,292	28,421
Other Loans	-	-	-	-
Total Debt/Financial Liabilities	98,109	161,595	103,040	160,331

Fair value is more than the carrying amount because the Council's portfolio of loans includes a number of fixed rate loans where the interest rate payable is higher than the rates available for similar loans at the Balance Sheet date. The commitment to pay interest at above the current market rates increases the amount the Council would have to pay if the lender agreed to the early repayment of the loans.

The fair value of Public Works Loan Board (PWLB) loans of £124.316m (2018/19 £125.124m) measures the economic effect of the terms agreed with the PWLB compared with estimates of the terms that would be offered for market transactions undertaken at the Balance Sheet date, which has been assumed as the PWLB borrowing interest rates, termed the PWLB certainty rates. The difference between the carrying amount and the fair value measures the additional interest that the authority will pay over the remaining terms of the loans under the agreements with the PWLB, against what would be paid if the loans were at prevailing market rates.

However, the authority has a continuing ability to repay at redemption rates published by the PWLB rather than from the markets. A supplementary measure of the fair value as a result of its PWLB commitments for fixed rate loans is to compare the terms of these loans with the redemption rates available from the PWLB. If a value is calculated on this basis, the carrying amount of £78.7m would be valued at £175.8m. But if the Council were to seek to avoid the projected loss by repaying the loans to the PWLB, the PWLB would raise a penalty charge, based on the redemption interest rates, for early redemption. The exit price for the PWLB loans including the penalty charge would be £175.8m, comprising the principal of £77.5m, accrued interest of £1.2m and a premium of £97.1m.

Note 25 - Unusable Reserves

		2018/19	2019/20
		Restated*	
	Note	£'000	£'000
Revaluation Reserve	a)	(81,699)	(101,011)
Capital Adjustment Account	b)	(142,696)	(141,736)
Financial Instruments Investment Account	c)	2,325	2,113
Pensions Reserve	d)	121,023	97,912
Accumulating Compensated Absences Adjustment Account	e)	2,782	2,783
Total Unusable Reserves	-	(98,265)	(139,939)
*For further details, places refer to Note 40. Prior Deried Adjustments	-		

<sup>\*</sup>For further details, please refer to Note 40 – Prior Period Adjustments

#### a) Revaluation Reserve

The Revaluation Reserve contains the gains made by the Council arising from increases in the value of its Property, Plant and Equipment or Heritage Assets. The balance is reduced when assets with accumulated gains are:

- re-valued downwards or impaired and the gains are lost;
- used in the provision of services and the gains are consumed through depreciation; or
- disposed of and the gains are realised.

The Reserve contains only revaluation gains accumulated since 1 April 2007, the date that the Reserve was created. Accumulated gains arising before that date are consolidated into the balance on the Capital Adjustment Account.

Balance at 1 April	2018/19 Restated* £'000 (85,021)	£'000 (81,699)
Upward revaluation of non-current assets	2	(58,628)
Downward revaluation of non-current assets and impairment losses not charged to the Surplus/Deficit on the Provision of Services	1,947	34,990
Surplus/deficit on revaluation of non-current assets not posted	1,949	(23,638)
to the Surplus/Deficit on the Provision of Services		
Difference between fair value depreciation and historical cost depreciation	57	4,277
Accumulated (losses) on assets sold or scrapped	1,316	49
Amount written off to the Capital Adjustment Account	1,373	4,326
Balance at 31 March	(81,699)	(101,011)

<sup>\*</sup>For further details, please refer to Note 40 - Prior Period Adjustments

#### b) Capital Adjustment Account

The Capital Adjustment Account absorbs the timing differences arising from the different arrangements for accounting for the consumption of non-current assets and for financing the acquisition, construction or enhancement of those assets under statutory provisions.

The Account is debited with the cost of acquisition, construction or enhancement as depreciation, impairment losses and amortisations are charges to the Comprehensive Income and Expenditure Statement (with reconciling postings from the Revaluation Reserve to convert fair value figures to a historical cost basis). The Account is credited with the amounts set aside by the Council as finance for the costs of acquisition, construction and enhancement.

The Account contains accumulated gains and losses on Investment Properties and revaluation gains accumulated on Property, Plant and Equipment before 1 April 2007, the date that the Revaluation Reserve was created to hold such gains.

Note 7 provides details of the source of all the transactions posted to the Account, apart from those involving the Revaluation Reserve.

	2018/19 Restated* £'000	2019/20 £'000
Balance at 1 April	(135,774)	(142,696)
Reversal of items relating to capital expenditure debited or credited to the Comprehensive Income and Expenditure Statement:		
Charges for depreciation and impairment of non-current assets Revaluation losses on property, plant and equipment	15,255 -	14,633 13,678
Amortisation of intangible assets  Amounts of non current assets written off on disposal / sale as part of the	174	189
gain/loss on disposal to the Comprehensive Income and Expenditure Statement	1,936	853
Amounts written out of the Revaluation Reserve on assets sold or scrapped	(1,316)	(49)
	16,049	29,304
Capital financing applied in the year:		
Use of the Capital Receipts Reserve to finance new capital expenditure	(36)	(16)
Capital grants and contributions credited to the Comprehensive Income and Expenditure Statement that have been applied to capital financing	(7,425)	(9,294)
Application of grants to capital financing from the Capital Grants & Receipts Unapplied Account	(1,944)	(976)
Statutory provision for the financing of capital investment charged against the General Fund and HRA balance	(8,447)	(4,631)
Capital expenditure charged against the General Fund and HRA balances	(4,675)	(6,176)
Depreciation on Revaluation Reserve	(57)	(4,277)
Movement in the market value of Investment Properties  Debited or credited to CIES	(387)	(2,974)
	(22,971)	(28,344)
Balance at 31 March	(142,696)	(141,736)
#E 6 (1) 1 (1) 1 (1) 6 (1) N (1) 40 (D) (D) (1) (1) (1)		

<sup>\*</sup>For further details, please refer to Note 40 – Prior Period Adjustments

#### c) Financial Instruments Adjustment Account

The Financial Instruments Adjustment Account absorbs the timing differences arising from the different arrangements for accounting for income and expenses relating to certain financial instruments and for bearing losses or benefiting from gains per statutory provisions.

The Council uses the Account to manage premiums paid on the early redemption of loans. Premiums are debited to the Comprehensive Income and Expenditure Statement when they are incurred, but reversed out of the General Fund Balance to the Account in the Movement of Reserves Statement.

Over time, the expense is posted back to the General Fund Balance in accordance with statutory arrangements for spreading the burden on council tax. In the Council's case, this period is the unexpired term that was outstanding on the loans when they were redeemed.

As a result, the balance on the Account at 31 March 2020 will be charged to the General Fund over the next 35 years.

	2018/19 £'000	2019/20 £'000
Balance at 1 April Proportion of premiums incurred in previous financial years to be	2,536	2,325
charged against the General Fund Balance in accordance with statutory requirements  Amount by which finance costs charges to the Comprehensive	(204)	(204)
Income and Expenditure Statement are different from finance costs chargeable in the year in accordance with statutory requirements	(7)	(8)
Balance at 31 March	2,325	2,113

#### d) Pensions Reserve

The Pensions Reserve absorbs the timing differences arising from the different arrangements for accounting for post employment benefits and for funding benefits in accordance with statutory provisions. The Council accounts for post employment benefits in the Comprehensive Income and Expenditure Statement as the benefits are earned by employees accruing years of service, updating the liabilities recognised to reflect inflation, changing assumptions and investment returns on any resources set aside to meet the cost. However, statutory arrangements require benefits earned to be financed as the Council makes employer's contributions to pensions funds or eventually pays any pensions for which it is directly responsible. The debit balance on the Pensions Reserve therefore shows a substantial shortfall in the benefits earned by past and current employees and the resources the Council has set aside to meet them. The Statutory arrangements will ensure that funding will have been set aside by the time the benefits come.

	2018/19 £'000	2019/20 £'000
Balance at 1 April	95,522	121,023
Return on Pension Assets	(17,654)	29,975
Actuarial Gains or Losses on Pension Assets and Liabilities	32,740	(62,902)
Reversal of items debited or credited to CIES Employers Pensions contribution and direct payments to	20,616	20,064
pensioners in the year	(10,201)	(10,248)
Balance at 31 March	121,023	97,912

### e) Accumulating Compensated Absences Adjustment Account

The Accumulating Compensated Absences Adjustment Account absorbs the differences that would otherwise arise on the General Fund Balance from accruing for compensated absences earned but not taken in the year.

Statutory arrangements require that the impact on the General Fund Balance is neutralised by transfers to or from the Account.

	2018/19 £'000	2019/20 £'000
Balance at 1 April	2,456	2,782
Settlement or cancellation of accrual made at the end of the preceding year Amounts accrued at the end of the current year	(2,456) 2,782	(2,782) 2,783
Movement in the year	326	1
Balance at 31 March	2,782	2,783

## **Note 26 – Cash Flow Statement – Operating Activities**

a) The cash flows for operating activities include the following items:

	2018/19	2019/20
	£'000	£'000
Interest Received	(647)	(701)
Interest Paid	11,495	11,925
(Surplus) or deficit on the provision of services (CIES)	4,970	12,495

b) The surplus or deficit on the provision of services has been adjusted for the following non-cash movements:

	Notes	2018/19	2019/20
		£'000	£'000
Depreciation	11 &13	15,256	14,633
Downward valuations	7	(387)	10,703
Amortisation	14	174	188
Increase in Interest Creditors		(45)	3
Increase/ (decrease) in Creditors	20	3,396	(3,628)
(Increase)/ decrease in Debtors	18	541	(677)
(Increase)/Decrease in Inventories	17	(55)	(11)
Pension Liability	36	10,415	9,816
Contributions to/(from) Provisions	21	22	(808)
Carrying amount of non-current assets sold	7	1,936	853
Adjustments for effective interest rates		(7)	(7)
Other non-cash items		31,246	(31,065)

c) Adjustments for items included in the net deficit of provision of services that are investing & financing activities:

	2018/19 £'000	2019/20 £'000
Capital grants credited to surplus or deficit on the provision of services Proceeds from the sale of short and long term investments	(8,496) -	(10,027)
Proceeds from the sale of property plant and equipment, investment property and intangible assets	(1,463)	(481)
	(9,959)	(10,508)
Note 27 – Cash Flow Statement – Investing Activities		
	2018/19 £'000	2019/20 £'000
Purchase of property, plant and equipment, investment property and intangible assets	(22,610)	(20,471)
Purchase of short and long term investments Proceeds from the sale of property, plant and equipment,	(5,000)	(2,000)
Investment property and intangible assets	1,463	481
Proceeds from short-term and long-term investments Other receipts from investing activities	10,001 7,970	5,000 10,015
Net cash flows from investing activities	(8,176)	(6,975)
Note 28 – Cash Flow Statement – Financing Activities		
	2018/19	2019/20
	£'000	£'000
Cash receipts of short and long-term borrowing  Cash payments for the reduction of the outstanding liabilities	80	5,000
relating to finance leases and on-balance sheet PFI contracts	(968)	(1,226)
Repayments of short and long-term borrowing	(5,064)	(98)
Other Receipts from Financing Activities	-	3
Net cash from financing activities	5,952	3,679

#### Note 29 - Agency Income and Expenditure

The Council has an agency agreement with Scottish Water for the billing and collection of water and sewerage charges on its behalf. The income received from the Water Authority towards the Council's local tax collection costs was £0.177m (2018/19: £0.177m). This charge has been fixed by the Scottish Government for a 4 year period to 31 March 2020. This income is included in the Comprehensive Income and Expenditure Statement.

# CLACKMANNANSHIRE COUNCIL ANNUAL ACCOUNTS 2019/20

#### Notes to the Financial Statements

#### Note 30 - External Audit Costs

Fees payable to Audit Scotland within the year for external audit services carried out by the appointed auditor amounted to £0.202m (2018/19: £0.198m). These costs are shown within the Partnership and Performance line in the Comprehensive Income and Expenditure Statement.

#### Note 31 - Related Parties

The Council is required to disclose material transactions with related parties – bodies or individuals that have potential to control or influence the Council or to be controlled or influenced by the Council. Disclosure of these transactions allows readers to assess the extent to which the Council might have been constrained in its ability to operate independently or might have secured the ability to limit another party's ability to bargain freely with the Council. In this context related parties include:

- Central Government:
- Other Local Authorities and Joint Boards;
- NHS Bodies:
- Subsidiary and Associated Companies;
- · Joint Ventures and Joint Venture Partners; and
- · Elected Members and Chief Officers.

The following related party transactions in 2019/20 are disclosed elsewhere within the Financial Statements:

- a) Receipts from Central Government (Revenue Support Grant, NNDR Contribution from Pool, Government Grants etc.) are shown in Note 10 (Grant Income);
- b) Payments to the Falkirk Council Pension Fund and Scottish Government (Teachers' Pensions) are shown in Notes 35 and 36 (Pension Schemes);
- c) Requisitions paid to Joint Boards are shown on the Comprehensive Income and Expenditure Statement;
- d) Payments to Elected Members and Chief Officers are shown in the Remuneration Report;
- e) Lease payments and receipts from Clackmannanshire Regeneration LLP are shown in Note 33:
- f) Short-Term Debtors balances in respect of Central Government, other Local Authorities and NHS Bodies are shown in Note 18: and
- g) Short-Term Creditors balances in respect of Central Government, other Local Authorities and NHS Bodies are shown in Note 20

The following table shows significant payments and receipts between Clackmannanshire Council and its associated entities

		2018/19	2019/20
		£'000	£'000
Expenditure	NHS Forth Valley	381	1,572
Income	NHS Forth Valley	(7,721)	(7,371)
Contribution pa	syment made to Clackmannanshire and Stirling	16 654	17.323*
Integration Joir	nt Board*	10,004	17,020

2040/40 2040/20

Commissioning income received from Clackmannanshire and Stirling Integration Joint Board\*

(17,136) (17,323)

\*After total risk sharing year end adjustment of £0.957m (25% Clackmannanshire Council) Agreed Budget Contribution £17.084m plus additional contribution of £0.239m = £17.323m

# CLACKMANNANSHIRE COUNCIL ANNUAL ACCOUNTS 2019/20

#### Notes to the Financial Statements

#### **Note 32 – Capital Expenditure and Capital Financing**

The total amount of capital expenditure incurred in the year is shown in the table below (including the value of assets acquired under finance leases and PFI/PPP contracts) together with the resources that have been used to finance it. Where capital expenditure is to be financed in future years by charges to revenue as assets are used by the Council, the expenditure results in an increase in the Capital Financing Requirement (CFR) a measure of the capital expenditure incurred historically by the Council that has yet to be financed. The CFR is analysed in the second part of this note.

	2018/19 £'000	2019/20 £'000
Opening Capital Financing Requirement	144,788	144,980
Capital Investment		
Property Plant & Equipment	22,630	20,647
Intangible Assets	74	21
Investment Properties	10	-
Asset Held for Sale	5	-
Revenue Expenditure Funded from Capital Under Statute	36	40
Sources of finance		
Capital receipts	(36)	(16)
Government grants and other contributions	(9, <del>4</del> 05)	(10,310)
Sums set aside from revenue:	, ,	
Direct revenue contributions	(4,675)	(6,176)
Repayment of Finance Lease Capital Debt	(968)	(1,226)
Loans Fund Principal	(7,479)	(3,405)
Other movements affecting the CFR	-	_
Closing Capital Financing Requirement	144,980	144,555
Increase/(decrease) in CFR (unsupported by government financial assistance)	192	(425)

#### **Note 33 Leases**

## Council as Lessee Finance Leases

The Council has acquired some of its street lighting Infrastructure under finance leases. These assets are carried as Property, Plant and Equipment in the Balance Sheet at the following net amounts.

	2018/19 £'000	2019/20 £'000
Infrastructure Assets	187	93

The Council is committed to making minimum payments under these leases comprising settlement of the long-term liability for the interest in the property acquired by the Council and finance costs that will be payable by the Council in future years while the liability remains outstanding. The minimum lease payments are made up of the following amounts:

	2018/19 £'000	2019/20 £'000
Finance lease liabilities (net present value of minimum lease payments):	2000	
Current	81	87
Non-current	87	_
Finance costs payable in future years	19	6
Minimum lease payments	187	93

The minimum lease payments will be payable over the following periods:

	Minimum Lease Payments		Finance Lease Liabilities	
	2018/19 £'000	2019/20 £'000	2018/19 £'000	2019/20 £'000
No later than one year Later than one year not later than five years	13	6	81	87
	6	-	87	-
	19	6	168	87

#### **Operating Leases**

The Council has entered into a sub-lease with Clackmannanshire Regeneration LLP under the terms of the Business Premises Renovation Allowance (BPRA) scheme for the development of its new Council Offices. The lease is in place throughout the construction phase and a further period of 7 years. The lease ends when the refurbished building is handed back to the Council from the LLP under the landlord tenant relationship.

The future minimum lease payments due are:

	2018/19	2019/20
	£'000	£'000
Not later than one year	184	92
Later than one year and not later than five years	92	_
	276	92

The expenditure charged to the respective service lines in the Comprehensive Income and Expenditure Statement during the year was:

	2018/19 £'000	2019/20 £'000
Minimum lease payments	184	184

#### Council as Lessor

#### **Operating Leases**

The development of the Council's new offices using the Business Premises Renovation Scheme (BPRA) required the establishment of a Limited Liability Partnership (Clackmannanshire Regeneration LLP). The LLP is a tax transparent entity consisting of the Council and Investors which allows the Council to benefit from tax allowances. To allow the LLP to undertake the construction and reclaim tax allowances, the Council has leased the premises to Clackmannanshire Regeneration LLP for the duration of the construction period plus a further 7 years. As noted above, the Council has then sub-leased the offices back from the LLP for the same period, after which the refurbished building reverts to the Council.

The lease reflects a rent of £1 per annum.

#### Note 34 - Private Finance Initiative and Similar Contracts

#### Secondary Schools PFI Scheme

2019/20 was the 12th year of a 30 year PFI contract for the construction, operation and maintenance of our three secondary schools in Clackmannanshire, namely Alloa, Alva and Lornshill Academies. The contract specifies the number of days and times that the schools are open. This includes an element of leisure provision in the evenings and weekends.

The contract specifies minimum standards for the provision of the serviced accommodation to be provided by the contractor, with reductions from the fee payable being made if the schools, or rooms, are unavailable or performance is below the minimum standards. The contractor took on the obligation to construct the schools and maintain them in a minimum acceptable condition and to procure and maintain the plant needed to operate the schools.

At the end of the contract the schools will be transferred to the Council for nil consideration.

### **Property, Plant and Equipment**

The schools are recognised on the Council's Balance Sheet.

Movements in their value over the year are detailed in the analysis of the movement on the Property, Plant and Equipment balance in Note 11.

### **Payments**

The Council makes an agreed payment each year which is increased annually by inflation and can be reduced if the contractor fails to meet availability and performance standards in any year but which is otherwise fixed. Payments remaining to be made under the PFI contract at 31 March 2020, excluding any estimate of availability/performance deductions are as follows:

	For Services	Reimbursement of Capital Expenditure	Interest	Total
	£'000	£'000	£'000	£'000
Payable within 1 year	3,786	1,216	3,286	8,288
Payable within 2 to 5 years	16,438	5,488	12,813	34,739
Payable within 6 to 10 years	25,064	7,968	14,276	47,308
Payable within 11 to 15 years	25,569	12,937	13,645	52,151
Payable within 16 to 20 years	26,705	11,452	6,539	44,696
Total	97,562	39,061	50,559	187,182

Although the payments made to the contractor are described as unitary payments, they have been calculated to compensate the contractor for:

- the fair value of services they provide, and
- the capital expenditure incurred and interest payable, until the capital cost is reimbursed.

The liability outstanding to pay the liability to the contractor for capital expenditure incurred is as follows:

	2018/19 £'000	2019/20 £'000
Balance outstanding at start of year Payments during the year	41,100 (893)	40,207 (1,146)
Balance outstanding at year-end	40,207	39,061

### Notes to the Financial Statements

#### Note 35 - Pensions Schemes Accounted for as Defined Contribution Schemes

Teachers employed by the Council are members of the Teachers' Pension Scheme, administered by the Scottish Government. The Scheme provides teachers with specified benefits upon their retirement, and the Council contributes towards the costs by making contributions based on a percentage of members' pensionable salaries. The Scheme is technically a defined benefit scheme. However, the Scheme is unfunded and the Scottish Government uses a notional fund as the basis for calculating the employers' contribution rate paid by local authorities. The Council is not able to identify its share of underlying financial position and performance of the Scheme with sufficient reliability for accounting purposes. For the purposes of these Financial Statements, it is therefore accounted for on the same basis as a defined contribution scheme.

The employer contribution rate from 1 April 2019 was 17.2% of pensionable pay. This increased to 23.00% from September 2019. Prior to this change the rate had remained the same since 1 September 2015. In total for the year 2019/20 the Council paid £4.800m to Teacher's Pensions in respect of teachers' retirement benefits. The comparative amount paid in 2018/19 was £3.516m which equates to 17.14% of pensionable pay.

As a proportion of the total contributions into the Teacher's Pension Scheme during the year ended 31 March 2019, the Council's own contribution equated to approximately 0.801% (0.728% 2018/19).

#### **Notes 36 Defined Benefit Pension Schemes**

### **Pension Costs**

The Council participates in two formal pension schemes: the Local Government Pension Scheme (LGPS) administered by Falkirk Council and the Teachers' Scheme administered by the Scottish Government. Both schemes provide defined benefits to members. However, the liabilities for the Teachers' Scheme cannot be identified specifically to the Council; therefore the scheme is accounted for, as if it were a defined contributions scheme. The Council does not recognise assets or liabilities related to the Teachers' Scheme as the liability for payment of pensions rests ultimately with the Scottish Government.

### **Local Government Pension Scheme (LGPS)**

In accordance with International Accounting Standard 19 (IAS19) the Council is required to account for retirement benefits when it is committed to giving them, even if the giving will be many years into the future. This involves the recognition in the Balance Sheet of Clackmannanshire Council's share of the net pension asset or liability in the LGPS together with a pension reserve. The Comprehensive Income and Expenditure Statement (CIES) also recognises changes during the year in the pension asset or liability. Service expenditure includes pension costs based on employers' pension contributions payable to the LGPS and payments to pensioners in the year.

The Council also has restricted powers to make discretionary awards of retirement benefits in the event of voluntary severance. Any liabilities estimated to arise as a result of an award to any member of staff (including Teachers) are accrued in the year of the decision to make the award, and accounted for using the same policies as applied to the LGPS.

### The following elements of pension costs are charged to the CIES:

- Current Service Cost the increase in the present value of liabilities expected to arise from employee service in the current period;
- Past Service Costs the increase in liabilities arising from decisions to improve retirement benefits in the current period but which are related to employee service in prior periods;
- Settlements events that change the pension liabilities but are not covered by the actuarial assumptions;
- Interest Expense the expected increase during the year in the present value of liabilities because the benefits are one year closer to settlement; and
- Expected Return on Assets (including interest income) a measure of the expected average rate of return on the investment assets held by the scheme in the year.

The following transactions have been made in the Financial Statements in accordance with IAS19:

	Local Government Pension Scheme	
	2018/19	2019/20
Comprehensive Income and Expenditure Statement (CIES)	£'000	£'000
Cost of Services:		
· Current service cost	14,170	16,476
· Past service costs	3,765	602
Financing and Investment Income and Expenditure:		
Interest expense – defined benefit obligation	10,837	10,909
Interest income on scheme assets	(8,156)	(7,923)
Total Post Employment Benefit Charged to the Surplus or Deficit on		
the Provision of Services	20,616	20,064
Other Post Employment Benefit Charged to the CIES		
Re-measurement of the net defined benefit liability comprising:		
Return on pension fund assets (excluding interest income above)	(17,654)	29,975
· Actuarial (gains)/losses arising on changes in demographic		
assumptions	-	(15,465)
· Actuarial (gains)/losses arising on changes in financial assumptions	32,310	(43,905)
· Other experience (gains)/losses	430	(3,532)
(Gain)/ loss recognised in the CIES	15,086	(32,927)
Total Post Employment Benefit Charged to the CIES	35,702	(12,863)
Movement in Reserves Statement (MIRS)		
Reversal of net charge made to the surplus or deficit on the provision of		
Services	(20,616)	(20,064)
Employer's Contributions Payable to Falkirk Pension Fund	10,201	10,248
Pensions Assets and Liabilities Recognised in the Balance Sheet	(10,415)	(9,816)

### Pension Assets and Liabilities Recognised in the Balance Sheet

The amount included in the balance sheet arising from the local authority's obligation in respect of its defined benefit plan is as follows:

Movement in Reserves Statement (MIRS)	2018/19	2019/20
	£'000	£'000
Present value of the Pension Fund Liabilities (1) Fair value of pension fund assets	(450,159) 329,136	(406,985) 309,073
Net Liability arising from Defined Benefit Obligation	(121,023)	(97,912)
(1) Unfunded liabilities included in the figure for Present value of liabilities is:	18,398	16,121

A reconciliation of Clackmannanshire Council's share of the present value of Falkirk Pension Fund's defined benefit obligation (liabilities) is as follows:

	2018/19 £'000	2019/20 £'000
Opening Balance at 1 April	(396,752)	(450,159)
Current service cost	(14,170)	(16,476)
Interest cost	(10,837)	(10,909)
Contributions by Pension Fund participants	(2,244)	(2,289)
Re-measurement gains/(losses)		
Actuarial gains/losses from change in demographic assumptions	-	15,465
Actuarial gains/(losses) from change in financial assumptions	(32,310)	43,905
Actuarial gains/(losses) from other experiences	(430)	3,532
Past service costs	(3,765)	(602)
Benefits paid	10,349	10,548
Closing value at 31 March	(450,159)	(406,985)

A reconciliation of Clackmannanshire Council's share of the fair value of Falkirk Pension Fund's Assets is as follows:

	2018/19	2019/20
	£'000	£'000
Opening fair value of pension fund assets	301,230	329,136
Interest income	8,156	7,923
Return on pension assets (excluding amounts included in net interest)	17,654	(29,975)
Contributions from employers	10,201	10,248
Contributions by employees in the scheme	2,244	2,289
Benefits paid	(10,349)	(10,548)
Closing fair value of pension fund assets	329,136	309,073

A reconciliation of the movements in Clackmannanshire Council's share of the fair value of Falkirk Pension Fund's assets is as follows:

	2018/19 £'000	2019/20 £'000
Equity instruments (by industry type)		
- Consumer	26,263	20,077
- Manufacturing	19,923	18,329
- Energy & Utilities	12,410	12,252
- Financial institutions	24,539	22,948
- Health & Care	10,896	10,778
- Information & Technology	29,145	24,754
- Other	116	1,099
Sub Total Equity	123,292	110,237
Debt Securities  Corporate Bond (investment grade)		4.017
- Corporate Bond (investment grade)	<del></del>	4,917
Property (by type)	-	-
- UK	19,370	18,974
- Overseas	2,875	78
Sub Total Property	22,245	19,052
Private Equity		
- UK	8,558	6,916
Sub Total Private Equity	8,558	6,916
Other Investment funds		
- Equities	68,958	62,912
- Bonds	24,559	16,164
- Infrastructure	27,460	35,201
- Other	33,814	35,412
Sub Total Other Investment Funds	154,791	149,689
Cash and cash equivalents	20,250	18,262
Total Assets	329,136	309,073

### **Basis for Estimating Assets and Liabilities**

The Council's share of the net obligations of the Falkirk Pension Fund is an estimated figure based on actuarial assumptions about the future and is a snapshot at the end of the financial year. The net obligation has been assessed using the "projected unit method", that estimates that the pensions will be payable in future years dependant upon assumptions about mortality rates, salary levels and employee turnover rates.

The fund's obligation has been assessed by Hymans Robertson, an independent firm of actuaries, and the estimates are based on the latest full valuation of the fund at 31 March 2017. The significant assumptions used by the actuary are shown in the table below. The note includes a sensitivity analysis for the pension obligation based on reasonably possible changes in these assumptions occurring at the reporting date.

	2018/19	2019/20
Long-term expected rate of return on assets in the fund		
Equity investments	2.4%	2.3%
Bonds	2.4%	2.3%
Property	2.4%	2.3%
Cash	2.4%	2.3%

### **Mortality assumptions**

	2018/19 Years	2019/20 Years
Longevity at 65 for current pensioners (years):  Men  Women  Longevity at 65 for future pensioners (years):	21.2 23.7	20.5 22.8
Men Women	22.7 25.5	21.7 24.3
Inflation assumptions Rate of inflation Rate of increase in salaries Rate of increase in pensions Rate for discounting Fund liabilities	2018/19 2.5% 3.0% 2.5% 2.4%	2019/20 1.9% 2.3% 1.9% 2.3%

LGPS liabilities are sensitive to the actuarial assumptions set out in the table below. The sensitivity analysis below have been determined based on reasonably possible changes of the assumptions occurring at the end of the reporting period and assumes for each change that the assumption analysed changes while all the other assumptions remain constant. The method and types of assumption used in preparing the sensitivity analysis below did not change from this used in the previous period.

### Changes in assumptions

	Increase to Employer	Monetary Amount
	%	£'000's
0.5% Decrease in Real Discount Rate	10.0%	40,611
0.5% increase in the Salary Increase Rate	2.0%	6,910
0.5% increase in the Pension Increase Rate	8.0%	33,147

### McCloud Ruling

When the LGPS benefit structure was reformed in 2015, transitional protections were applied to certain older members close to normal retirement age. The benefits accrued from 1 April 2015 by these members are subject to an 'underpin' which means that they cannot be lower than what they would have received under the previous benefit structure. The underpin ensures that these members do not lose out from the introduction of the new scheme, by effectively giving them the better of the benefits from the old and new schemes.

In December 2018 the Court of Appeal upheld a ruling ("McCloud/Sargeant") that similar transitional protections in the Judges' and Firefighters' Pension Schemes were unlawful on the grounds of age discrimination. The implications of the ruling are expected to apply to the LGPS (and other public service schemes) as well. The UK Government requested leave to appeal to the Supreme Court, but in June 2019 the Supreme Court ruled that the Government has no grounds for appeal and the earlier ruling by the Court of Appeal was upheld.

The clear expectation from this ruling is that many more members would see an enhanced benefit rather than just those currently subject to these protections. In this outcome, there would likely be a retrospective increase to members' benefits, which in turn would give rise to a past service cost for the Fund employers when the outcome is known.

Quantifying the impact at this stage is very difficult because it will depend on the compensation awarded, members' future salary increases, length of service and retirement age, and whether (and when) members withdraw from active service. Salary increases in particular can vary significantly from year to year and from member to member depending on factors such as budget restraint, job performance and career progression. The Government Actuary's Department (GAD) has estimated that the impact for the LGPS as a whole could be to increase active member liabilities by 3.2%, based on a given set of actuarial assumptions. A full description of the data, methodology and assumptions underlying these estimates is given in GAD's paper, dated 10 June 2019.

The Fund's actuary has adjusted GAD's estimate to better reflect the Falkirk Council Pension Fund's local assumptions, particularly salary increases and withdrawal rates. The estimate as it applies to Clackmannanshire Council and is included in the balance sheet is £1.7m that total liabilities (i.e. the increase in active members' liabilities expressed in terms of the employer's total membership) could be 0.4% higher as at 31 March 2019. In 2020 the actuaries have undertaken a review, which suggest the liability may not be as high however this adjustment is not material and therefore not reflected in the accounts.

These numbers are high level estimates based on scheme level calculations and depend on several key assumptions. The impact on employers' funding arrangements will likely be dampened by the funding arrangements they have in place. As the judgement has been upheld, it is anticipated that there will be unavoidable upward pressure on contributions in future years.

### **Guaranteed Minimum Pension (GMP)**

Guaranteed minimum pension (GMP) was accrued by members of the Local Government Pension Scheme (LGPS) between 6 April 1978 and 5 April 1997. The value of GMP is inherently unequal between males and females for a number or reasons, including a higher retirement age for men and GMP accruing at a faster rate for women. However, overall equality of benefits was achieved for public service schemes through the interaction between scheme pensions and the Second State Pension. The introduction of the new Single State Pension in April 2016 disrupted this arrangement and brought uncertainty over the ongoing indexation of GMPs, which could lead to inequalities between men and women's benefits.

As an interim solution to avoid this problem, GMP rules were changed so that the responsibility for ensuring GMPs kept pace with inflation passed in full to pension schemes themselves for members reaching state pension age between 6 April 2016 and 5 April 2021. This new responsibility leads to increased costs for schemes (including the LGPS) and hence scheme employers.

The Fund's actuary has carried out calculations in order to estimate the impact that the GMP indexation changes will have on the liabilities of Clackmannanshire Council for financial reporting purposes. The estimate assumes that the permanent solution eventually agreed will be equivalent in cost to extending the interim solution to all members reaching state pension age from 6 April 2016 onwards.

The estimate as it applies to Clackmannanshire Council is that total liabilities could be 0.23% higher as at 31 March 2019, an increase of approximately £0.986m, this is reflected in the Council's accounts, and remains the same for 2019/20.

These numbers are approximate estimates based on employer data as at 31 March 2017 and will be revised at the next formal valuation of the Fund.

### Impact on the Authority's Cash Flow

The objectives of the LGPS are to keep employers' contributions at a constant rate where possible. The next triennial valuation as at 30<sup>th</sup> March 2020 is currently underway, and the results are expected to be available towards the end of 2020, where the future contribution rates will be set.

Contribution rates have been set at:

2018/19	21.5%
2019/20	22%
2020/21	22.5%

The total contributions expected to be made by Clackmannanshire Council to Falkirk Pension Fund in the year to 31 March 2021 is £8.557m.

### Notes to the Financial Statements

**Note 37 – Contingent Liabilities** 

### **Equal Pay**

The Council has received claims of historic pay inequality from specific groups of staff, particularly in catering, cleaning and homecare, supervisory assistants and classroom assistants. Note 21 included details of the provision in respect of those groups of employees identified so far for which settlement claims may be submitted. There remains a potential for new claims of an unknown amount and timing which is presented by this contingent liability.

#### Insurance

Prior to local government reorganisation in 1996, Central Regional Council and Clackmannan District Council, entered into a solvent run-off arrangements with their insurer, MMI, with the aim of having sufficient assets to meet outstanding insurance claims. The outcome of recent litigation has triggered the Scheme of Arrangement and created a financial liability for Clackmannanshire Council as successor Council. The Council has made a provision, as detailed in Note 22, and this has been adequate to cover all claims to date. However should additional claims arise over and above the remaining provision, there remains potential for an increase in provision. The timing and amount of any further liability in relation to MMI claims is unknown.

### **Historic Sexual Abuse Cases**

The Council has received claims in relation to historic sexual abuse cases. It is anticipated that there may be more claims received in the future, particularly in light of the important work of the National Scottish Child Abuse Inquiry and media coverage of other claims. These claims can not be predicted or quantified at this time, but remain a potential risk as a future liability. The Council is part of the Forth Valley working group coordinated by SOLACE which is assessing the National Redress Scheme for the impact and consequences for the Council. This work is at an early stage.

### Note 38 - Nature and Extent of Risks Arising from Financial Instruments

The Council's management of treasury risks actively works to minimise the Council's exposure to the unpredictability of financial markets and to protect the financial resources available to fund services. The Council has fully adopted CIPFA's Code of Treasury Management Practices and has written principles for overall risk management as well as written policies and procedures covering specific areas such as credit risk, liquidity risk and market risk.

### 1. Credit Risk

Credit risk arises from deposits with banks and financial institutions, as well as credit exposures to the Council's customers.

This risk is minimised through the Annual Investment Strategy, which requires that deposits are not made with financial institutions unless they meet identified minimum credit criteria, in accordance with the Fitch, Moody's and Standard & Poor Credit Ratings Services. The

Annual Investment Strategy also considers maximum amounts and time limits in respect of each financial institution. Deposits are not made with banks and financial institutions unless they meet the minimum requirements of the investment criteria outlined above. Additional selection criteria are also applied. Details of the Investment Strategy can be found on the Council's website. The Treasury Management Strategy Statement for 2019/20 and Prudential Indicators for 2019/20 to 2023/24 were approved by Full Council on 6 March 2019 and are available on the Council's website.

Customers for goods and services are assessed, taking into account their financial position, past experience and other factors, with individual credit limits being set in accordance with internal ratings in accordance with parameters set by the Council.

The Authority's maximum exposure to credit risk, in relation to its investments in banks and building societies of £18.7m, cannot be assessed generally as the risk of any institution failing to make interest payments or repay the principal sum will be specific to each individual institution. Recent experience has shown that it is rare for such entities to be unable to meet their commitments. A risk of non-recoverability applies to all of the Council's deposits, but there was no evidence at 31 March 2020 that this was likely to crystallise. No credit limits were exceeded during the reporting period and the Council does not expect any losses from non-performance by any of its counterparties in relation to deposits and bonds.

#### **Debtors**

The Council generally allows credit of 14 days for customers, such that £2.756m, (2018/19 £2.528m) is past its due date for payment. The past due amount can be analysed by age as follows:

	2018/19 £'000	<b>2019/20</b> £'000
Less than three months	939	819
Three to six months	81	153
Six months to one year	181	328
More than one year	1,328	1,456
Total	2,529	2,756

During the year £0.077m was released to the Comprehensive Income and Expenditure statement, decreasing the provision against current debts to £0.924m.

### 2. Liquidity Risk

The Council manages its liquidity position through the risk management procedures above (the setting and approval of prudential indicators and the approval of the treasury and investment strategy reports), as well as through a comprehensive cash flow management system, as required by the CIPFA Code of Practice. This seeks to ensure that cash is available when needed.

The Council has access to a facility to borrow from the Public Works Loans Board. As a result there is no significant risk that the Council will be unable to raise finance to meets its commitments under financial instruments. The Council has safeguards in place to ensure that a significant proportion of its borrowing does not mature for repayment at any one time to reduce the financial impact of re-borrowing at a time of unfavourable interest rates. The Council's policy is to ensure that not more than 25% of loans are due to mature within any financial year through a combination of prudent planning of new loans taken out and, where it is economic to do so, making early repayments.

The maturity structure of financial liabilities is as follows (at nominal value):

Loans Outstanding	2018/19	2019/20
	£'000	£'000
Public Works Loans Board	72,513	77,511
LOBO Loan	5,000	5,000
Market Debt	19,362	19,292
Other Short Term Borrowings	-	-
Total	96,875	101,803
Maturity Structure	2018/19	2019/20
Maturity Structure	2018/19 £'000	2019/20 £'000
Maturity Structure  Less than 1 year		
	£'000	£'000
Less than 1 year	<b>£'000</b> 63	<b>£'000</b> 475
Less than 1 year Between 1 and 2 years	<b>£'000</b> 63 475	<b>£'000</b> 475 63
Less than 1 year Between 1 and 2 years Between 2 and 5 years	<b>£'000</b> 63 475 3,546	<b>£'000</b> 475 63 3,957

In the more than 10 years category there are £18.5m of market loans which have a fixed rate of interest and £5m of LOBO loans which the lender has the option to alter the rate of interest at predetermined dates. If this occurs the Council has the option to repay the principal and accrued interest.

# 3. Market Risk Interest rate risk

The Council is exposed to interest rate risk in two different ways; the first being the uncertainty of interest paid/received on variable rate instruments, and the second being the affect of fluctuations in interest rates on the fair value of an instrument.

The current interest rate risk for the Council is summarised below:

- Decreases in interest rates will affect interest earned on variable rate investments, potentially reducing income credited to the Comprehensive Income and Expenditure Statement;
- Increases in interest rates will affect interest paid on variable rate borrowings, potentially increasing interest expense charged to the Comprehensive Income and Expenditure Statement;
- The fair value of fixed rate financial assets will fall if interest rates rise. This will not impact the Balance Sheet as assets are held at amortised cost, but will impact the disclosure note for fair value; and
- The fair value of fixed rate financial liabilities will rise if interest rates fall. This will not
  impact on the Balance Sheet for the majority of liabilities are held at amortised cost, but
  will impact on the disclosure note for fair value.

The Council has a number of strategies for managing interest rate risk. Policy is to aim to keep a maximum of 25% of its borrowings in variable rate loans. During periods of falling interest rates, and where economic circumstances make it favourable, fixed rate loans will be repaid early to limit exposure to losses. The risk of loss is reduced by the fact that a proportion of government grant payable on financing costs will normally move with prevailing interest rates or the Council's cost of borrowing and provide compensation for a proportion of any higher costs. However this is difficult to quantify as loan charge support is calculated on weighted average interest rates for all local authorities in Scotland.

The treasury management team has an active strategy for assessing interest rate exposure that feeds into the setting of the annual budget and which is used to update the budget during the year. This allows any adverse changes to be accommodated. The analysis will also advise whether new borrowing taken out is fixed or variable.

As the Council now only have fixed rate borrowing, there will be no impact on the Comprehensive Income and Expenditure Statement due to fluctuations in interest rates.

### Price Risk

The Council has no investments held as available for sale and thus has no exposure to loss arising from price movements.

### Foreign Exchange Risk

The Council has no financial assets or liabilities denominated in foreign currencies and therefore no exposure to loss arising from movements in exchange rates.

#### Note 39 - Trust Funds

The Council administers a number of Trust Funds listed below, some of which have charitable status and are registered with the Office of the Scottish Charity Regulator (OSCR). The Sundry Trusts Funds are accounted for separately from the Council's funds and are reported in a separate set of accounts, a copy of which can be obtained on request from Clackmannanshire Council.

The Council administers the funds for 61 (2018/19 61) Trusts:	2018/19 £'000	2019/20 £'000
Value of other Charitable Trusts and Endowments	357	357
Total value of all Trusts and Endowments	357	357

### **Note 40 – Prior Period Adjustments**

The following prior period adjustments have been included in the opening balances for 2019/20 and the comparatives for 2018/19:

- Upward valuation of £502k of Investment Property
- Deficit of £506k on the revaluation of non current assets
- Investment of £4,906k Clackmannanshire Regeneration LLP included in Long-Term Investment (previously included in Short-Term Investments)

The adjustments were necessary to ensure the Financial Statements reflect the Councils' asset register (in the case of the revaluations) and the correct presentation of financial information.

The changes to the Financial Statements are outlined below. There is no impact on the General Fund Reserve.

Comprehensive Income and Expenditure Statement for the year ended 31st March 2019	Note	Adjustment
		£'000
Financing and Investment Income and Expenditure	9	(503)
(Surplus) or Deficit on revaluation of non-current assets	25	506
Balance sheet as at 31st March 2019		
	Note	£'000
Investment Properties	13	(3)
Long-Term Investments	15	4,907
Short-Term Investments	19	(4,907)
Unusable Reserves		
Revaluation Reserve	25a)	506
Capital Adjustment Account	25b)	(503)

As a result of the above adjustments the comparator figures for 2018/19 were restated in the Movement in Reserves Statement, Notes 6, 7, 9, 13, 15, 19, 25 and the Group Financial Statements.

# HOUSING REVENUE ACCOUNT (HRA) Income and Expenditure Statement for the year ended 31 March 2020

The HRA Income and Expenditure Statement shows the economic cost in the year providing housing services in accordance with generally accepted accounting practices, rather than the amount to be funded from rents and government grants. Councils charge rents to cover expenditure in accordance with regulations; this may be different from the accounting costs.

The increase or decrease in the year, on the basis of which rents are raised, is shown in the Movement on the HRA Statement.

2018/19 £'000		2019/20 £'000
2.000	Expenditure	2.000
5,780	Repairs and maintenance	6,337
4,200	Supervision and management	4,553
7,819	Depreciation and impairment of non-current assets	9,002
308	Impairment of debtors	515
604	Other Expenditure	378
18,711	Total Expenditure	20,785
	Income	
(19,078)	Dwelling Rents	(19,598)
(66)	Non-dwelling rents	(72)
(19,144)	Total income	(19,670)
(433)	Net Cost of HRA Services	1,115
211	(Gain)/Loss on sale of HRA non-current assets	614
1,277	Interest payable and similar charges	1,257
(38)	Interest and investment income	(55)
275	Pensions interest cost and expected return on pension assets	350
-	Charge to CIES for Movement in Investment Property on revaluation	48
(578)	Capital grants and contributions receivable	(356)
1,147		1,858
714	Deficit/(Surplus) for the year on HRA Services	2,973

# **HOUSING REVENUE ACCOUNT (HRA)**

**Movement in Housing Revenue Account Statement** 

2018/19		2019/20
£'000		£'000
(2,559)	Balance on the HRA at the end of the previous year	(3,722)
	Deficit/(Surplus) for the year on the HRA Income and	
714	Expenditure Statement	2,973
(2,241)	Adjustments between accounting basis and funding basis under regulations (Note HRA 1)	(3,894)
364	Transfers to/from Reserves	140
(1,163)	(Increase)/Decrease in the year on HRA	(781)
(3,722)	Balance on the HRA at the end of the current year	(4,503)

### HRA 1. Adjustment between Accounting Basis and Funding Basis under Statute

2018/19		2019/20
£'000		£'000
(211)	Gain/(Loss) on sale and disposal of HRA non-current assets	(614)
4,596	Capital expenditure funded by the HRA (CFCR)	6,176
578	Capital Grants contributions that have been applied to capital financing	356
	Transfer to/from the Capital Adjustment Account:	
(7,819)	- Depreciation and Impairment	(9,002)
-	- Movements in the Fair Value of Investment Assets	(48)
1,517	- Repayment of Debt	610
(929)	HRA share of contributions to/from the Pension Reserve	(1,313)
27	Amount by which officer remuneration charged to the HRA Income and Expenditure Statement on an accruals basis is different from remuneration chargeable in the year in accordance with statutory requirements	(59)
(2,241)		(3,894)

### **HRA 2. Housing Stock**

The Council's housing stock at 31 March 2020 was 4,965 (31 March 2019 4,963) in the following categories:

2018/19 Number		2019/20 Number
31	One apartment	30
1,367	Two apartment	1,362
2,206	Three apartment	2,208
1,216	Four apartment	1,221
139	Five apartment	140
4	Six apartment	4
4,963	·	4,965

# CLACKMANNANSHIRE COUNCIL ANNUAL ACCOUNTS 2019/20 HOUSING REVENUE ACCOUNT (HRA)

### **HRA 3. Rent Arrears**

Rent Arrears increased during the year by £0.271m to a total of £2.074m (2018/19 £1.803m). As a percentage of gross rental income, the arrears represent 10.7% (2018/19 9.4%) which is equivalent to £418 (2018/19 £364) per house.

### **HRA 4. Impairment of Debtors**

In 2019/20 an impairment of £1.938m (2018/19 £1.593m) has been provided in the Balance Sheet for irrecoverable rents, an increase of £0.345m on the provision in 2018/19.

### HRA 5. Rent Lost Due To Empty Properties

Rent lost due to empty properties during the year was £0.350m (2018/19 £0.455m) this is included within the other expenditure figures in the Income and Expenditure Statement.

Council Tax Income Account for the year ended 31 March 2020

The Council Tax Income Account shows the gross income raised from Council taxes levied and deductions made under Statute. The resultant net income is transferred to the Comprehensive Income and Expenditure Statement of the Council.

2018/19 £'000		2019/20 £'000
(29,050)	Gross Council Tax levied and contributions in lieu	(30,458)
	Deduct	
3,465	Other discounts and reductions	3,665
805	Write-off of uncollectable debts and allowance for impairment	468
50	Adjustments to previous years Council Tax	19
3,417	Council Tax Reduction Scheme	3,502
(21,313)	Net Council Tax Income transferred to General Fund	(22,804)

### CTI 1. Council Tax Properties and Council Tax Changes

Occupiers of domestic properties are liable to pay Council Tax. This is a tax levied by local authorities on domestic properties within their area.

Dwellings fall within a valuation band which is determined by the Assessor employed by the Central Scotland Valuation Board. In setting its budget the Council determines the Council Tax level each year. Charges for other bands are proportionate to the Band 'D' figure, which for 2019/20 was £1,276.25 (2018/19 £1,217.91). This was a 4.79% increase from the previous year.

Valuation Band	Council Tax Charge			
	£			
Α	850.83			
В	992.64			
С	1,134.44			
D	1,276.25			
E	1,676.85			
F	2,073.90			
G	2,499.32			
Н	3,126.81			

Council Tax Income Account for the year ended 31 March 2020

# CTI.2 Calculation of the Council Tax Charge Base 2019/20 number of dwellings (properties)

	A (Disabled)	A	В	С	D	E	F	G	Н	Total
	Relief)									
Total number of dwellings	-	6,313	7,334	2,117	2,678	3,226	1,997	897	54	24,716
Less exempt dwellings	-	(301)	(232)	(79)	(45)	(57)	(28)	(10)	(6)	(758)
Dwellings subject to disabled reduction	-	(25)	(37)	(22)	(18)	(50)	(19)	(6)	(2)	(179)
Dwellings subject to tax at this band due										
to disabled relief	25	37	22	18	50	19	6	2	_	179
Less adjustments for single discounts	(3)	(893)	(788)	(217)	(206)	(191)	(71)	(33)	(1)	(2,402)
Less adjustments for double discounts	-	(34)	(25)	(16)	(11)	(7)	(5)	(3)	_	(102)
Less adjustments for disregarded adults	_	(2)	(2)	_	_	_	_	_	_	(4)
,	22	5,095	6,2 <del>7</del> 2	1,801	2,448	3,040	1,880	847	45	21,450
Effective number of dwellings after discounts, exemptions and reliefs										
Band D equivalent factor (ratio)	5/9	6/9	7/9	8/9	9/9	(585/360)	(473/360)	(705/360)	(882/360)	
Band D equivalent properties Number of Dwellings Less provision for non-collection @ 2.5%	12	3,397	4,878	1,601	2,448	3,994	3,055	1,659	110	<b>21,154</b> (529)
Council Tax Base 2019/20										20,625

Non Domestic Rates Income Account for the year ended 31 March 2020

The Non-Domestic Rate Account is an agent's statement that reflects the statutory obligation for billing authorities to maintain a separate Non-Domestic Rate Account. The Statement shows the gross income from the rates and deductions made under statute. The net income is paid to the Scottish Government as a contribution to the national non-domestic rate pool.

	2019/20 £'000
Gross rates levied and contributions in lieu Reliefs and other deductions Allowance for impairment of debts and appeals Net Non-Domestic Rate Income	(21,539) 4,538 786 (16,215)
Adjustment to previous years' national non-domestic rates	599
Discretionary Reliefs charged to the General Fund  Total Non-Domestic Rates Income/Income for Contribution to  Non-Domestic Rate Pool	(45) (15,661)
	2019/20 £'000
Contribution to National Non-Domestic Rate Pool	15,661
Distribution from National Non-Domestic Rate Pool	(17,315)
(Gain)/Loss from National Pool  Net NNDR Income per the Comprehensive Income and Expenditure Statement (Note 10)	(1,654) (17,315)
	Reliefs and other deductions Allowance for impairment of debts and appeals Net Non-Domestic Rate Income  Adjustment to previous years' national non-domestic rates  Discretionary Reliefs charged to the General Fund Total Non-Domestic Rates Income/Income for Contribution to Non-Domestic Rate Pool  Contribution to National Non-Domestic Rate Pool  Distribution from National Non-Domestic Rate Pool  (Gain)/Loss from National Pool Net NNDR Income per the Comprehensive Income and

No income was retained by the Council in respect of the Business Rates Incentivisation Scheme, Tax Incremental Financing or similar schemes.

### NDR 1. Net Rateable Value Calculation

The amount paid for NNDR is determined by the rateable value placed on the property by the Assessor multiplied by the rate per pound of £0.490 which is determined each year by the Scottish Government.

### NDR 2. Rate Poundages Levied

	2018/19	2019/20
National Non-Domestic Rate	48.0p	49.0p
Large Property Supplement – properties valued > £51,000	2.6p	2.6p

Non Domestic Rates Income Account for the year ended 31 March 2020

# NDR 3. Analysis of Rateable Values as at 1 April 2019

	Number of Premises	Rateable Value £'000
Type of Subject		
Commercial	900	15,259
Industrial	299	16,818
Miscellaneous	446	10,397
Total	1,645	42,474

# CLACKMANNANSHIRE COUNCIL ANNUAL ACCOUNTS 2019/20 Common Good

### Summary

Common Good Funds are the assets and income of the former burghs of Scotland and stand separate from other accounts and funds of the Council. The Common Good is corporate property and must be applied for the benefit of the community as the Council thinks fit. The assets incorporated within the Common Good Account comprise the Speirs Centre, Alloa Town Hall and West End Park all within the former burgh of Alloa. There are also currently £9k principal funds held within the Common Good Accounts.

# Common Good Comprehensive Income and Expenditure Statement For the year ended 31 March 2020

2018/19		2019/20	2019/20
£'000		£'000	£'000
	Income		
(287)	Charges for use of premises	(264)	
(287)			(264)
	Expenditure		
75	Property Maintenance	28	
52	Utilities	71	
94	Rates	99	
44	Cleaning, land services and refuse collection	46	
22	Insurance	20	
-	Furniture	-	
180	Depreciation, Impairment and Revaluations	(384)	
467			(120)
180	Cost of Services		(384)
(19)	Taxation and Non-Specific Grant Income		Ò
161	(Surplus)/Deficit on Provision of Services		(384)
	Surplus on revaluation of non-current		
-	assets charged to the revaluation reserve		(1,290)
161	Total Comprehensive Income and Expenditure		(1,674)

### Common Good Balance Sheet As at 31 March 2020

2018/19 £'000		2019/20 £'000
	Long-Term Assets	
3,865	Property, Plant and Equipment	5,539
	Current Assets	
9	Short-Term Investments	9
3,874	Net Assets	5,548
(9)	Usable Reserves	(9)
(248)	Revaluation Reserve	(1,701)
(3,617)	Capital Adjustment Account	(3,838)
(3,874)	Total Reserves	(5,548)

### Common Good Movement on Reserves Statement As at 31 March 2020

AS dt ST M	ui Cii ZUZ	.0		
2019/20 Balance at 1 April 2019 Movement in reserves during 2019/20 Total comprehensive income and expenditure Adjustment between accounting basis and	Notes	Usable Reserves £'000 (9)	Unusable reserves £'000 (3,865)	Total reserves £'000 (3,874) (1,674)
funding		384	(384)	_
Increase or (decrease) in 2019/20		-	(1,674)	(1,674)
Balance at 31 March 2020		(9)	(5,539)	(5,548)
2018/19	Notes	Usable Reserves £'000	Unusable reserves £'000	Total reserves £'000
	Notes	Reserves £'000	reserves £'000	reserves £'000
Balance at 1 April 2018  Movement in reserves during 2018/19  Total comprehensive income and expenditure	Notes	Reserves	reserves	reserves
Balance at 1 April 2018  Movement in reserves during 2018/19	Notes	Reserves £'000 (9)	reserves £'000	reserves £'000 (4,035) 161
Balance at 1 April 2018  Movement in reserves during 2018/19  Total comprehensive income and expenditure  Adjustment between accounting basis and		Reserves £'000 (9)	reserves £'000 (4,026)	reserves £'000 (4,035)

**Notes to the Common Good Account** 

# Note 1. Adjustments between Accounting Basis and Funding Basis under Regulations

2019/20	Common Good Balance	Movement in Unusable Reserves
Reversal of Items debited or credited to the Comprehensive Income and expenditure statement	£'000	£'000
Charges for Depreciation and Revaluation of Non-Current assets Capital Grants and Contributions Applied	384	(384)
	384	(384)
2018/19	Common Good Balance	Movement in Unusable Reserves
2018/19	Good	in Unusable
2018/19  Reversal of Items debited or credited to the Comprehensive Income and expenditure statement	Good Balance	in Unusable Reserves
Reversal of Items debited or credited to the Comprehensive Income and expenditure statement Charges for Depreciation and Impairment of Non-Current assets	Good Balance £'000	in Unusable Reserves £'000
Reversal of Items debited or credited to the Comprehensive Income and expenditure statement	Good Balance £'000	in Unusable Reserves £'000

The Council has interests in its subsidiary, associates and joint ventures. It participates in these companies by means of Board membership and the provision of funding and management support. In accordance with the Code of Practice on Local Authority Accounting in the United Kingdom, Group Accounts have been prepared in addition to single entity financial statements.

The following entities have been consolidated into the Group Financial Statements:

### Subsidiary:

Common Good

#### Joint Ventures:

- Clackmannanshire and Stirling Integration Joint Board
- CSBP Clackmannanshire Investments Limited

### **Associates:**

- Central Scotland Valuation Joint Board
- Coalsnaughton NHT 2012 LLP

Information on how the Council participates in these companies is given in Note 7 to the Groups Financial Statements.

# **Group Financial Statements**

# **Group Comprehensive Income & Expenditure Statement**

This statement combines the Comprehensive Income and Expenditure of the Council with the share of its subsidiary, associates and joint ventures income and expenditure to show the group position.

<sup>2018/19</sup> Restate		•	w the group position.		2019/20	
Gross Expenditure	Gross Income	Net Expenditure /(Income)		Gross Expenditure	Gross Income	Net Expenditure /(Income)
£'000	£'000	£'000		£'000	£'000	£'000
72,198	(4,922)	67,276	People	87,503	(6,231)	81,272
30,768	(19,714)	11,054	Partnership & Performance	27,447	(21,055)	6,392
27,952	(8,370)	19,582	Place	33,811	(9,582)	24,229
18,713	(19,144)	(431)	Housing Revenue Account	20,830	(19,715)	1,115
2,220	-	2,220	Corporate Services	1,659	-	1,659
45,471	(28,634)	16,837	Clackmannanshire & Stirling IJB	47,996	(30,676)	17,320
381	-	381	Central Scotland Valuation Joint Board	395	-	395
423 <b>198,170</b>	(287) <b>(81,115)</b>	136 <b>117,055</b>	Common Good Group Cost of Services	(166) <b>219,475</b>	(264) <b>(87,523)</b>	(430) <b>131,952</b>
473	(-, -,	473	·	371	(= ,= = = ,	371
11,108	(779)	10,329	Other Operating Expenditure Financing & Investment Income & Expenditure	9,007	(1,036)	7,971
-	(122,707)	(122,707)	Taxation & Non-Specific Grant Income	-	(128,183)	(128,183)
209,862	(204,557)	5,305	(Surplus) or Deficit on Provision of Services	228,853	-216,742	12,111
	_	207	Share of (surplus) or deficit on provision of services by associates & joint ventures		_	144
	_	5,338	Group (Surplus)/Deficit		_	12,255
		2	(Surplus) or deficit on revaluation of non-current assets including share of subsidiary			(59,918)
		1,947	Impairment (gain)/ loss on non-current asset to the revaluation reserve			34,990
		15,086	Remeasurement of the net defined benefit liability / (asset)			(32,927)
	_	103	Share of other comprehensive (income) & expenditure of associates & joint ventures		_	(97)
		17,138	Other Comprehensive (Income) and Expenditure			(57,952)
	_	22,005	Total Comprehensive (Income) and Expenditure		_ _	(45,697)

# CLACKMANNANSHIRE COUNCIL ANNUAL ACCOUNTS 2019/20 Group Financial Statements Group Movement in Reserves Statement For the Year Ended 31 March 2020

This statement shows the movement in the year on the different reserves held by the Council alongside the reserves of the subsidiary, associates and joint ventures that the Council has an interest in giving a total reserves position for the Group.

		Usable Reserves		Unusab	Total Group		
	Council	Council's share of subsidiary, associates & joint ventures	Group Total	Council	Council's share of subsidiary, associates & joint ventures	Group Total	Reserves
	£'000	£'000	£'000	£'000	£'000	£'000	£'000
2019/20							
Balance at 1 April 2019  Movement in Reserves during 2019/20	(20,014)	(1,135)	(21,149)	(98,265)	(2,806)	(101,071)	(122,220)
Total comprehensive income & expenditure	12,495	(97)	12,398	(56,565)	(1,537)	(58,102)	(45,704)
Adjustments between accounting basis & funding basis under statutory provisions	(14,891)	325	(14,566)	14,891	(325)	14,566	0
Net increase/ decrease before transfers	(2,396)	228	(2,168)	(41,674)	(1,862)	(43,536)	(45,704)
Transfers to/from Earmarked Reserves	0	0	0	0	0	0	0
Increase or (decrease) for the year	(2,396)	228	(2,168)	(41,674)	(1,862)	(43,536)	(45,704)
Balance at 31 March 2020	(22,410)	(907)	(23,317)	(139,939)	(4,668)	(144,607)	(167,924)
2018/19 Restated	£'000	£'000	£'000	£'000	£'000	£'000	£'000
Balance at 1 April 2018	(20,003)	(1,266)	(21,269)	(120,281)	(3,147)	(123,428)	(144,697)
Movement in Reserves during 2018/19							
Total comprehensive income & expenditure	4,970	368	5,338	17,035	103	17,138	22,476
Adjustments between accounting basis & funding basis under statutory provisions	(5,017)	(237)	(5,254)	5,017	237	5,254	0
Net increase/ decrease before transfers	(47)	132	85	22,052	340	22,392	22,476
Transfers to/from Earmarked Reserves	36	0	36	(36)	0	(36)	0
Increase or (decrease) for the year	(11)	132	121	22,016	340	22,356	22,476
Balance at 31 March 2019	(20,014)	(1,135)	(21,149)	(98,265)	(2,806)	(101,071)	(122,220)

# Group Financial Statements Group Balance Sheet as at 31 March 2020

The Group Balance sheet shows the value of the Group combining Clackmannanshire Council's assets and liabilities with its share of the assets and liabilities of those entities in which it has a financial interest.

31 March 2019	irianciai interest.	31 March 2020
Restated		2020
£'000		£'000
361,875	Property, Plant & Equipment	378,548
795	Heritage Assets	805
5,026	Investment Properties	8,330
681	Intangible Assets	514
9,265	Long-Term Investments	1,859
1,054	Investments in Associates and Joint Ventures	837
1	Long-Term Debtors	1
378,697	Non-Current Assets	390,894
505	Investment Properties held for Sale	290
-	Assets held for Sale	-
440	Inventories	451
12,264	Short-Term Debtors	12,951
5,009	Short-Term Investments	9,415
12,048	Cash and Cash Equivalents	16,814
30,266	Current Assets	39,921
(24.057)	Chart Tarm Craditors	(24.604)
(24,957)	Short-Term Creditors Provisions	(21,604)
(835) (2,343)	Short-Term Borrowings	(5) (2,723)
(28,135)	Current Liabilities	(24,332)
(20,135)	Current Liabilities	(24,332)
(21)	Provisions	(44)
(96,812)	Long-Term Borrowing	(101,328)
(160,788)	Other Long-Term Liabilities	(136,377)
(987)	VJB Liabilities	(810)
(258,608)	Long-Term Liabilities	(238,559)
122,220	Net Assets	167,924
(21,149)	Usable Reserves	(23,317)
(101,071)	Unusable Reserves	(144,607)
(122,220)	Total Reserves	(167,924)

The unaudited financial statements were issued on 10 September 2020 and the audited financial statements were authorised for issue on 4 February 2021

Lindsay Sim Chief Finance Officer 4 February 2021

### **Notes to the Group Financial Statements**

### **Note 1 Group Accounting Policies**

In accordance with the Code of Practice on Local Authority Accounting in the United Kingdom, Group Accounts have been prepared in addition to single entity financial statements. The Financial Statements for the Group have been prepared in accordance with the Accounting Policies specified for the Council's Financial Statements and are set out in Note1 of this document.

#### Note 2 Disclosure of Interest in Other Entities

The Council has adopted the recommendations of the Code, which requires local authorities to consider their interests in all types of entity to incorporate into Group Financial Statements. Group accounts have been prepared using the following basis:

- subsidiaries consolidated on a line by line basis; and
- associates and joint ventures using the equity method of accounting.

A full set of Group Financial Statements with the exception of a Cash Flow Statement, has been prepared which incorporates material balances from identified subsidiary, associates and joint ventures. A Group Cash Flow is not provided as it is not materially different to the single entity Cash Flow Statement.

#### Note 3 Restatement

The 2018/19 comparative figures and the opening balances for 2019/20 have been restated for updated financial information and for the adjustments set out in Note 40 – Prior Period Adjustments in the Notes to the Financial Statements.

### **Note 4 Group Entities**

The accounting period end for the entities below, except for Coalsnaughton NHT 2012 LLP, is for the year end 31 March. Financial information up to 31 March was obtained and accounted for in the Group accounts. The dates of these accounts are included below.

The Group Accounts consolidate the results of other entities:

The Common Good Fund has been consolidated in full as a subsidiary (31/3/20).

The Associates which have been incorporated and shares of total requisitions are:

- Central Scotland Valuation Joint Board 15.4% (31/3/20); and
- Coalsnaughton NHT 2012 LLP 25% (31/9/19).

The Joint Ventures which have been incorporated and percentage of total shareholdings are:

- CSBP Clackmannanshire Investments Limited 50% (31/3/20); and
- Clackmannanshire & Stirling Integration Joint Board 25% (31/3/20).

The individual accounts relating to these entities are published separately, and are available from Companies House or the Chief Finance Officer and section 95 Officer, Kilncraigs, Alloa, FK10 1EB.

### **Group Financial Statements**

### **Notes to the Group Financial Statements**

With regard to the Joint Boards, the Council's interest reflects the requisition share paid by the Council. As no consideration was paid for such interests, there is no requirement to account for goodwill.

The Council holds no shares in the bodies governed by these Boards.

The Joint Boards have a wide range of functions to discharge, and members of each Board are elected Councillors and are appointed by the Council in proportions specified in the legislation.

Under accounting standards guidance, the Council can be seen to have significant influence over these statutory bodies, through nominated Council Member involvement in the bodies' governing Boards. The Boards are included within the Group Accounts even when our interest in these bodies is less than the 20% that is normally presumed to represent significant influence.

The Council has accounted for its interest in both Joint Ventures using the equity method of accounting. In each instance, the consideration paid by the Council equalled the fair value of assets and liabilities acquired, and therefore no goodwill arose on acquisition.

#### Note 5 Non-Material Interest in Other Entities

The Council also has an interest in SEEMIS Group LLP, Scotland Excel and Clackmannanshire Regeneration LLP. The financial results of the organisations have not been consolidated into the Councils Group Accounts as they are considered immaterial to the understanding of the accounts.

### Note 6 Financial Impact of Group Consolidation

The effect of inclusion of the Subsidiary (Common Good), Associate, Joint Ventures and entities on the Group Balance Sheet is to increase both the Reserves and Net Assets by £5.575m (2018/19: £3.941m) representing the Council's net asset in the consolidating entities.

### Note 7 Financial Results of Associates and Joint Ventures

The Council has interests in its subsidiary, associates and joint ventures. It participates in these companies by means of Board membership and the provision of funding and management support.

### Subsidiary:

• Common Good – the Common Good is administered and fully controlled by Clackmannanshire Council.

Common Good is treated as a subsidiary within the Council's Group accounts with assets, liabilities, reserves, income and expenditure being consolidated line by line.

Please see previous section of these accounts for income and charges made in the year by the Council for services provided.

### **Group Financial Statements**

### **Notes to the Group Financial Statements**

#### Joint Ventures:

### Clackmannanshire and Stirling Integration Joint Board

The Clackmannanshire and Stirling Integration Joint Board (IJB) is a statutory body established to integrate health and social care services between Clackmannanshire Council, Stirling Council and NHS Forth Valley. The contribution provided by Clackmannanshire Council to the IJB in 2019/20 was £17.3m (2018/19 £16.6m). The IJB Board comprises twelve voting members with three elected members of Clackmannanshire Council (25% voting share).

### CSBP Clackmannanshire Investments Limited

The CSBP Clackmannanshire Investments Limited has two elected members of the Council who sit on the board of directors (50%). The Council received an interim dividend of £0.150m in 2019/20 for the sale of land. The Council made no contribution to the Joint Venture in the 2019/20 or 2018/19 financial years.

#### Associates:

#### Central Scotland Valuation Joint Board

The Central Scotland Valuation Joint Board (VJB) is the statutory body responsible for maintaining the electoral, council tax and non-domestic rate register for Clackmannanshire, Stirling and Falkirk Councils. The contribution made by Clackmannanshire Council to the board for 2019/20 was £0.395m (2018/19: £0.381m). The VJB board comprises fifteen voting members with three elected members of Clackmannanshire Council (20% voting share) the accounts are consolidated based on the payment share of 15.4%.

### Coalsnaughton NHT 2012 LLP

Under the NHT initiative, the Scottish Futures Trust, Hadden Construction and Clackmannanshire Council (25%) entered into a Limited Liability Partnership (LLP) venture to purchase newly-built homes so they can be made available for rent at 'mid market' rates, for a period of up to 10 years. The Council has provided finance to the LLP in the form of a loan. This loan is secured against the individual units and is further backed by means of a Guarantee from the Scottish Government. The loan accrues interest at 4% per annum and £174,301 was charged for the year to 31 March 2020. The total loan funding issued to the Joint Venture as at 31 March 2020 was £4,357,542.

The following table represents the Group's share of key financial information extracted from the accounts of the above entities for 2019/20:

	Central Scotland VJB				Clackman and Stir		Coalsnaughton NHT 2012 LLP		CSBP Clackmannanshire Investments Ltd		Common Good	
	2018/19 £'000	2019/20 £'000	2018/19 £'000	2019/20 £'000	2018/19 £'000	2019/20 £'000	2018/19 £'000	2019/20 £'000	2018/19 £'000	2019/20 £'000		
Gross Income	(415)	(436)	(2,106)	(2,534)	(34)	(33)	(188)	(6)	(287)	(264)		
Gross Expenditure	477	481	49,831	52,513	8	8	213	2	467	(120)		
Financing & Investment Income & Expenditure	-	25	(47,629)	(49,909)	25	25	-	-	(19)	0		
(Surplus)/ Deficit on Provision of Services	87	70	96	70	(1)	0	26	4	161	(384)		
Other Comprehensive Income/ Expenditure	103	(247)	-	-	-	-	-	150	-	(1,290)		
Non-current assets	6	6	-	-	1,530	1,530	-	-	3,865	5,539		
Current assets	114	110	494	424	42	26	253	71	9	9		
Current liabilities	(44)	(52)	-	_	(1,196)	(1,180)	(70)	(34)	-	-		
Pension liabilities	(1.062)	(874)	_	_	_	_	-	_	-	_		